FY 2022-2023

CONSOLIDATED ANNUAL PERFORMANCE & EVALUATION REPORT (CAPER)



HOUSING AND COMMUNITY DEVELOPMENT DIVISION 525 EAST SOUTH STREET ORLANDO, FL 32801



Table of Contents

| EXECUTIVE SUMMARY | 2 |
|--|-----|
| A. Community Development Block Grant (CDBG) Summary | 5 |
| Public Service Activities | 6 |
| CDBG Housing Activities | 6 |
| CDBG Capital Projects | 7 |
| CDBG General Administration and Planning | 7 |
| CDBG Program Income | 7 |
| B. Emergency Solutions Grant (ESG) Summary | 8 |
| C. CDBG-CV and ESG-CV Summary | 10 |
| D. HOME Investment Partnerships Program Summary | 13 |
| E. Other Grants Administered Summary | 14 |
| PUBLIC NOTICE | 18 |
| IDIS SYSTEM REPORTS | 28 |
| SAGE – HMIS REPORTING REPOSITORY | 229 |
| HUD ESG-CV CAPER – 9 th Quarter Reporting (7/1/2023 to 9/30/2023) | |

ORANGE COUNTY CONSOLIDATED ANNUAL PERFORMANCE AND EVALUATION REPORT FISCAL YEAR 2022-2023

EXECUTIVE SUMMARY

The purpose of the 2022-2023 Consolidated Annual Performance and Evaluation Report (CAPER) is to serve as the evaluation tool used to assess Orange County's progress towards meeting the goals and objectives identified in the 2022-2026 Consolidated Plan.

On August 9, 2022, the Orange County Board of County Commissioners (BCC) approved the 2022-2023 Annual Action Plan. The approved Action Plan covered the period from October 1, 2022, through September 30, 2023, for the following grant programs and funding:

| Community Development Block Grant (CDBG) Program | \$7,278,950 |
|--|-------------|
| HOME Investment Partnership Program (HOME) | \$3,145,072 |
| Emergency Solutions Grant (ESG) Program | \$ 638,241 |

In addition to these entitlement grant programs, Orange County was awarded supplemental federal funds to address a national public health emergency. On March 27, 2020, the Coronavirus Aid, Relief, and Economic Security Act (CARES Act) was signed into law making available supplemental Community Development Block Grant (CDBG-CV) and Emergency Solutions Grant (ESG-CV) funds to prevent, prepare for, and respond to the coronavirus pandemic (COVID-19). To expend those additional allocations of dollars on eligible projects and activities, the County processed several amendments to FY 2019-2020 One-Year Action Plan. The substantial amendments to add the dollars were done in June of 2020 and April of 2021, respectively. Additional budget amendments were processed to change the awarded amounts, remove some projects, and add new projects and activities into the 2022-2023 grant year. A summary of the budget changes is listed below:

- June 23, 2020: approval of Substantial Amendment for receipt and administration of supplemental funding received under the CARES Act (CDBG-CV1 and ESG-CV1), and delegation of limited authority to the County Administrator to execute subrecipient agreements.
- February 23, 2021: approval of Amendment to increase the amount of award to one
 of the subrecipients providing COVID-19-related services to meet an increased
 demand for services.
- April 13, 2021: approval of Second Substantial Amendment to include funding from the supplemental CDBG-CV3 Program.

- October 12, 2021: approval of the second Amendment to remove some projects and add new projects and activities that aid in preventing, preparing for, and responding to the COVID-19 pandemic.
- April 5, 2022: approval of the third Amendment to add activities that aid in preventing, preparing for, and responding to the COVID-19 pandemic; changes to and deletions of projects previously approved by the Board.

The following funds were added to FY 2019-2020 Action Plan as a result of those amendments, for a total of \$19,344,469 in supplemental funds:

| Community Development Block Grant (CDBG-CV1) Program | \$ 4,147,196 |
|--|--------------|
| Emergency Solutions Grant (ESG-CV1) Program | \$ 2,024,224 |
| Emergency Solutions Grant (ESG-CV2) Program | \$ 5,016,437 |
| Community Development Block Grant (CDBG-CV3) Program | \$ 8,156,612 |

On April 18, 2022, Department of Housing and Urban Development (HUD) released Notice CPD-22-06 that established a fifty percent draw deadline of June 16, 2022, for ESG-CV dollars (with related penalties) and extended the overall expenditure deadline for ESG-CV funds to September 30, 2023. As a result, the County's ESG-CV allocation was reduced to \$6,284,674.79 (ESG-CV1 and ESG-CV2 allocations combined). An amendment reflecting this reduction was processed in September of 2023. To date, the County has expended most of the ESG-CV funds awarded, not including some administrative expenditures related to the grant closeout and on-going payments for services provided through the end of FY 2022-2023. Orange County has also expended the majority of CDBG-CV funds (over 80%), with one public service activity and several capital projects still underway.

The 2022-2023 CAPER provides a summary of the activities, outcomes and financial expenditures that occurred during the 2022-2023 fiscal year. The CAPER reports on the accomplishments completed during the first year of the 2022-2026 Consolidated Plan. Additionally, the CAPER reports on projects and activities related to prevention, preparation for, and response to the coronavirus pandemic, which were implemented during Fiscal Year 2022-2023 with CDBG-CV and ESG-CV funds authorized by the CARES Act.

The CAPER also serves as the means by which the County informs its citizens, the Department of Housing and Urban Development (HUD), and, through HUD, the United States Congress of progress towards achieving the goals identified in the Action Plan. Orange County's Citizen Participation Plan is the instrument used to encourage public participation in housing and community development activities. This process includes the publication of a public notice to inform citizens about the availability of the CAPER, and the date, time, and location of a public hearing to discuss the report and obtain comments and input.

The public notice for the 2022-2023 CAPER was published in *La Prensa* (Spanish newspaper of general circulation) and in *Orlando Sentinel* (newspaper of general circulation) on November 30, 2023, and December 3, 2023, respectively. Both public notices included an announcement of the public comment and review period beginning Monday, December 4, 2023, through Monday, December 18, 2023. A draft of the CAPER was made available at the Orange County Public Library, at the Orange County Housing and Community Development Division's office, and on the County's website. A public hearing to receive citizen input on the CAPER was conducted on Wednesday, December 13, 2023, at 6:00 p.m. at the Internal Operations Center, Largo Training Room, First Floor, located at 450 E. South Street, Orlando, Florida 32801.

Citizens were encouraged to submit any questions, comments, or concerns in writing during the public comment period via e-mail to: Janna.Souvorova@ocfl.net or by mail to:

Housing and Community Development Division Attn. CAPER Public Comments 525 E. South Street Orlando. FL 32801

The CAPER is comprised of two major components – the Narrative Statements and the Financial Reports generated by the HUD Integrated Disbursement and Information System (IDIS). The Narrative Statements focus on activities and related accomplishments attained during the first year covered under the 2022-2026 Consolidated Plan. The IDIS reports provide the financial data and disbursement information for all Consolidated Plan grants for the fiscal year 2022-2023. Additionally, this CAPER includes the latest ESG-CV report from the SAGE HMIS (Homeless Management Information System) Reporting Repository, where data on persons served with ESG and ESG-CV funds is uploaded by the providers.

The financial data and most of the programmatic data are collected through the IDIS system and reported to HUD in the narratives and tables included in this document. Orange County will submit the final version of the CAPER, including public comments, to HUD, on or before December 30, 2023, after the public comment period has ended.

A. Community Development Block Grant (CDBG) Summary

The Community Development Block Grant (CDBG) Program is designed to address the needs of low to moderate-income residents, prevent or eliminate slums or blight, and address urgent community needs. Orange County received a CDBG allocation of \$7,278,950 for the fiscal year 2022-2023, of which \$1,250,000 was allocated for capital improvement projects, \$3,556,444 to housing projects, \$1,016,716 to public services, with the remainder of the funds allocated to general administration of the grant and fair housing activities. CDBG expenditures in FY 2022-2023 totaled \$11,077,263, including expenditures reprogrammed from previous years' projects.

CDBG projects and activities funded and reported in the 2022-2023 CAPER include multiyear capital improvement and infrastructure projects, public service activities, housing activities, and administration. The number of persons assisted by all CDBG activities represents the total number of persons served by a capital improvement project, or for whom services and facilities were made available or accessible through all CDBG activities. Apart from General Administration, one hundred percent (100%) of the activities implemented and funded from the CDBG program benefited persons who were low- to moderate-income individuals and families.

FY 2022-2023: CDBG Expenditures by Activities

| 1 1 2022-2023. ODBO Experiences by Activities | | | | |
|--|-----------------------------|----------------------|--------------------------|--|
| Type of CDBG Activity | Funded Amount Drawn Amount* | | % of CDBG Grant Drawn | |
| Housing Rehabilitation | \$1,418,700 | \$2,358,610.50 | | |
| Infrastructure Improvements for Housing Construction | \$1,000,000 | \$1,000,000 \$0 | | |
| Rental Housing Rehabilitation | \$710,705 | \$1,079,870.87 | | |
| Housing Rehabilitation Administration | \$427,039 | \$347,692.72 | | |
| Lead Based Paint Hazard Program | 0 | 0 \$5,455.76 | | |
| Housing Subtotal | \$3,556,444 | \$3,791,629.85 | 58.68% | |
| Public Facilities and Improvements | \$1,250,000 | \$484,868.49 | 7.50% | |
| Public Services | \$1,016,716 | 016,716 \$919,525.98 | | |
| General Administration and Planning | \$1,455,790 \$1,265,882.01 | | 19.59% | |
| TOTAL | \$7,278,950 | \$6,461,906.33 | 100% | |

Source: PR-26 CDBG Activity Summary for Program Year 2022 and PR-50 CDBG Expenditure Report, retrieved from IDIS on November 30, 2023.

^{*}Note: Includes expenditures from prior years' projects.

Public Service Activities

Public services funded under CDBG included, but not limited to, shelter for victims of domestic violence and their families, subsidized childcare for working low-income families, mental health and substance abuse services for homeless and low-income persons, identification services, case management for low-income families experiencing a financial crisis, employment training and placement services for individuals with disabilities, and meal delivery service for low income seniors with disabilities.

The total amount disbursed for public services was \$919,525.98 which includes payments made through November of 2023 for the grant year that ended September 30, 2023. The total amount obligated for public services represents close to 14% of the total grant amount. Approximately 2,313 low to moderate-income and homeless individuals were assisted with CDBG public services in FY 2022-2023.

CDBG Housing Activities

Housing activities funded under CDBG included housing rehabilitation services, rental housing rehabilitation, and housing administration. The total funding allocated for CDBG housing activities in FY 2022-2023 was \$3,556,444, and \$3,791,629.85 was drawn to date, to include expenditures from prior years' projects. In addition to CDBG-funded activities, housing rehabilitation staff also oversee homeowners' rehabilitation activities paid for by other funding sources, including those funded under the HOME, State Housing Initiatives Partnership (SHIP), Local Affordable Housing Trust Fund and Tangelo Park CRA programs. In the 2022-2023 fiscal year, 79 homeowners benefitted from minor and major repairs, as well as relocation allowance, conducted as part of the Homeowner Housing Rehabilitation Program administered by County staff. Additionally, although not funded in FY 2022-2023 Action Plan, a total of \$5,455.76 in prior year's funds was spent on the Lead Based Paint Hazard Program, which includes such activities as testing and abatement. More specifically, sixteen (16) homes constructed before 1978 were tested for lead-based paint, and approximately over \$30,000 was spent in lead abatement (6 completed) as part of the housing rehabilitation costs.

There were two rental housing rehabilitation projects approved in FY 2022-2023 Action Plan, but both are still on-going. One housing project funded with prior year's funds was completed. Catholic Charities of Central Florida, Inc. was awarded \$344,480 in FY 2021-2022 funds to cover Phase III of rehabilitation activities on the Monsignor Bishop Manor apartment complex, which provides a total of 143 units of affordable rental housing to low-to moderate-income individuals and families. As part of the projects, windows and sliding doors were replaced on 47 units.

Finally, in FY 2022-2023, Orange County awarded a total of \$578,700 to Habitat for Humanity of Greater Orlando and Osceola County, Inc. for a Roof Replacement Program

to replace deteriorating roofs on homes owned by very low- and low-income households. A total of 32 homes were serviced by the program during the reporting period.

CDBG Capital Projects

One capital improvement project funded with prior year's funds was completed in 2022-2023 program year. The city of Winter Park was awarded \$125,000 in FY 2021-2022 CDBG funds for a Denning Drive Digital Inclusion Project. The project consisted of infrastructure improvements aimed at providing free Wi-Fi in a low-moderate income area, along and around a mixed-use path along Denning Dr., between Webster Ave. and Orange Ave., and Martin Luther King Jr. park. The project was completed under budget.

CDBG General Administration and Planning

Other activities under the CDBG program included general administration in the amount of \$1,455,790 which is subject to the 20% administration cap. A total of \$10,000 in administration funds was designated for fair housing activities. Overall, a total of \$1,265,882.01 in CDBG general administration funds was expanded in FY 2022-2023, to include \$3,360 spent on various fair housing activities.

During FY 2022-2023, Orange County Housing and Community Development Division engaged in several community events to promote and advance fair housing. These activities were undertaken in collaboration with Orange County Division of Tenant services, non-profit organizations, community leaders and residents. The informational materials provided included fair housing discrimination, as well as affordable housing and homelessness programs available to residents of Orange County. In compliance with the County's language access plan all materials were provided in Spanish and English. Furthermore, the County completed a full update to the Analysis of Impediments to Fair Housing Choice document for the 2022-2026 consolidated plan. The update included extensive consultations with community partners, advocacy groups, and internal and external stakeholders.

CDBG Program Income

According to the IDIS PR-26 report, \$168,685.78 in program income was reported for CDBG activities in FY 2022-2023.

B. Emergency Solutions Grant (ESG) Summary

In FY 2022-2023, the Emergency Solutions Grant (ESG) provided \$638,241 in funding for activities that included homeless emergency shelter operations (including shelter for victims of domestic violence and their children), homelessness prevention, rapid rehousing, and stabilization services. The ESG program serves homeless individuals and families or those at risk of becoming homeless with incomes up to 30% of the Area's Median Income (AMI). It should be noted that, under the ESG program, income eligibility is based on the HUD income limits in effect at the time of income verification.

Shelter operation activities funded under the ESG program include essential services for homeless individuals and families. The shelter operation activity was funded in the amount of \$382,900, just under 60% of the total ESG allocation for FY 2022-2023, with services being implemented by the following agencies: Coalition for the Homeless of Central Florida, Inc., Covenant House Florida, Inc., Family Promise of Greater Orlando, Inc., Harbor House of Central Florida, Inc. (shelter for victims of domestic violence and their children), and The Salvation Army. A total of 2,128 homeless individuals, including adults and children, were assisted with shelter and related services over the fiscal year.

In FY 2022-2023 One-Year Action Plan, Family Promise of Greater Orlando, Inc. was also awarded \$80,000 in ESG funds to implement the homelessness prevention program. During the fiscal year, the agency assisted 42 households (135 individuals) with homelessness prevention services, to include short- and medium-term rental assistance and stabilization, financial assistance, as well as housing stability case management.

Catholic Charities of Central Florida, Inc. was awarded \$138,000 to provide rapid rehousing services to qualified individuals and families. The agency collaborates with Homeless Services Network of Central Florida, Inc., the lead CoC agency, on the provision of rapid re-housing services to individuals and families in need. In the 2022-2023 grant year, Catholic Charities experienced a delay in implementation of the program and no individuals have been served to date (subrecipient agreement with the agency was extended to June 30, 2024).

Additionally, a total of \$20,000 was awarded to Homeless Services Network of Central Florida, Inc., the lead agency for the local Continuum of care, for administration and management of the Homeless Management Information System (HMIS), with \$5,000 awarded from FY 2022-2023 funds, and \$15,000 from FY 2021-2022 funds. The remainder of FY 2022-2023 ESG funds, just over 5%, was used for administration of the ESG program, to include invoicing and monitoring of subrecipients for compliance.

The table below outlines ESG expenditures by activities funded.

FY 2022-2023: ESG Program Expenditures by Activity

| Activity Type | Funded Amount | Drawn Amount | % of ESG Grant Drawn |
|-------------------------|---------------|--------------|-------------------------|
| Shelter | \$382,900 | \$333,734.81 | 52.29% |
| Rapid Re-Housing | \$138,000 | \$0 | 0% |
| Homeless Prevention | \$80,000 | \$31,355.60 | 4.91% |
| Data Collection (HMIS) | \$5,000 | \$0 | 0% |
| Administration | \$32,341 | \$32,341.00 | 5.07% |
| Funds Remaining to Draw | - | \$240,809.59 | 37.73% |
| TOTAL | \$638,241 | \$638,241.00 | 100% |

Source: PR91 – ESG Financial Summary, retrieved from IDIS on November 30, 2023.

The County used \$70,000 in general revenue funds for 9 units of bridge housing located on the Coalition for the Homeless of Central Florida, Inc.'s campus. Orange County also provided \$564,168 in funding to Grand Avenue Economic Community Development Corp. for 40 permanent supportive housing units at the Maxwell Terrace complex, \$865,050 in funding to Aspire Health Partners, Inc. for 30 units of transitional housing, and \$2,078,000 in funding to Homeless Services Network of Central Florida, Inc. to annually offer permanent supportive housing for 260 households.

The County remains one of the largest funders of homeless services in the region. Besides funding bridge housing, transitional housing, and permanent supportive housing units, the County allocates \$1.55M in general revenue funds annually for rapid re-housing of homeless families (114 households served annually), and \$872,000 for the Diversion Program implemented by the Coalition for the Homeless of Central Florida, Inc. which serves over 1,000 individuals annually. Additionally, the County contributes \$160,000 annually to cover operational expenses at the Samaritan Resource Center, a daily drop-in center for homeless individuals located in East Orange County.

Finally, the County continues to fund the rapid re-housing program implemented by Coalition for the Homeless of Central Florida, Inc. The agency's contract was recently renewed for another two years, with \$1,000,000 in SHIP dollars allocated. In FY 2022-2023, a total of 85 households received assistance through the program.

C. CDBG-CV and ESG-CV Summary

Since 2020, Orange County has received a total of \$12,303,808 in CDBG-CV (CDBG-CV1 and CDBG-CV3) and \$7,040,661 in ESG-CV (ESG-CV1 and ESG-CV2) funds for COVID-19 related projects and activities. The County processed several amendments to the FY 2019-2020 One-Year Action Plan to incorporate the funds and allocate them to activities aimed at preparing for, preventing, and responding to the COVID-19 pandemic.

Accomplishments for activities implemented with ESG-CV1 and CDBG-CV1 dollars were reported in FY 2020-2021 and FY 2021-2022 CAPER documents. The following projects and activities were approved under the CDBG-CV3 program during the third round of allocations. To date, the County has expended most of the ESG-CV funds awarded, not including some administrative expenditures related to the grant closeout and on-going payments for services provided through the end of FY 2022-2023. Orange County has also expended the majority of CDBG-CV funds (over 80%), with one public service activity and several capital projects still underway.

The majority of CDBG-CV funded public services ended during FY 2021-2022. Only two additional activities were funded – both related to the provision of housing-related legal services and counseling. In FY 2022-2023, Legal Aid Society of Orange County Bar Association, Inc. provided foreclosure mitigation services to 262 individuals. Community Legal Service of Mid-Florida, Inc. continues to offer legal services and legal clinics to individuals affected by the pandemic. The subrecipient agreement with the agency ends on March 31, 2024.

The table below provides a status update on the capital projects funded with CDBG-CV dollars.

CDBG-CV3: Summary of Capital & Housing Projects and Public Services Activities

| Approved Projects and Activities | Project Status |
|---|--------------------------------|
| Grand Avenue Economic Community Development Corp. (Maxwell | |
| Health & Wellness Center – acquisition of a retail/warehouse space to be | Acquisition is complete |
| used to offer comprehensive primary and preventive care services to | Acquisition is complete |
| extremely low-, low- and moderate-income individuals) | |
| Catholic Charities of Central Florida, Inc. (expansion of a food pantry | Project is in the design phase |
| facility to increase the service capacity) | Project is in the design phase |
| Grand Avenue Economic Community Development Corp. (improvements | General contractor has been |
| at the Pathways Drop-In Center facility to accommodate social distancing | selected; construction is yet |
| and maintain the level of service) | to start |
| Primrose Center, Inc. (renovations on the on-campus facility, The Little | Project is on-going; |
| House, to make it into a medical center for individuals with disabilities | anticipated completion – early |
| receiving services at the agency's facilities. | 2024 |
| The Salvation Army – ESG-CV and CDBG-CV funds (improvements and | Project is on-going/ under |
| modernization of an emergency shelter facility for women and children) | construction |

| United Against Poverty, Inc. (improvements to the food storage area to | Project is on-going; |
|--|-------------------------------------|
| better accommodate an increased volume of food assistance) | anticipated completion – early 2024 |
| United Cerebral Palsy of Central Florida, Inc. (installation of a modular on | Project cancelled by the |
| the agency's main campus to accommodate social distancing) | agency due to increases in |
| | construction costs |

Source: Orange County Housing and Community Development Division, November 2023

Under the ESG-CV2 program, the following projects and activities were funded in FY 2019-2020 One-Year Action Plan to prepare for, prevent and respond to the COVID-19 pandemic. The County executed most of the project administration subrecipient agreements for homeless services under ESG-CV2 in 2021, with some agreements that continued/ were extended into the 2022-2023 fiscal year.

- Shelter operations Orange County provided ESG-CV dollars to help address changes in operations and additional expenditures due to COVID-19 at existing homeless shelter facilities. Two agencies continued to provide services funded with ESG-CV dollars in FY 2022-2023: Coalition for the Homeless of Central Florida, Inc. (agreement was extended to December 31, 2023) and Homeless Services Network of Central Florida, Inc. (non-congregate shelter; agreement ended on August 31, 2023)
- **Street outreach** SALT Outreach, Inc. was awarded funds to provide engagement and outreach to unsheltered individuals affected by the COVID-19 pandemic. The agency's agreement ended on June 30, 2023.
- Homelessness prevention services The County funded Coalition for the Homeless of Central Florida, Inc. to provide homelessness prevention services, to include financial assistance and case management, to eligible households who were at risk of becoming homeless due to COVID-19. The agency's agreement was extended to December 31, 2023.
- Rapid re-housing and stabilization services Homeless Services Network of Central Florida, Inc. received ESG-CV dollars to provide rapid re-housing assistance for eligible individuals and families who have recently become homeless as a result of the COVID-19 pandemic. The agency's agreement ended on July 31, 2023.

The table below shows a breakdown of approved activities and the number of individuals/households served in each category through the end of the 2022-2023 program year.

ESG-CV2: Summary of Homeless Activities

| Approved Projects and Activities | Number of Beneficiaries |
|---|--------------------------------|
| Shelter operations – provision of emergency shelter to homeless men, women and children during the COVID-19 pandemic | 546 |
| Street outreach – provision of street outreach and engagement services to unsheltered individuals affected by the pandemic. | 84 |
| Homelessness prevention services – provision of homelessness prevention services to qualified individuals and households whose housing stability has been affected by the COVID-19 pandemic | 17 |
| Rapid re-housing services – provision of rental and financial assistance and eligible homeless individual and households to aid them in being housed during COVID-19 | 109 persons (40 households) |
| Total – homeless services | 756 persons |

Source: Orange County Housing and Community Development Division, November 2023
*Note: Due to changed HUD reporting requirements, emergency shelters funded with federal dollars must report total number of individuals served with all funds (not just Orange County ESG-CV2)

ESG-CV funds are subject to quarterly reporting requirements imposed by HUD, which include programmatic reporting and submittal of financial information related to the timely expenditure of funds. Such reporting is done through the HUD Sage HMIS Reporting Repository. Additional information on the persons served can be found in the HUD ESG-CV CAPER/13th Quarter Reporting and Cumulative Reporting (7/1/2023 to 9/30/2023), which is attached.

D. HOME Investment Partnerships Program Summary

Orange County received \$3,145,072 in HOME funds for the fiscal year 2022-2023. The HOME program requires a 25% match of the total grant amount minus administration, or a minimum of \$786,268. The State SHIP funds are generally used to provide the required match for the HOME program.

To date, activities funded under HOME in FY 2022-2023 totaled \$1,366,988, to include funding from previous years. HOME funds were primarily used for the tenant based rental assistance (TBRA) program. Under the TBRA program, rental subsidies were provided to 193 seniors and/or persons with disabilities, to include one formally homeless individual. No HOME funds were expended in FY 2022-2023 on homeowner rehabilitation and/or rental housing rehabilitation.

The Homeowner Rehabilitation Program, administered by the Orange County Housing and Community Development Division, utilizes CDBG, HOME, State SHIP dollars, local Affordable Housing Trust Fund and Tangelo Park CRA dollars to provide rehabilitation services to low-income homeowners. In FY 2022-2023, the County spent a total of \$4,750,086.98 from various funding sources (including CDBG and SHIP funds) to provide minor and major home repairs to 79 qualified homeowners. No HOME funds were encumbered by the Program.

The HOME program requires that jurisdictions commit a minimum of 15% of their HOME funds to projects conducted in collaboration with Community Housing Development Organizations (CHDOs). Jurisdictions have up to 24 months to commit funds to CHDO projects. The County has previously partnered with Central Florida HANDS, a certified CHDO, to construct an affordable home on a county-owned lot with FY 2017 HOME funds. The construction and project completion deadline were extended to November of 2022. Another extension was requested in 2022 due to unforeseen delays associated with the pandemic; however, the project was never completed. Orange County did not award new funds to CHDO projects in FY 2022-2023 but plans to increase its CHDO activity.

FY 2022-2023: HOME Program Expenditures by Activity

| Activity Type | Disbursed Units Amount Completed | | Units Occupied | |
|---------------------|----------------------------------|-----|----------------|--|
| Rentals | \$0 | 0 | 0 | |
| TBRA Families | \$1,349,132 | 193 | 193 | |
| Existing Homeowners | \$17,856 1 | | 1 | |
| TOTAL | \$1,366,988 | 194 | 194 | |

Source: HOME Summary of Accomplishments for Program Year 2022, retrieved from IDIS on November 30, 2023, and Housing and Community Development Division reporting.

E. Other Grants Administered Summary

Other federal programs administered by the Orange County Housing and Community Development Division include two awards under the Neighborhood Stabilization Program (NSP-1 and NSP-3), the Section 8 Housing Choice Voucher Program, Mainstream Voucher Program, Emergency Rental Assistance Vouchers Program, the Shelter Plus Care (SPC) Program, additional COVID-19 rental assistance funds, and several programs addressing affordable housing needs. Furthermore, Orange County was awarded \$10,554,916 in HOME funds under the American Rescue Plan (HOME-ARP) to address additional needs for homelessness assistance and supportive services that emerged as a result of the COVID-19 pandemic. Combined, these programs aid in addressing housing priorities identified in the Consolidated Plan, as well as housing needs associated with the COVID-19 pandemic.

Neighborhood Stabilization Program (NSP)

The NSP Program was created by the Housing and Economic Recovery Act of 2008 to allow for acquisition, demolition, rehabilitation, and resale activities to stabilize neighborhoods highly impacted by housing foreclosures. The County is currently closing out the NSP Program, and no additional foreclosed properties are being purchased after NSP 1 and 3. The unspent entitlement funds and any program income are to be transferred to the CDBG program prior to the NSP program close-out.

Rental Assistance Programs

Orange County's Section 8 Housing Choice Voucher Program administers rental housing subsidies for low-income households. In FY 2022-2023, rental subsidies were provided to approximately 1,282 households, with an additional 643 out-of-state vouchers serviced during this fiscal year, for a total of 1,925 vouchers serviced. Additionally, 65 veterans received subsidies under the Veterans Administration Supportive Housing (VASH) program. Orange County, through a partnership with a local CoC, also administers the Shelter Plus Care (SPC) program that provides rental subsidies to chronically homeless individuals with disabilities. A total of 64 clients were assisted in FY 2022-2023 under this program.

The County has recently received funds as part of the Mainstream Voucher Program. The mainstream housing vouchers are targeted for non-elderly, head or co-head of households with disabilities who are at risk of homelessness or were previously homeless. All 64 vouchers allocated to the county have been leased to date. Finally, the County also recently received 66 emergency rental assistance vouchers for homeless households. All vouchers have been utilized to date by eligible individuals, including homeless youth ages 18-24, and persons fleeing domestic violence and human trafficking.

HOME-ARP Funds

Orange County was awarded \$10,554,916 in HOME funds under the American Rescue Plan (HOME-ARP) to address additional needs for homelessness assistance and supportive services that emerged as a result of the COVID-19 pandemic. Eligible activities under HOME-ARP include the development and support of affordable housing, tenant-based rental assistance, provision of supportive services, and acquisition and development of non-congregate shelter units. Qualifying populations for HOME-ARP are those defined as: homeless; at-risk of homelessness; fleeing/attempting to flee domestic violence, dating violence, sexual assault, stalking, or human trafficking; and other populations where assistance would either prevent the individual or family's homelessness, or serve those with the greatest risk of housing instability, such as extremely low-income households that are severely rent-burdened. Families that include a veteran family member who meets one of these qualifying population criteria are also eligible to receive HOME-ARP assistance.

The HOME-ARP Allocation Plan was adopted as an amendment to the 2021-2022 Annual Action Plan and approved by HUD in April of 2023. The Allocation Plan budgeted \$1,000,000 for supporting services, \$5,000,000 for Tenant-Based Rental Assistance (TBRA), and \$3,000,000 for development of affordable housing to serve qualifying population groups. Implementation of programs funded with HOME-ARP dollars is in its beginning stages.

Affordable Housing – SHIP and Tax Credit Projects

The CAPER also reports on state and local contributions to affordable housing in Orange County. The most important local revenue source is the SHIP program that is utilized as a HOME Program match and for housing rehabilitation, affordable rental housing development, housing counseling and affordable homeownership activities. In FY 2022-2023, the County committed to providing \$610,000 as a local contribution to one tax credit project, *Cardinal Point* by Birdsong Housing Partners, using the local government area of opportunity (LGAO) process. This project, with an estimated total cost of \$37M, will provide 120 units of affordable housing to low-income seniors.

In FY 2022-2023, the SHIP program provided down payment assistance to a total of 231 households. Of those households served by the program, six (6) were very low-income households, seventy-two (72) were low-income households, and 153 were moderate-income households. The total amount of assistance provided to qualified households to purchase homes in FY 2022-2023 was \$7,635,007.96.

Furthermore, Orange County utilized 2 non-profit credit counseling agencies – Housing and Neighborhood Development Services (HANDS) of Central Florida and Housing and Education Alliance to provide pre-purchase counseling and homebuyer education through the SHIP program to approximately 1,343 individuals.

Another program funded with SHIP funds is the Impact Fee Subsidy Program. This program provides impact fee subsidies on certified affordable housing units – single-family/owner-occupied and rental units – to incentivize construction of affordable housing. There were eleven (11) impact subsidies totaling \$103,395 in SHIP funds provided for construction of owner-occupied single-family homes.

Affordable Housing Projects – General Revenue and Affordable Housing Trust Fund Regarding locally funded affordable housing projects and activities, Orange County Housing and Community Development Division has moved forward on several initiatives related to the Affordable Housing Trust Fund.

Through its Surplus Lot Program, the County conveyed 27 properties to six non-profit agencies that will construct up to 37 new, affordable "starter homes". To date, 8 homes were completed (7 in FY 2022-2023, and 1 in October of 2023); 1 under construction, and 14 properties undergoing the development process. During FY 2022-2023, the County vetted additional surplus properties for their suitability for affordable housing. As a result, the Board of County Commissioners issued a resolution in December of 2022 providing another 20 properties for this affordable housing construction program. Five (5) additional properties were added to the list in October of 2023 as a result of the Live Local Act requirements. The second Request for Applications for this program is expected to go out to nonprofit partners in January of 2024. All income-eligible homebuyers of these homes can also qualify for down payment assistance through Orange County's SHIP program.

To incentivize affordable homeownership opportunities, Orange County provided a total of \$1,500,000 to the Hannibal Square Community Land Trust for the construction of the *Cornerstone on Sixth*, a 24-unit affordable townhome community in Apopka. This funding came from the Housing Trust Fund (\$750,000) and program income from the Hurricane Housing Recovery Program (\$750,000). The project is currently under construction, with an anticipated completion date of late 2024.

Based on a Request for Proposals for Multi-Family Affordable Housing Development (RFP Y21-1046), the Orange County Board of County Commissioners approved the selection of four multifamily projects on September 14, 2021, that combined will produce a total of 633 affordable units. To date, Orange County executed three out of four agreements, with one project already under construction. The County issued another large RFP for \$16M, with funding from HTF and SHIP, on July 5, 2022. The RFP resulted in funding being awarded to two projects, *Catchlight Crossings* and *The Mira*, which, combined, are anticipated to produce another 460 units of affordable housing. The County anticipates releasing its 3rd RFP in January-February of 2024 to award close to \$21M in Trust Fund dollars for production of new affordable housing units.

The next table outlines the four main goals identified in Orange County's 2022-2026 Consolidated Plan, primary funding sources, outcome indicators for each of the objectives, and accomplishments made to date.

Table 1: 2022-2026 Consolidated Plan Goals, Objectives and Activities – Summary of Accomplishments

| Consolidated Plan Goal 1: Transform low to moderate-income communities into resilient communities | | | | | |
|---|--|--------------------------------------|--|-----------------------------|--|
| Consolidated Plan Objective | Action Plan Activities FY 2022-2023 | Sources of Funds* FY 2022-2023 | Performance Indicators | Expected Five Year Total | Actual Number Served FY 2022-2023 |
| 1.1. Provision of capital improvements and infrastructure improvements to enhance community safety and livability and to increase accessibility for persons with disabilities | Rehabilitation and/or construction of public facilities | CDBG | Public facility or infrastructure activity other than LMI housing benefit (persons) | 39,825 | FY 2022 – 2,403 |
| Support for services offered by nonprofit organizations, to include services that help increase housing stability and self-sufficiency | Case management and crisis intervention Services for homeless Services for persons with severe disabilities Self-sufficiency skills training Pre-purchase education and counseling | CDBG SHIP | Public service activities other than LMI housing benefit Public service activities for LMI housing benefit | 7,040 10,000 | FY 2022 – 1,027 (Aspire, Boys & Girls, Embrace, Grand Avenue, HCCH, IDignity, IMPOWER, JUMP, Jewish Family) FY 2022 – 1,343 (Pre-purchase education – 2 agencies) |
| 1.3. Provision of job training and placement | Job training and placement Construction jobs | CDBG | Jobs created/retained | 2,500 | FY 2022 – 123 (CDBG/Primrose, CIL, First Step and Embrace Families) FY 2022 – 0 |
| Meeting special needs of vulnerable populations such as children, the elderly, and persons with disabilities | Increased access for persons with disabilities Services for persons with severe disabilities Childcare assistance Special needs housing added | CDBG | Public service activities other than LMI housing benefit Public facility rehabilitated/ constructed | 200 40 | FY 2022 –1,286 (CIL, 4Cs, Harbor House, Life Concepts, Lighthouse, Primrose, seniors First) FY 2022 – 0 |

^{*} Sources of funds may include non-federal resources, such as Orange County's Citizens Review Panel (CRP) funding and other programs from Orange County's general revenue sources, other state and local sources.

Table 1: 2022-2026 Consolidated Plan Goals, Objectives and Activities – Summary of Accomplishments (cont.)

Consolidated Plan Goal 2: Expand and preserve housing affordability, safety, and stability for low to moderate-income households and vulnerable nonulations

| Consolidated Plan Objective | Action Plan Activities FY 2022-2023 | Sources of Funds* FY 2022-2023 | Performance Indicators | Expected Five Year Total | Actual Number Served FY 2022-2023 |
|---|--|--------------------------------------|---|-----------------------------|---|
| 2.1. Rehabilitation of rental and homeownership housing to | Multi-unit rental housing rehabilitation | CDBG General Revenue | Rental units rehabilitated | 745 | FY 2022 – 47 (Monsignor Bishop) FY 2022 – 111 |
| benefit extremely low, low, and moderate-income households | Homeowners' single-family rehabilitation | HOME SHIP | Homeowner housing rehabilitated | 700 | (Homeowner Rehab and Habitat for Humanity) |
| | Homeowners' single-family construction | | Homeowner housing added | 200 | FY 2022 – 18 (Housing Trust Fund/Surplus Lot |
| 2.2. Creation of new affordable housing units for rent and homeownership | Multi-unit rental housing construction | General Revenue SHIP | Rental units added Direct financial | 2,500 | Program and impact fee subsidies) FY 2022 – 0 |
| | Financial incentives for first time home buyers (down payment and closing costs) | HOME | assistance to homebuyers (individuals) | 750 | FY 2022 – 0 FY 2022 – 231 (DPA) |
| 2.3. Provision of tenant-based rental assistance and other rental subsidies | Rental assistance subsidies | HOME | Tenant Based Rental Assistance | 1,000 | FY 2022 – 193 (HOME TBRA) |
| 2.4. Using CHDO funds to support development of new housing and rehabilitation of existing affordable housing units | Multi-unit rental housing rehabilitation/construction Homeowners single-family rehabilitation/construction | All | Rental units rehabilitated/added Homeowner housing rehabilitated/added | 0 | FY 2022 – 0 FY 2022 – 0 |

Sources of funds may include non-federal resources, such as Orange County's Citizens Review Panel (CRP) funding and other programs from Orange County's general revenue sources, other state and local sources.

Table 1: 2022-2026 Consolidated Plan Goals, Objectives, and Activities – Summary of Accomplishments (cont.)

Consolidated Plan Goal 3: Work in collaboration with local government agencies, nonprofit organizations, and industry partners to eradicate and prevent homelessness

| prevent homelessness | | | | | |
|---|--|--------------------------------------|---|-----------------------------|--|
| Consolidated Plan Objective | Action Plan Activities FY 2022-2023 | Sources of Funds* FY 2022-2023 | Performance Indicators | Expected Five Year Total | Actual Number Served FY 2022-2023 |
| 3.1. Provision of housing and services for residents experiencing homelessness and | Rental assistance subsidies for homeless households | HOME HOME-ARP HUD-VASH | Public service activities for LMI housing benefit | 1,000 | FY 2022 – 129 (HUD-VASH & S+C) FY 2022 – 110 |
| those at risk of becoming homeless | Housing for homeless households | Shelter Plus Care | Rental units added | 0 | (Mainstream and Emergency Vouchers) |
| 3.2. Support for homelessness prevention, case management, | Homelessness prevention services | ESG | Homelessness prevention (households) | 125 | FY 2022 – 42 (ESG/Family Promise) |
| wraparound services, and rapid re-housing | Rapid re-housing and stabilization services | SHIP | Rapid Re- housing (households) | 50 | FY 2022 – 199 (SHIP and General Revenue/Coalition for the Homeless) |
| 3.3. Availability of emergency shelter facilities for homeless | Support for operations and essential services of homeless facilities | ESG General Revenue | Homeless persons overnight shelter | 5,760 | FY 2022 – 2,128 (ESG shelters) |
| individuals and families | Shelter beds | HOME-ARP | Shelter beds added | 0 | FY 2022 – 0 |
| 3.3. Provision of Homeless Management Information System (HMIS) support | Homeless Management Information System (HMIS) | ESG | HMIS Training (agencies assisted) | 25 | FY 2022 – 6 (ESG-funded agencies) |
| 3.5. Street outreach for unsheltered individuals and families | Street outreach | ESG | Homeless persons served | 200 | FY 2022 – 0 |

^{*} Sources of funds may include non-federal resources, such as Orange County's Citizens Review Panel (CRP) funding and other programs from Orange County's general revenue sources, other state and local sources.

Table 1: 2022-2026 Consolidated Plan Goals, Objectives, and Activities – Summary of Accomplishments (cont.)

| Consolidated Plan Goal 4: Program administration | | | | | | |
|---|--|--------------------------------------|--|-----------------------------|---|--|
| Consolidated Plan Objective | Action Plan Activities FY 2022-2023 | Sources of Funds* FY 2022-2023 | Performance Indicators | Expected Five Year Total | Actual Number Served FY 2022-2023 | |
| 4.1. Provision of services to County residents and housing providers to advance fair housing | Fair housing education Training of subrecipients Technical assistance Conciliation, referral and follow-up | CDBG | Fair housing training and technical assistance (persons) | 500 | FY 2022 – 100 | |

PUBLIC NOTICE

NOTICE OF PUBLIC HEARING AND PUBLIC COMMENT PERIOD TO ALL INTERESTED ORGANIZATIONS, AGENCIES AND PERSONS

ORANGE COUNTY HOUSING AND COMMUNITY DEVELOPMENT DIVISION CONSOLIDATED ANNUAL PERFORMANCE AND EVALUATION REPORT For Fiscal Year 2022-2023

Funding Opportunity Number: B22UC120003; M22UC120213; E22UC120003; B20UW120003; E20UW120003

The Orange County Housing and Community Development Division will submit the 2022-2023 Consolidated Annual Performance and Evaluation Report (CAPER) to the United States Department of Housing and Urban Development (HUD) on or about December 30, 2023. The CAPER is an annual report of the projects and activities implemented with Community Development Block Grant (CDBG), HOME Investment Partnerships Program (HOME), Emergency Solutions Grant (ESG) and other federally funded programs administered by Orange County's Housing and Community Development Division during Fiscal Year that started on October 1, 2022, and ended on September 30, 2023. Additionally, the 2022-2023 CAPER reports on projects and activities related to prevention, preparation for, and response to the coronavirus pandemic, which were implemented during Fiscal Year 2022-2023 with CDBG-CV and ESG-CV funds authorized by the Coronavirus Aid, Relief, and Economic Security Act (CARES Act).

The draft CAPER will be available for review by the public from Monday December 4, 2023, through Monday, December 18, 2023, at the following link:

http://www.ocfl.net/NeighborsHousing/CommunityDevelopment.aspx. The draft document will also be available for review at the following locations: Orlando Public Library main branch, Community Relations Department, Third Floor, located at 101 East Central Boulevard, Orlando, Florida 32801; and at the Orange County Housing and Community Development Division's office located at 525 East South Street, Orlando, FL 32801.

A public hearing to receive citizen input on the CAPER will be conducted on Wednesday, December 13, 2023, at 6:00 p.m. at the Internal Operations Center, Largo Training Room, First Floor, located at 450 E. South Street, Orlando, Florida 32801. Comments about the CAPER may be submitted in writing during the public comment period via email to the attention of Janna Souvorova at Janna.Souvorova@ocfl.net, or by mail to:

Housing and Community Development Division Attn: CAPER Public Comments 525 E. South Street, Orlando, Florida 32801

For more information or questions concerning the CAPER, please contact the Orange County Housing and Community Development Division at (407) 836-0963, or via e-mail to Janna.Souvorova@ocfl.net.

Section 286.0105, Florida Statutes states that if a person decides to appeal any decision made by a board, agency, or commission with respect to any matter considered at a meeting or hearing, he or she will need a record of the proceedings, and that, for such purpose, he may need to ensure that a verbatim record of the proceedings is made, which record includes the testimony and evidence upon which the appeal is to be based.

In accordance with the Americans with Disabilities Act (ADA), if any person with a disability as defined by the ADA needs special accommodation to participate in this proceeding, then not later than two business days prior to the proceeding, he or she should contact the Housing and Community Development Division at (407) 836-5150.

Para mayor información en español, por favor llame al (407) 836-3111. Pou plis enfòmasyon an Kreyòl, souple rele (407) 836-3111.



PUBLIC NOTICE NOTICE OF PUBLIC HEARING AND PUBLIC COMMENT PERIOD TO ALL INTERESTED ORGANIZATIONS, AGENCIES AND PERSONS

ORANGE COUNTY HOUSING AND COMMUNITY
DEVELOPMENT DIVISION CONSOLIDATED ANNUAL
PERFORMANCE AND EVALUATION REPORT
For Fiscal Year 2022-2023

Funding Opportunity Number: B22UC120003; M22UC120213; E22UC120003; B20UW120003; E20UW120003

The Orange County Housing and Community Development Division will submit the 2022-2023 Consolidated Annual Performance and Evaluation Report (CAPER) to the United States Department of Housing and Urban Development (HUD) on or about December 30, 2023. The CAPER is an annual report of the projects and activities implemented with Community Development Block Grant (CDBC), HOME Investment Partnerships Program (HOME), Emergency Solutions Grant (ESG) and other federally funded programs administered by Orange County's Housing and Community Development Division during Fiscal Year that started on October 1, 2022, and ended on September 30, 2023. Additionally, the 2022-2023 CAPER reports on projects and activities related to prevention, preparation for and response to the coronavirus pandemic, which were implemented during Fiscal Year 2022-2023 with CDBG-CV and ESG-CV funds authorized by the Coronavirus Aid, Relief, and Economic Security Act (CAPES Act).

The draft CAPER will be available for review by the public from Monday December 4, 2023, through Monday, December 18, 2023, at the following link: http://www.ocfl.net/NeighborsHousing/CommunityDevelopment.aspx. The draft document will also be available for review at the following locations: Orlando Public Library main branch, Community Relations Department, Third Floor, located at 101 East Central Boulevard, Orlando, Florida 32801; and at the Orange County Housing and Community Development Division's office located at 525 East South Street, Orlando, FL 32801.

A public hearing to receive citizen input on the CAPER will be conducted on Wednesday, December 13, 2023, at 6:00 p.m. at the Internal Operations Center, Largo Training Room, First Floor, located at 450 E. South Street, Orlando, Florida 32801. Comments about the CAPER may be submitted in writing during the public comment period via email to the attention of Janna Souvorova at Janna. Souvorova @octl.net. or by mail to:

Housing and Community Development Division Attn: CAPER Public Comments 525 E. South Street, Orlando, Florida 32801

For more information or questions concerning the CAPER, please contact the Orange County Housing and Community Development Division at (407) 836-0963, or via e-mail to Janna. Souvorova@ocfl.net.

Section 286.0105, Florida Statutes states that if a person decides to appeal any decision made by a board, agency, or commission with respect to any matter considered at a meeting or hearing, he or she will need a record of the proceedings, and that, for such purpose, he may need to ensure that a verbatim record of the proceedings is made, which record includes the testimony and evidence upon which the appeal is to be based.

In accordance with the Americans with Disabilities Act (ADA), if any person with a disability as defined by the ADA needs special accommodation to participate in this proceeding, then not later than two business days prior to the proceeding, he or she should contact the Housing and Community Development Division at (407) 836-8150.

Para mayor información en español, por favor llame al (407) 836-3111. Pou plis enformasyon an Kravól, souple rele (407) 836-3111.

AVISO PÚBLICO

AVISO DE AUDIENCIA PÚBLICA Y PERÍODO DE COMENTARIOS PÚBLICOS A TODAS LAS ORGANIZACIONES INTERESADAS, AGENCIAS Y PERSONAS

DIVISIÓN DE VIVIENDA Y DESARROLLO COMUNITARIO DEL CONDADO DE ORANGE

INFORME ANUAL CONSOLIDADO DE DESEMPEÑO Y EVALUACIÓN Para el año fiscal 2022-2023

Número de Oportunidad de Financiamiento: B22UC120003; M22UC120213; E22UC120003; B20UW120003; E20UW120003

La División de Vivienda y Desarrollo Comunitario del Condado de Orange presentará el Informe Anual Consolidado de Evaluación y Desempeño (CAPER por sus siglas en inglés) 2022-2023 al Departamento de Vivienda y Desarrollo Urbano (HUD) de los Estados Unidos aproximadamente el 30 de diciembre de 2023. El CAPER es un informe anual de los proyectos y actividades implementados con el Fondo de Subvención para el Desarrollo Comunitario (CDBG), Fondo de Subvención para Inversión y Colaboraciones de Vivienda (HOME), y el Fondo de Subvención para Soluciones de Emergencia (ESG) y otros programas subsidiados por el gobierno federal administrados por la División de Vivienda y Desarrollo Comunitario del Condado de Orange durante el año fiscal que comenzó el 1ero de octubre de 2022 y finalizó el 30 de septiembre de 2023. En adición, el CAPER 2022-2023 informará sobre proyectos y actividades relacionados con la prevención, preparación y respuesta a la pandemia de Coronavirus, implementados durante el año fiscal 2022-2023 con fondos CDBG-CV y ESG-CV, autorizados por la Ley de Ayuda y Seguridad Económica Coronavirus (Ley CARES).

El borrador de CAPER estará disponible para revisión pública desde el lunes 8 de diciembre de 2023 hasta el lunes 14 de diciembre de 2023, a través del enlace: http://www.ocfl.net/NeighborsHousing/CommunityDevelopment.aspx. El borrador también estará disponible en la Biblioteca Pública de Orlando, Departamento de Relaciones Comunitarias, tercer piso, en el 101 East Central Boulevard, Orlando, Florida, 32801, y en la Oficina de la División de Vivienda y Desarrollo Comunitario del Condado Orange, ubicada en el 525 East South Street, Orlando, Florida, 32801.

El miércoles 13 de diciembre de 2023 a las 6:00 p.m. se llevará a cabo una audiencia pública para recibir los comentarios de los ciudadanos sobre el CAPER en el Centro de Operaciones Internas, Largo Room, primer piso, en el 450 E. South Street, Orlando, Florida 32801. Los comentarios pueden enviarse por escrito durante el período de comentarios públicos por correo electrónico a la atención de Janna Souvorova a: Janna.Souvorova@ocfl.net, o por correo a:

Housing and Community Development Division Attn: CAPER Public Comments 525 E. South Street, Orlando, Florida 32801 Para obtener más información o para hacer preguntas sobre el CAPER, comuníquese con la División de Vivienda y Desarrollo Comunitario del Condado de Orange al (407) 836-0963, o por correo electrónico a Janna. Souvorova@ocfl.net.

La sección 286.0105, de los Estatutos de la Florida declara que si una persona decide apelar cualquier decisión hecha por la junta, agencia o comisión con respecto a cualquier tema considerado en una reunión o audiencia, esa persona necesitará un registro de los procedimientos, y a tal fin, debe asegurar que se realice el acta literal de los procesos y que dicha acta incluya el testimonio y la prueba en la que se basa la apelación. Conforme a la Ley para Americanos con Discapacidad (ADA por sus siglas en inglés), si una persona con una discapacidad, según lo define ADA, necesita arreglos especiales para participar en este proceso, no más tarde de dos días hábiles antes del proceso, esta persona debe ponerse en contacto con la División de Vivienda y Desarrollo Comunitario al número 407-836-5150. Para más información en español, por favor llame al (407) 836-3111.



AVISO PÚBLICO

AVISO DE AUDIENCIA PÚBLICA Y PERÍODO DE COMENTARIOS PÚBLICOS A TODAS LAS ORGANIZACIONES INTERESADAS, AGENCIAS Y PERSONAS

DIVISIÓN DE VIVIENDA Y DESARROLLO COMUNITARIO DEL CONDADO DE ORANGE INFORME ANUAL CONSOLIDADO DE DESEMPEÑO Y EVALUACIÓN

Para el año fiscal 2022-2023 Número de Oportunidad de Financiamiento: B22UC120003; M22UC120213; E22UC120003; B20UW120003; E20UW120003

La División de Vivienda y Desarrollo Comunitario del Condado de Orange presentará el Informe Anual Consolidado de Evaluación y Desempeño (CAPER por sus siglas en inglés) 2022-2023 al Departamento de Vivienda y Desarrollo Urbano (HUD) de los Estados Unidos aproximadamente el 30 de diciembre de 2023. El CAPER es un informe anual de los proyectos y actividades implementados con el Fondo de Subvención para el Desarrollo Comunitario (CDBG), Fondo de Subvención para Inversión y Colaboraciones de Vivienda (HOME), y el Fondo de Subvención para Soluciones de Emergencia (ESG) y otros programas subsidiados por el gobierno federal administrados por la División de Vivienda y Desarrollo Comunitario del Condado de Orange durante el año fiscal que comenzó el 1ero de octubre de 2022 y finalizó el 30 de septiembre de 2023. En adición, el CAPER 2022-2023 informará sobre proyectos y actividades relacionados con la prevención, preparación y respuesta a la pandemia de Coronavirus, implementados durante el año fiscal 2022-2023 con fondos CDBG-CV y ESG-CV, autorizados por la Ley de Ayuda y Seguridad Económica Coronavirus (Ley

El borrador de CAPER estará disponible para revisión pública desde el lunes 8 de diciembre de 2023 hasta el lunes 14 de diciembre de 2023, a través del enlace: http://www.ocfl.net/NeighborsHousing/
CommunityDevelopment.aspx. El borrador también estará disponible en la Biblioteca Pública de Orlando, Departamento de Relaciones Comunitarias, tercer piso, en el 101 East Central Boulevard, Orlando, Florida, 32801, y en la Oficina de la División de Vivienda y Desarrollo Comunitario del Condado Orange, ubicada en el 525 East South Street, Orlando, Florida, 32801.

El miércoles 13 de diciembre de 2023 a las 6:00 p.m. se llevará a cabo una audiencia pública para recibir los comentarios de los ciudadanos sobre el CAPER en el Centro de Operaciones Internas, Largo Room, primer piso, en el 450 E. South Street, Orlando, Florida 32801. Los comentarios pueden enviarse por escrito durante el período de comentarios públicos por correo electrónico a la atención de Janna Souvorova a: Janna.Souvorova@ocfl. net, o por correo a:

Housing and Community Development Division Attn: CAPER Public Comments 525 E. South Street, Orlando, Florida 32801

Para obtener más información o para hacer preguntas sobre el CAPER, comuníquese con la División de Vivienda y Desarrollo Comunitario del Condado de Orange al (407) 836-0963, o por correo electrónico a Janna.Souvorova@ocfl.net.

La sección 286.0105, de los Estatutos de la Florida declara que si una persona decide apelar cualquier decisión hecha por la junta, agencia o comisión con respecto a cualquier tema considerado en una reunión o audiencia, esa persona necesitará un registro de los procedimientos, y a tal fin, debe asegurar que se realice el acta literal de los procesos y que dicha acta incluya el testimonio y la prueba en la que se basa la apelación. Conforme a la Ley para Americanos con Discapacidad (ADA por sus siglas en inglés), si una persona con una discapacidad, según lo define ADA, necesita arreglos especiales para participar en este proceso, no más tarde de dos días hábiles antes del proceso, esta persona debe ponerse en contacto con la División de Vivienda y Desarrollo Comunitario al número 407-836-5150.

Para más información en español, por favor llame al (407) 836-3111.



IDIS SYSTEM REPORTS

- PR23 CDBG Summary of Accomplishments Program Year 2022
- PR23 HOME Summary of Accomplishments Program Year 2022
- PR25 Status of CHDO Funds by Fiscal Year
- PR26 CDBG Financial Summary Report Program Year 2022
- PR26 CDBG-CV Financial Summary Report Program Year 2022
- PR50 CDBG Expenditure Report
- PR50 CDBG-CV Expenditure Report
- PR91 ESG Financial Summary Orange County, FL
- PR91 ESG-CV Financial Summary Orange County, FL



Program Year: 2022

DATE: 11-30-23 TIME: PAGE:

10:47

ORANGE COUNTY

Count of CDBG Activities with Disbursements by Activity Group & Matrix Code

| Activity Group | Activity Category | Open Count | Open Activities Disbursed | Completed Count | Completed Activities Disbursed | Program Year Count | Total Activities Disbursed |
|------------------------------------|--|------------|------------------------------|--------------------|--------------------------------------|-----------------------|-------------------------------|
| Housing | Rehab; Single-Unit Residential (14A) | 21 | \$2,189,171.50 | 13 | \$169,439.00 | 34 | \$2,358,610.50 |
| | Rehab; Multi-Unit Residential (14B) | 3 | \$1,079,870.87 | 1 | \$0.00 | 4 | \$1,079,870.87 |
| | Rehabilitation Administration (14H) | 2 | \$347,692.72 | 1 | \$0.00 | 3 | \$347,692.72 |
| | Lead-Based/Lead Hazard Test/Abate (14I) | 1 | \$5,455.76 | 1 | \$0.00 | 2 | \$5,455.76 |
| | Total Housing | 27 | \$3,622,190.85 | 16 | \$169,439.00 | 43 | \$3,791,629.85 |
| Public Facilities and Improvements | Homeless Facilities (not operating costs) (03C) | 2 | \$93,750.47 | 0 | \$0.00 | 2 | \$93,750.47 |
| | Neighborhood Facilities (03E) | 6 | \$391,118.02 | 3 | \$0.00 | 9 | \$391,118.02 |
| | Flood Drainage Improvements (03I) | 0 | \$0.00 | 1 | \$0.00 | 1 | \$0.00 |
| | Street Improvements (03K) | 1 | \$0.00 | 0 | \$0.00 | 1 | \$0.00 |
| | Sidewalks (03L) | 1 | \$0.00 | 0 | \$0.00 | 1 | \$0.00 |
| | Total Public Facilities and Improvements | 10 | \$484,868.49 | 4 | \$0.00 | 14 | \$484,868.49 |
| Public Services | Operating Costs of Homeless/AIDS Patients Programs (03T) | 0 | \$0.00 | 3 | \$31,130.71 | 3 | \$31,130.71 |
| | Senior Services (05A) | 1 | \$88,955.43 | 1 | \$7,256.86 | 2 | \$96,212.29 |
| | Services for Persons with Disabilities (05B) | 4 | \$112,340.24 | 5 | \$27,346.83 | 9 | \$139,687.07 |
| | Legal Services (05C) | 1 | \$34,636.55 | 1 | \$6,667.36 | 2 | \$41,303.91 |
| | Youth Services (05D) | 1 | \$26,001.09 | 1 | \$8,242.74 | 2 | \$34,243.83 |
| | Substance Abuse Services (05F) | 1 | \$59,997.57 | 1 | \$826.88 | 2 | \$60,824.45 |
| | Services for victims of domestic violence, dating violence, sexual assault or stalking (05G) | 1 | \$31,244.52 | 1 | \$3,807.67 | 2 | \$35,052.19 |
| | Employment Training (05H) | 2 | \$52,194.57 | 3 | \$30,489.60 | 5 | \$82,684.17 |
| | Child Care Services (05L) | 2 | \$157,430.73 | 2 | \$50,879.04 | 4 | \$208,309.77 |
| | Health Services (05M) | 1 | \$53,190.34 | 2 | \$6,510.87 | 3 | \$59,701.21 |
| | Mental Health Services (050) | 2 | \$43,706.27 | 0 | \$0.00 | 2 | \$43,706.27 |
| | Subsistence Payment (05Q) | 1 | \$45,349.61 | 1 | \$2,210.95 | 2 | \$47,560.56 |
| | Housing Information and Referral Services (05X) | 1 | \$32,612.60 | 2 | \$6,496.95 | 3 | \$39,109.55 |



Program Year: 2022

DATE: 11-30-23 TIME: 10:47 PAGE:

| OR/ | ١N | GE | CO | UI | V٦ | ГΥ |
|-----|----|----|----|----|----|----|
| | | | | | | |

| Activity Group | Activity Category | Open Count | Open Activities Disbursed | Completed Count | Completed Activities Disbursed | Program Year Count | Total Activities Disbursed |
|----------------------------|--|------------|------------------------------|--------------------|--------------------------------------|-----------------------|-------------------------------|
| Public Services | Other Public Services Not Listed in 05A-05Y, 03T (05Z) | 0 | \$0.00 | 2 | \$0.00 | 2 | \$0.00 |
| | Total Public Services | 18 | \$737,659.52 | 25 | \$181,866.46 | 43 | \$919,525.98 |
| General Administration and | General Program Administration (21A) | 2 | \$1,262,522.01 | 1 | \$0.00 | 3 | \$1,262,522.01 |
| Planning | Fair Housing Activities (subject to 20% Admin Cap) (21D) | 1 | \$3,360.00 | 1 | \$0.00 | 2 | \$3,360.00 |
| | Total General Administration and Planning | 3 | \$1,265,882.01 | 2 | \$0.00 | 5 | \$1,265,882.01 |
| Grand Total | | 58 | \$6,110,600.87 | 47 | \$351,305.46 | 105 | \$6,461,906.33 |



DATE: 11-30-23 TIME: 10:47 PAGE: 3

Program Year: 2022

ORANGE COUNTY

CDBG Sum of Actual Accomplishments by Activity Group and Accomplishment Type

| Activity Group | Matrix Code | Accomplishment Type | Open Count Com | pleted Count | Program Year Totals |
|-----------------------|--|---------------------|----------------|--------------|------------------------|
| Housing | Rehab; Single-Unit Residential (14A) | Housing Units | <u> </u> | 13 | 69 |
| J | Rehab; Multi-Unit Residential (14B) | Housing Units | 441 | 36 | 477 |
| | Rehabilitation Administration (14H) | Housing Units | 2 | 1 | 3 |
| | Lead-Based/Lead Hazard Test/Abate (14I) | Housing Units | 10 | 1 | 11 |
| | Total Housing | | 509 | 51 | 560 |
| Public Facilities and | Homeless Facilities (not operating costs) (03C) | Public Facilities | 0 | 0 | 0 |
| Improvements | Neighborhood Facilities (03E) | Public Facilities | 4,850 | 16,011 | 20,861 |
| | Street Improvements (03K) | Housing Units | 0 | 0 | 0 |
| | Sidewalks (03L) | Persons | 0 | 0 | 0 |
| | Total Public Facilities and Improvements | | 4,850 | 16,011 | 20,861 |
| Public Services | Operating Costs of Homeless/AIDS Patients Programs (03T) | Persons | 0 | 110 | 110 |
| | Senior Services (05A) | Persons | 80 | 58 | 138 |
| | Services for Persons with Disabilities (05B) | Persons | 149 | 241 | 390 |
| | Legal Services (05C) | Persons | 100 | 127 | 227 |
| | Youth Services (05D) | Persons | 69 | 39 | 108 |
| | Substance Abuse Services (05F) | Persons | 5 | 5 | 10 |
| | Services for victims of domestic violence, dating violence, sexual assault or stalking (05G) | Persons | 1 | 316 | 317 |
| | Employment Training (05H) | Persons | 88 | 134 | 222 |
| | Child Care Services (05L) | Persons | 775 | 685 | 1,460 |
| | Health Services (05M) | Persons | 1,445 | 377 | 1,822 |
| | Mental Health Services (050) | Persons | 4,556 | 0 | 4,556 |
| | Subsistence Payment (05Q) | Persons | 30 | 33 | 63 |
| | Housing Information and Referral Services (05X) | Persons | 141 | 280 | 421 |
| | Other Public Services Not Listed in 05A-05Y, 03T (05Z) | Persons | 0 | 46 | 46 |
| | Total Public Services | | 7,439 | 2,451 | 9,890 |
| Grand Total | | | 12,798 | 18,513 | 31,311 |



DATE: 11-30-23 TIME: 10:47 PAGE: 4

Program Year: 2022

ORANGE COUNTY

CDBG Beneficiaries by Racial / Ethnic Category

| Housing-Non Housing | Race | Total Persons | Total Hispanic Persons | Total Households | Total Hispanic Households |
|------------------------|---|------------------|---------------------------|------------------|------------------------------|
| Housing | White | 0 | 0 | 213 | 178 |
| | Black/African American | 0 | 0 | 315 | 9 |
| | Asian | 0 | 0 | 1 | 0 |
| | Native Hawaiian/Other Pacific Islander | 0 | 0 | 2 | 0 |
| | American Indian/Alaskan Native & White | 0 | 0 | 5 | 0 |
| | Black/African American & White | 0 | 0 | 5 | 0 |
| | Amer. Indian/Alaskan Native & Black/African Amer. | 0 | 0 | 2 | 0 |
| | Other multi-racial | 0 | 0 | 15 | 0 |
| | Total Housing | 0 | 0 | 558 | 187 |
| Non Housing | White | 1,781 | 764 | 0 | 0 |
| | Black/African American | 2,360 | 109 | 0 | 0 |
| | Asian | 22 | 1 | 0 | 0 |
| | American Indian/Alaskan Native | 6 | 1 | 0 | 0 |
| | Native Hawaiian/Other Pacific Islander | 6 | 0 | 0 | 0 |
| | American Indian/Alaskan Native & White | 5 | 0 | 0 | 0 |
| | Asian & White | 2 | 2 | 0 | 0 |
| | Black/African American & White | 125 | 101 | 0 | 0 |
| | Amer. Indian/Alaskan Native & Black/African Amer. | 2 | 0 | 0 | 0 |
| | Other multi-racial | 337 | 142 | 0 | 0 |
| | Total Non Housing | 4,646 | 1,120 | 0 | 0 |
| Grand Total | White | 1,781 | 764 | 213 | 178 |
| | Black/African American | 2,360 | 109 | 315 | 9 |
| | Asian | 22 | 1 | 1 | 0 |
| | American Indian/Alaskan Native | 6 | 1 | 0 | 0 |
| | Native Hawaiian/Other Pacific Islander | 6 | 0 | 2 | 0 |
| | American Indian/Alaskan Native & White | 5 | 0 | 5 | 0 |
| | Asian & White | 2 | 2 | 0 | 0 |
| | Black/African American & White | 125 | 101 | 5 | 0 |
| | Amer. Indian/Alaskan Native & Black/African Amer. | 2 | 0 | 2 | 0 |
| | Other multi-racial | 337 | 142 | 15 | 0 |
| | Total Grand Total | 4,646 | 1,120 | 558 | 187 |



DATE: 11-30-23 TIME: 10:47 PAGE:

5

Program Year: 2022

ORANGE COUNTY

(Click here to view activities) **CDBG Beneficiaries by Income Category**

| | Income Levels | Owner Occupied | Renter Occupied | Persons |
|-------------|-----------------------|----------------|-----------------|---------|
| Housing | Extremely Low (<=30%) | 39 | 234 | 0 |
| | Low (>30% and <=50%) | 41 | 206 | 0 |
| | Mod (>50% and <=80%) | 0 | 0 | 0 |
| | Total Low-Mod | 80 | 440 | 0 |
| | Non Low-Mod (>80%) | 0 | 0 | 0 |
| | Total Beneficiaries | 80 | 440 | 0 |
| Non Housing | Extremely Low (<=30%) | 0 | 0 | 1,190 |
| | Low (>30% and <=50%) | 0 | 0 | 693 |
| | Mod (>50% and <=80%) | 0 | 0 | 312 |
| | Total Low-Mod | 0 | 0 | 2,195 |
| | Non Low-Mod (>80%) | 0 | 0 | 0 |
| | Total Beneficiaries | 0 | 0 | 2,195 |



DATE: 11-30-23 TIME: 12:28 PAGE: 1

Program Year: 2022

Start Date 01-Oct-2022 - End Date 30-Sep-2023

ORANGE COUNTY

Home Disbursements and Unit Completions

| Activity Type | Disbursed Amount | Units Completed | Units Occupied |
|----------------------------------|------------------|-----------------|----------------|
| TBRA Families | | | |
| | \$1,349,132.00 | 193 | 193 |
| | | | |
| Existing Homeowners | | | |
| | \$17,856.00 | 1 | 1 |
| | | | |
| | | | |
| | | | |
| | | | |
| Total, Rentals and TBRA | | | |
| | \$1,349,132.00 | 193 | 193 |
| | | | |
| Total, Homebuyers and Homeowners | | | |
| | \$17,856.00 | 1 | 1 |
| | | | |
| Grand Total | | | |
| | \$1,366,988.00 | 194 | 194 |



DATE: 11-30-23 TIME:

12:28 PAGE:

Program Year: 2022

Start Date 01-Oct-2022 - End Date 30-Sep-2023

ORANGE COUNTY

Home Unit Completions by Percent of Area Median Income

| Activity Type ———— | | | | | | Units Completed |
|----------------------------------|----------|-----------|-----------|-----------|----------------|-----------------|
| Activity Type | 0% - 30% | 31% - 50% | 51% - 60% | 61% - 80% | Total 0% - 60% | Total 0% - 80% |
| TBRA Families | 81 | 101 | 8 | 3 | 190 | 193 |
| Existing Homeowners | 1 | 0 | 0 | 0 | 1 | 1 |
| Total, Rentals and TBRA | 81 | 101 | 8 | 3 | 190 | 193 |
| Total, Homebuyers and Homeowners | 1 | 0 | 0 | 0 | 1 | 1 |
| Grand Total | 82 | 101 | 8 | 3 | 191 | 194 |

Home Unit Reported As Vacant

| Activity Type | Reported as Vacant |
|-------------------------------------|--------------------|
| TBRA Families | 0 |
| Existing Homeowners | 0 |
| Total, Rentals and TBRA | 0 |
| Total, Homebuyers and Homeowners | 0 |
| Grand Total | 0 |



U.S. Department of Housing and Urban Development Office of Community Planning and Development Integrated Disbursement and Information System HOME Summary of Accomplishments

DATE: 11-30-23 TIME: 12:28 PAGE: 3

Program Year: 2022

Start Date 01-Oct-2022 - End Date 30-Sep-2023

ORANGE COUNTY

Home Unit Completions by Racial / Ethnic Category

| | | TBRA Families | Homeowners | |
|------------------------|--------------------|--------------------------|--------------------|--------------------------|
| | | Units | | Units |
| | Units Completed | Completed - Hispanics | Units Completed | Completed - Hispanics |
| White | 108 | 74 | 0 | 0 |
| Black/African American | 84 | 2 | 1 | 0 |
| Asian | 1 | 0 | 0 | 0 |
| Total | 193 | 76 | 1 | 0 |

| Total, Homebuyers | s and |
|-------------------|-------|
|-------------------|-------|

| | | | i Ulai, NUI | illebuyers allu | | | |
|------------------------|--------------------|-----------------------------------|--------------------|-----------------------------------|--------------------|-----------------------------------|--|
| | Total, Ren | tals and TBRA | | Homeowners | | Grand Total | |
| | Units Completed | Units Completed - Hispanics | Units Completed | Units Completed - Hispanics | Units Completed | Units Completed - Hispanics | |
| White | 108 | 74 | 0 | 0 | 108 | 74 | |
| Black/African American | 84 | 2 | 1 | 0_ | 85 | 2 | |
| Asian | 1 | 0 | 0 | 0 | 1 | 0 | |
| Total | 193 | 76 | 1 | 0 | 194 | 76 | |



DATE: 11-30-23 TIME: 10:52 PAGE: 1

{Prompted Grantee} = 39950:ORANGE COUNTY

Funds Not Subgranted To CHDOS

| | | | | Balance to |
|----------------|------------------|----|--------------|--------------|
| Fiscal Year | PJ Name | | Fund Type | Subgrant |
| 2023 | ORANGE COUNTY | CR | CHDO RESERVE | \$480,561.60 |
| Total For 2023 | Funds (CR+CC+CL) | | | \$480,561.60 |
| Total For 2023 | Funds (CO) | | | \$0.00 |
| | | | | |
| Funds Not Sub | granted To CHDOS | | | |
| | | | | Balance to |
| | | | | |

| Fiscal Year | PJ Name | | Fund Type | Subgrant |
|----------------|------------------|----|--------------|--------------|
| 2022 | ORANGE COUNTY | CR | CHDO RESERVE | \$471,760.80 |
| Total For 2022 | Funds (CR+CC+CL) | | | \$471,760.80 |
| Total For 2022 | Funds (CO) | | | \$0.00 |

Funds Not Subgranted To CHDOS

| | | | | Balance to |
|------------------|------------------|----|--------------|--------------|
| Fiscal Year | PJ Name | | Fund Type | Subgrant |
| 2021 | ORANGE COUNTY | CR | CHDO RESERVE | \$436,837.35 |
| Total For 2021 I | Funds (CR+CC+CL) | | | \$436,837.35 |
| Total For 2021 I | Funds (CO) | | | \$0.00 |

Funds Not Subgranted To CHDOS

| | | | | Balance to |
|------------------|------------------|----|-------------------------|--------------|
| Fiscal Year | PJ Name | | Fund Type | Subgrant |
| 2020 | ORANGE COUNTY | CO | CHDO OPERATING EXPENSES | \$139,609.60 |
| | Funds (CR+CC+CL) | | | \$0.00 |
| Total For 2020 F | Funds (CO) | | | \$139,609.60 |



DATE: 11-30-23 TIME: 10:52 PAGE: 2

{Prompted Grantee} = 39950:ORANGE COUNTY

Funds Not Subgranted To CHDOS

Total For 2015 Funds (CO)

| runas not Sub | granted To CHDOS | | | | | | | | |
|------------------|--------------------------|-------------------------------------|---------------|--------------|--------------|-------------|-----------|--------------|-----------|
| | | | | Balance to | | | | | |
| Fiscal Year | PJ Name | Fund Type | | Subgrant | | | | | |
| 2019 | ORANGE COUNTY | CO CHDO OPERA | TING EXPENSES | \$128,250.35 | | | | | |
| Total For 2019 I | Funds (CR+CC+CL) | | | \$0.00 | | | | | |
| Total For 2019 I | Funds (CO) | | | \$128,250.35 | | | | | |
| Funds Not Sub | granted To CHDOS | | | | | | | | |
| | | | | Balance to | | | | | |
| Fiscal Year | PJ Name | Fund Type | | Subgrant | | | | | |
| 2017 | ORANGE COUNTY | CR CHDO RESER | VE | \$7,135.30 | | | | | |
| Total For 2017 I | Funds (CR+CC+CL) | | | \$7,135.30 | | | | | |
| Total For 2017 I | Funds (CO) | | | \$0.00 | | | | | |
| Funds Subgran | nted To CHDOS | | | | | Balance | | | |
| | | | | Amount | Amount | to | % | Amount | % |
| Fiscal Year | PJ Name | CHDO Name | Fund Type | Subgranted | Committed | Commit | Committed | Disbursed | Disbursed |
| 2016 | ORANGE COUNTY | CENTRAL FLORIDA H.A.N.D.S. | CR | \$54,585.40 | \$0.00 | \$54,585.40 | 0.0% | \$0.00 | |
| | | ORLANDO NEIGHBORHOOD IMPROVEMENT | CR | \$231,399.80 | \$231,399.80 | \$0.00 | 100.0% | \$231,399.80 | 100.0% |
| | Fund Type Total for 2016 | | CR | \$285,985.20 | \$231,399.80 | \$54,585.40 | 80.9% | \$231,399.80 | 100.0% |
| Total For 2016 I | Funds (CR+CC+CL) | | | \$285,985.20 | | | | | |
| Total For 2016 I | Funds (CO) | | | \$0.00 | | | | | |
| Funds Subgran | nted To CHDOS | | | | | Balance | | | |
| | | | | Amount | Amount | to | % | Amount | % |
| Fiscal Year | PJ Name | CHDO Name | Fund Type | Subgranted | Committed | Commit | Committed | Disbursed | Disbursed |
| 2015 | ORANGE COUNTY | ORLANDO NEIGHBORHOOD IMPROVEMENT | CR | \$268,600.20 | \$268,600.20 | \$0.00 | 100.0% | \$268,600.20 | 100.0% |
| | Fund Type Total for 2015 | | CR | \$268,600.20 | \$268,600.20 | \$0.00 | 100.0% | \$268,600.20 | 100.0% |
| Total For 2015 I | Funds (CR+CC+CL) | | | \$268,600.20 | | | | | |

\$0.00



DATE: TIME:

PAGE:

11-30-23 10:52 3

| Funds Subgra | nted To CHDOS | | | | | Balance | | | |
|----------------|--------------------------|-------------------------------------|-----------|----------------|----------------|---------|-----------|----------------|-----------|
| | | | | Amount | Amount | to | % | Amount | % |
| Fiscal Year | PJ Name | CHDO Name | Fund Type | Subgranted | Committed | Commit | Committed | Disbursed | Disbursed |
| 2010 | ORANGE COUNTY | CENTRAL FLORIDA H.A.N.D.S. | CR | \$619,985.41 | \$619,985.41 | \$0.00 | 100.0% | \$619,985.41 | 100.0% |
| | Fund Type Total for 2010 | | CR | \$619,985.41 | \$619,985.41 | \$0.00 | 100.0% | \$619,985.41 | 100.0% |
| Total For 2010 | Funds (CR+CC+CL) | | | \$619,985.41 | | | | | |
| Total For 2010 | Funds (CO) | | | \$0.00 | | | | | |
| Funds Subgra | nted To CHDOS | | | | | Balance | | | |
| | | | | Amount | Amount | to | % | Amount | % |
| Fiscal Year | PJ Name | CHDO Name | Fund Type | Subgranted | Committed | Commit | Committed | Disbursed | Disbursed |
| 2009 | ORANGE COUNTY | CENTRAL FLORIDA H.A.N.D.S. | CR | \$620,000.00 | \$620,000.00 | \$0.00 | 100.0% | \$620,000.00 | 100.0% |
| | Fund Type Total for 2009 | | CR | \$620,000.00 | \$620,000.00 | \$0.00 | 100.0% | \$620,000.00 | 100.0% |
| Total For 2009 | Funds (CR+CC+CL) | | | \$620,000.00 | | | | | |
| Total For 2009 | Funds (CO) | | | \$0.00 | | | | | |
| Funds Subgra | nted To CHDOS | | | | | Balance | | | |
| | | | | Amount | Amount | to | % | Amount | % |
| Fiscal Year | PJ Name | CHDO Name | Fund Type | Subgranted | Committed | Commit | Committed | Disbursed | Disbursed |
| 2007 | ORANGE COUNTY | ORLANDO NEIGHBORHOOD IMPROVEMENT | CR | \$1,000,000.00 | \$1,000,000.00 | \$0.00 | 100.0% | \$1,000,000.00 | 100.0% |
| | Fund Type Total for 2007 | | CR | \$1,000,000.00 | \$1,000,000.00 | \$0.00 | 100.0% | \$1,000,000.00 | 100.0% |
| Total For 2007 | Funds (CR+CC+CL) | | | \$1,000,000.00 | | | | | |
| Total For 2007 | Funds (CO) | | | \$0.00 | | | | | |
| Funds Subgra | nted To CHDOS | | | | | Balance | | | |
| | | | | Amount | Amount | to | % | Amount | % |
| Fiscal Year | PJ Name | CHDO Name | Fund Type | Subgranted | Committed | Commit | Committed | Disbursed | Disbursed |
| 2004 | ORANGE COUNTY | ORLANDO NEIGHBORHOOD IMPROVEMENT | CR | \$600,000.00 | \$600,000.00 | \$0.00 | 100.0% | \$600,000.00 | 100.0% |
| | Fund Type Total for 2004 | | CR | \$600,000.00 | \$600,000.00 | \$0.00 | 100.0% | \$600,000.00 | 100.0% |
| Total For 2004 | Funds (CR+CC+CL) | | | \$600,000.00 | | | | | |
| Total For 2004 | Funds (CO) | | | \$0.00 | | | | | |



DATE: TIME: 11-30-23 10:52

PAGE:

| Funds Subgra | nted To CHDOS | | (Frompted Grantee) | 33330.010 1102 00 | | Balance | | | |
|----------------|--------------------------|-------------------------------------|--------------------|-------------------|----------------|---------|-----------|----------------|-----------|
| | | | | Amount | Amount | to | % | Amount | % |
| Fiscal Year | PJ Name | CHDO Name | Fund Type | Subgranted | Committed | Commit | Committed | Disbursed | Disbursed |
| 2002 | ORANGE COUNTY | ORLANDO NEIGHBORHOOD IMPROVEMENT | CR | \$1,299,210.00 | \$1,299,210.00 | \$0.00 | 100.0% | \$1,299,210.00 | 100.0% |
| | Fund Type Total for 2002 | | CR | \$1,299,210.00 | \$1,299,210.00 | \$0.00 | 100.0% | \$1,299,210.00 | 100.0% |
| Total For 2002 | Funds (CR+CC+CL) | | | \$1,299,210.00 | | | | | |
| Total For 2002 | Funds (CO) | | | \$0.00 | | | | | |
| Funds Subgra | nted To CHDOS | | | | | Balance | | | |
| | | | | Amount | Amount | to | % | Amount | % |
| Fiscal Year | PJ Name | CHDO Name | Fund Type | Subgranted | Committed | Commit | Committed | Disbursed | Disbursed |
| 2001 | ORANGE COUNTY | CENTRAL FLORIDA H.A.N.D.S. | CR | \$1,200,790.00 | \$1,200,790.00 | \$0.00 | 100.0% | \$1,200,790.00 | 100.0% |
| | Fund Type Total for 2001 | | CR | \$1,200,790.00 | \$1,200,790.00 | \$0.00 | 100.0% | \$1,200,790.00 | 100.0% |
| Total For 2001 | Funds (CR+CC+CL) | | | \$1,200,790.00 | | | | | |
| Total For 2001 | Funds (CO) | | | \$0.00 | | | | | |
| Funds Subgra | nted To CHDOS | | | | | Balance | | | |
| | | | | Amount | Amount | to | % | Amount | % |
| Fiscal Year | PJ Name | CHDO Name | Fund Type | Subgranted | Committed | Commit | Committed | Disbursed | Disbursed |
| 2000 | ORANGE COUNTY | ORLANDO NEIGHBORHOOD IMPROVEMENT | CR | \$1,000,000.00 | \$1,000,000.00 | \$0.00 | 100.0% | \$1,000,000.00 | 100.0% |
| | Fund Type Total for 2000 | | CR | \$1,000,000.00 | \$1,000,000.00 | \$0.00 | 100.0% | \$1,000,000.00 | 100.0% |
| Total For 2000 | Funds (CR+CC+CL) | | | \$1,000,000.00 | | | | | |
| Total For 2000 | Funds (CO) | | | \$0.00 | | | | | |
| Funds Subgra | nted To CHDOS | | | | | Balance | | | |
| | | | | Amount | Amount | to | % | Amount | % |
| Fiscal Year | PJ Name | CHDO Name | Fund Type | Subgranted | Committed | Commit | Committed | Disbursed | Disbursed |
| 1999 | ORANGE COUNTY | GRAND AVENUE ECONOMIC COMMUNITY | CR | \$800,000.00 | \$800,000.00 | \$0.00 | 100.0% | \$800,000.00 | 100.0% |
| | | HOMES IN PARTNERSHIP | CR | \$692,000.00 | \$692,000.00 | \$0.00 | 100.0% | \$692,000.00 | 100.0% |
| | Fund Type Total for 1999 | | CR | \$1,492,000.00 | \$1,492,000.00 | \$0.00 | 100.0% | \$1,492,000.00 | 100.0% |
| Total For 1999 | Funds (CR+CC+CL) | | | \$1,492,000.00 | | | | | |
| Total Far 4000 | Funds (CO) | | | \$0.00 | | | | | |



DATE: TIME:

PAGE:

11-30-23 10:52 5

| Funds Subgra | nted To CHDOS | | | | | Balance | | | |
|----------------|--------------------------|----------------------------------|-----------|--------------|--------------|---------|-----------|--------------|-----------|
| | | | | Amount | Amount | to | % | Amount | % |
| Fiscal Year | PJ Name | CHDO Name | Fund Type | Subgranted | Committed | Commit | Committed | Disbursed | Disbursed |
| 1998 | ORANGE COUNTY | ORLANDO NEIGHBORHOOD IMPROVEMENT | CR | \$500,000.00 | \$500,000.00 | \$0.00 | 100.0% | \$500,000.00 | 100.0% |
| | Fund Type Total for 1998 | | CR | \$500,000.00 | \$500,000.00 | \$0.00 | 100.0% | \$500,000.00 | 100.0% |
| Total For 1998 | Funds (CR+CC+CL) | | | \$500,000.00 | | | | | |
| Total For 1998 | | | | \$0.00 | | | | | |
| Funds Subgra | nted To CHDOS | | | | | Balance | | | |
| | | | | Amount | Amount | to | % | Amount | % |
| Fiscal Year | PJ Name | CHDO Name | Fund Type | Subgranted | Committed | Commit | Committed | Disbursed | Disbursed |
| 1997 | ORANGE COUNTY | ORLANDO NEIGHBORHOOD IMPROVEMENT | CR | \$888,250.00 | \$888,250.00 | \$0.00 | 100.0% | \$888,250.00 | 100.0% |
| | Fund Type Total for 1997 | | CR | \$888,250.00 | \$888,250.00 | \$0.00 | 100.0% | \$888,250.00 | 100.0% |
| Total For 1997 | Funds (CR+CC+CL) | | | \$888,250.00 | | | | | |
| Total For 1997 | Funds (CO) | | | \$0.00 | | | | | |
| Funds Subgra | nted To CHDOS | | | | | Balance | | | |
| | | | | Amount | Amount | to | % | Amount | % |
| Fiscal Year | PJ Name | CHDO Name | Fund Type | Subgranted | Committed | Commit | Committed | Disbursed | Disbursed |
| 1996 | ORANGE COUNTY | GRAND AVENUE ECONOMIC COMMUNITY | CR | \$260,000.00 | \$260,000.00 | \$0.00 | 100.0% | \$260,000.00 | 100.0% |
| | Fund Type Total for 1996 | | CR | \$260,000.00 | \$260,000.00 | \$0.00 | 100.0% | \$260,000.00 | 100.0% |
| Total For 1996 | Funds (CR+CC+CL) | | | \$260,000.00 | | | | | |
| Total For 1996 | Funds (CO) | | | \$0.00 | | | | | |
| Funds Subgra | nted To CHDOS | | | | | Balance | | | |
| | | | | Amount | Amount | to | % | Amount | % |
| Fiscal Year | PJ Name | CHDO Name | Fund Type | Subgranted | Committed | Commit | Committed | Disbursed | Disbursed |
| 1995 | ORANGE COUNTY | ORLANDO NEIGHBORHOOD IMPROVEMENT | CR | \$601,609.00 | \$601,609.00 | \$0.00 | 100.0% | \$601,609.00 | 100.0% |
| | Fund Type Total for 1995 | | CR | \$601,609.00 | \$601,609.00 | \$0.00 | 100.0% | \$601,609.00 | 100.0% |
| Total For 1995 | Funds (CR+CC+CL) | | | \$601,609.00 | | | | | |
| Total For 1995 | Funds (CO) | | | \$0.00 | | | | | |
| | | | | | | | | | |



DATE: 11-30-23 TIME: 10:52

TIME: 10:52 PAGE: 6

| Funds Subgra | anted To CHDOS | | (Frompted Grantee) | , 333301010111102 | | Balance | | | |
|--------------------|-----------------------------------|-------------------------------------|--------------------|-------------------|--------------|---------|-----------|--------------|-----------|
| | | | | Amount | Amount | to | % | Amount | % |
| Fiscal Year | PJ Name | CHDO Name | Fund Type | Subgranted | Committed | Commit | Committed | Disbursed | Disbursed |
| 1994 | ORANGE COUNTY | ORLANDO NEIGHBORHOOD IMPROVEMENT | CR | \$209,850.00 | \$209,850.00 | \$0.00 | 100.0% | \$209,850.00 | 100.0% |
| | Fund Type Total for 1994 | | CR | \$209,850.00 | \$209,850.00 | \$0.00 | 100.0% | \$209,850.00 | 100.0% |
| Total For 1994 | 4 Funds (CR+CC+CL) | | | \$209,850.00 | | | | | |
| Total For 1994 | 4 Funds (CO) | | | \$0.00 | | | | | |
| Funds Subgra | anted To CHDOS | | | | | Balance | | | |
| | | | | Amount | Amount | to | % | Amount | % |
| Fiscal Year | PJ Name | CHDO Name | Fund Type | Subgranted | Committed | Commit | Committed | Disbursed | Disbursed |
| 1993 | ORANGE COUNTY | CENTRAL FLORIDA H.A.N.D.S. | CR | \$455,775.84 | \$455,775.84 | \$0.00 | 100.0% | \$455,775.84 | 100.0% |
| | Fund Type Total for 1993 | | CR | \$455,775.84 | \$455,775.84 | \$0.00 | 100.0% | \$455,775.84 | 100.0% |
| Total For 1993 | 3 Funds (CR+CC+CL) | | | \$455,775.84 | | | | | |
| Total For 1993 | 3 Funds (CO) | | | \$0.00 | | | | | |
| Funds Subgra | anted To CHDOS | | | | | Balance | | | |
| | | | | Amount | Amount | to | % | Amount | % |
| Fiscal Year | PJ Name | CHDO Name | Fund Type | Subgranted | Committed | Commit | Committed | Disbursed | Disbursed |
| 1992 | ORANGE COUNTY | CENTRAL FLORIDA H.A.N.D.S. | CR | \$604,250.00 | \$604,250.00 | \$0.00 | 100.0% | \$604,250.00 | 100.0% |
| | Fund Type Total for 1992 | | CR | \$604,250.00 | \$604,250.00 | \$0.00 | 100.0% | \$604,250.00 | 100.0% |
| Total For 1992 | 2 Funds (CR+CC+CL) | | | \$604,250.00 | | | | | |
| Total For 1992 | 2 Funds (CO) | | | \$0.00 | | | | | |
| Total For All Y | /ears (Subgranted to CHDOS) | | | \$11,906,305.65 | | | | _ | |
| Total For All Y | rears (Not Subgranted to CHDOS) | | | \$1,664,155.00 | | | | | |
| Grand Total | | | | \$13,570,460.65 | | | | | |
| | | | | | | | | | |



44 ADJUSTMENT TO COMPUTE TOTAL SUBJECT TO PA CAP

46 PERCENT FUNDS OBLIGATED FOR PA ACTIVITIES (LINE 41/LINE 45)

45 TOTAL SUBJECT TO PA CAP (SUM, LINES 42-44)

Office of Community Planning and Development U.S. Department of Housing and Urban Development Integrated Disbursement and Information System PR26 - CDBG Financial Summary Report

DATE: 11-30-23 TIME: PAGE:

0.00

17.00%

7,447,635.78

10:54

Program Year 2022 ORANGE COUNTY , FL

| | DART I. CUMMARY OF CREG RECOURCES | |
|--|---|--------------|
| 22 STITLEMENT GRANT | PART I: SUMMARY OF CDBG RESOURCES | 0.00 |
| 0. 3 SETURIA SERAN RENUWAL 0. 0 SECTUREA DE GARBANTEED LOAN FINDS 10 SECTUREA TY PEAR PROCRAM INCOME (FOR SITYPE) 10. 0.00 10 SE CURRENT YEAR PROCRAM INCOME (FOR SITYPE) 10. 0.00 10 FAURDS RETURNED TO THE LOCAL OBER ACCOUNT 10 AUDISTMENT TO COMPUTE TOTAL AVAILABLE 10. 0.00 16 FAURDS RETURNED TO THE LOCAL OBER ACCOUNT 10 AUDISTMENT TO COMPUTE TOTAL AVAILABLE 10 AUDISTMENT TO COMPUTE TOTAL AVAILABLE 11 SUMMARY OF COBE EXPENDITURES 11 SUMMARY OF COBE EXPENDITURES 12 DISSUBSEMENTS OFTER THAS ECTION 108 REPAYMENTS AND PLANNING/ADMINISTRATION 11 AUDISTMENT TO COMPUTE TOTAL AMOUNTS SUBJECT TO LOW/MOD BENEFIT 12 DISSUBSEMENTS OFTER THAS ECTION 108 REPAYMENTS AND PLANNING/ADMINISTRATION 11 AUDISTMENT TO COMPUTE TOTAL AMOUNTS SUBJECT TO LOW/MOD BENEFIT 12 DISSUBSEMENTS OFTER THAS INSECTION 108 REPAYMENTS AND PLANNING/ADMINISTRATION 11 AUDISTMENT TO COMPUTE TOTAL AMOUNTS SUBJECT TO LOW/MOD BENEFIT 12 DISSUBSEMENT OF DISSIPPORT SECTION 108 REPAYMENTS 13 DISSUBSEMENT OF DISSIPPORT SECTION 108 REPAYMENTS 14 DISSUBSEMENT TO COMPUTE TOTAL DEPENDITURES 15 TOTAL EXPENDITURES (SMI, LUISE 11-14) 16 UNDESTREAM EXCELLED TO LOW/MOD LOBERETIT (LUISE 11-14) 17 EXPENDED FOR LOW/MOD MILITES 11-14) 18 DISSIPPORT SECTION 108 REPAYMENTS 19 DISSUBSEMENT OF LOW/MOD HOUSING IN SPECIAL AREAS 10 UNDESTREAM TO COMPUTE TOTAL DEPENDITURES SUBJECT TO LOW/MOD EXPENDED FOR LOW/MOD MILITED THAS EXPONENTIAL SUBJECT TO LOW/MOD CEDED TO COMPUTE TOTAL SUBJECT TO LOW/MOD EXPENDENT PROCRAM YEAR 10 LOW/LOUGH | | |
| 19. | | |
| 15. GERENT YEAR PROCRAM INCOME 15.8,85.78 15.8,85.7 | | |
| 50.0 | | |
| 65 FUNDS RETURNED TO THE LOCAL CRISA ACCOUNT | | • |
| 0.0.0 1.0.0.0.0.0.0.0.0.0.0.0.0.0.0.0.0.0.0.0 | | |
| 0.0 | | |
| 18 | | |
| PART IT: SUMMARY OF COBG EXPENDITURES | | |
| 59 DISBURSENENTS OTHER THAN SECTION 108 REPAYMENTS AND PLANNING/ADMINISTRATION 0.00 11 AMOUNT SUBJECT TO LOW/MOD BENEFIT (LINE 09 + LINE 10) 0.00 12 AMOUNT SUBJECT TO LOW/MOD BENEFIT (LINE 09 + LINE 10) 0.00 13 AMOUNT SUBJECT TO LOW/MOD BENEFIT (LINE 09 + LINE 10) 0.00 14 ADJUSTMENT TO COMPUTE TOTAL ADJUSTMENTS 0.00 15 OBJUSTMENT TO COMPUTE TOTAL EXPENDITURES 0.00 16 ADJUSTMENT TO COMPUTE TOTAL EXPENDITURES 0.00 16 UNDEXPENDED BRAJANCE (LINE 09 - LINE 15) 0.00 17 TOTAL EXPENDITURES (SUB, LINES 11-4) 0.00 18 TOTAL EXPENDITURES (SUB, LINES 11-4) 0.00 19 DISBURSED NO LOW/MOD DENDETT THIS REPORTING PERIOD 17 EXPENDED FOR LOW/MOD HOUSING IN SPECIAL AREAS 0.00 19 DISBURSED FOR LOW/MOD HOUSING IN SPECIAL AREAS 0.00 19 DISBURSED FOR LOW/MOD CREDIT (LINE 11-1) 0.00 10 DISBURSED FOR COTHER LOW/MOD ACTIVITIES 0.00 10 DISBURSED FOR COTHER LOW | | 7,447,033.76 |
| 10 ADJUSTMENT TO COMPUTE TOTAL AMOUNT SUBJECT TO LOW/MOD BENEFIT (LINE 09 + LINE 10) | | E 106 024 22 |
| 1.1 MOUNT SUBJECT TO LOW/MOD EREPETT (LINE 09 + LINE 10) | • | • • |
| 1.1 DISBURISED IN IDIS FOR PLANNING/ADMINISTRATION | · | |
| 3.1 DISBURSED IN IDIS FOR SECTION 108 REPAYMENTS | | |
| 1.1 ADJUSTMENT TO COMPUTE TOTAL EXPENDITURES (SUM, LINES 11-14) (6,461,96.3.3.1 b) (10 EXPENDED BELAINCE (LINE 05 - LINE 15) (985,723,45 b) (10 EXPENDED BELAINCE (LINE 05 - LINE 15) (985,723,45 b) (10 EXPENDED BELAINCE (LINE 05 - LINE 15) (985,723,45 b) (10 EXPENDED FOR LOW/MOD BENEFIT THIS REPORTING PERIOD 15 EXPENDED FOR LOW/MOD DUSINS IN IS PSECIAL AREAS (0.0.0.0.0.0.0.0.0.0.0.0.0.0.0.0.0.0.0. | · | |
| 15 TOTAL EXPENDITURES (SUM, LINES 11-14) 6.641,906.33 885,729.45 PART III: LOWMOD BENEFIT THIS REPORTING PERIOD 17 EXPENDED FOR LOW/MOD HOUSING IN SPECIAL AREAS 0.0.0 19 DISBURSED FOR COM/MOD MULTI-UNIT HOUSING 0.0.0 19 DISBURSED FOR COM/MOD MULTI-UNIT HOUSING 0.0.0 19 DISBURSED FOR TOTHER LOW/MOD ACTIVITIES 0.0.0 10 15 DISBURSED FOR TOTHER LOW/MOD ACTIVITIES 0.0.0 10 10 10 10 10 10 10 10 10 10 10 10 10 | | |
| SE SENTEMBRE BALANCE (LINE 08 - LINE 15) PART III: LOWMOD BENEFIT THIS REPORTING PERIOD | | |
| PART III: LOWMOD BENETT THIS REPORTING PERIOD 17 EXPENDED FOR LOW/MOD HOUSING IN SPECIAL AREAS | | * * |
| 17 EXPENDED FOR LOW/MOD HOUSING IN SPECIAL AREAS | · · · · · · · · · · · · · · · · · · · | 903,729.43 |
| 18 EXPENDED FOR LOW/MOD MULTI-UNIT HOUSING | | 0.00 |
| 19 DISBURSED FOR OTHER LOW/MOD ACTIVITIES 4,116,153.45 20 ADJUSTMENT TO COMPUTE TOTAL LOW/MOD CREDIT 0.00 21 TOTAL LOW/MOD CREDIT (SUM, LINES 17-20) 4,116,153.45 22 PERCENT LOW/MOD CREDIT (IJNE 21/LINE 11) 79.22% LOW/MOD BENEFIT FOR MULT. YEAR CERTIFICATION PY: PY: PY: 23 PROGRAM YEARS(PY) COVERED IN CERTIFICATION 9.00 25 CUMULATIVE EXPENDITURES SUBJECT TO LOW/MOD BENEFIT CALCULATION 0.00 25 CUMULATIVE EXPENDITURES BENEFITTING LOW/MOD PERSONS 0.00 26 PERCENT BENEFIT TO LOW/MOD PERSONS (LINE 25/LINE 24) 0.00 27 DISBURSED IN IDIS FOR PUBLIC SERVICE (PS) CAP CALCULATIONS 919,525 27 DISBURSED IN IDIS FOR PUBLIC SERVICES 919,525 28 PS UNLIQUIDATED OBLIGATIONS AT END OF CURRENT PROGRAM YEAR 0.00 29 PS UNLIQUIDATED OBLIGATIONS AT END OF PREVIOUS PROGRAM YEAR 0.00 31 TOTAL PS OBLIGATIONS (LINE 27 + LINE 28 - LINE 29 + LINE 30) 919,525,98 32 ENTITLEMENT GRANT 7,278,950.00 33 PIGN YEAR PROGRAM INCOME 46,320.00 34 ADJUSTMENT TO COMPUTE TOTAL SUBJECT TO PS CAP 0.00 35 PORTAL SUBJECT TO PS CAP (SUM, LINES 32-34) 7,527,895.00 36 PERCENT FUNDS OBLIGATIONS | · | |
| 20 ADJUSTMENT TO COMPUTE TOTAL LOW/MOD CREDIT 0.00 21 TOTAL LOW/MOD CREDIT (SUM, LINES 17-20) 4,116,153.45 22 PERCENT LOW/MOD CREDIT (LINE 21/LINE 11) 79.22% LOW/MOD BENEFIT FOR MULTI-YEAR CERTIFICATIONS 97.27% 23 PROGRAM YEARS(PY) COVERED IN CERTIFICATION 0.00 25 CUMULATIVE NET EXPENDITURES SUBJECT TO LOW/MOD BENEFIT CALCULATION 0.00 25 CUMULATIVE EXPENDITURES SUBJECT TO LOW/MOD PERSONS 0.00 26 PERCENT BENEFIT TO LOW/MOD PERSONS (LINE 25/LINE 24) 0.00 PART IX: PUBLIC SERVICE (PS) CAP CALCULATIONS 0.00 27 DISBURSED IN IDIS FOR PUBLIC SERVICES 91.952.98 28 PS UNILIQUIDATEO DBLIGATIONS AT END OF CURRENT PROGRAM YEAR 0.00 29 PS UNILIQUIDATEO DBLIGATIONS AT END OF PREVIOUS PROGRAM YEAR 0.00 30 ADJUSTMENT TO COMPUTE TOTAL PS OBLIGATIONS 0.00 31 TOTAL SO DBLIGATIONS (INE 27 + LINE 28 - LINE 29 + LINE 30) 0.00 32 ENTITLEMENT GRANT 7,278,950.00 33 PRIOR YEAR PROGRAM INCOME 246,332.15 34 ADJUSTMENT TO COMPUTE TOTAL PS OBLIGATIONS (INE 27 + LINE 33) 7,252,282.15 35 TOTAL SUBJECT TO PS CAP (SUM, LINES 32-34) 7,252,282.15 36 PORCENT FUNDOS OBLIGACTED FOR PS ACTIVIT | · | |
| 21 TOTAL LOW/MOD CREDIT (SUM, LINES 17-20) 4,116,153.45 22 PERCENT LOW/MOD CREDIT (LINE 21/LINE 11) 79,22% LOW/MOD BENEFIT FOR MULTI-YEAR CERTIFICATIONS 79,22% 23 PROGRAM YEARS(PY) COVERED IN CERTIFICATION PY: PY: PY: 24 CUMULATIVE NET EXPENDITURES SUBJECT TO LOW/MOD BENEFIT CALCULATION 0.00 25 CUMULATIVE EXPENDITURES SUBJECT TO LOW/MOD PERSONS 0.00 26 PERCENT BENEFIT TO LOW/MOD PERSONS (LINE 25/LINE 24) 0.00 27 DISBURSED IN IDIS FOR PUBLIC SERVICES 919,525,98 28 PS UNILIQUIDATED OBLIGATIONS AT END OF CURRENT PROGRAM YEAR 0.00 29 PS UNILIQUIDATED OBLIGATIONS AT END OF PREVIOUS PROGRAM YEAR 0.00 31 TOTAL PS OBLIGATIONS (LINE 27 + LINE 28 - LINE 29 + LINE 30) 919,525,98 32 ENTITILEMENT GRANT 7,278,950.00 33 PRIOR REAR PROGRAM INCOME 246,332.15 34 ADJUSTMENT TO COMPUTE TOTAL SUBJECT TO PS CAP 0.00 35 TOTAL SUBJECT TO PS CAP (SUM, LINES 32-34) 7,228,950.00 36 PERCENT BUNDS OBLIGATIONS FRAIT (INE 31/LINE 35) 12,22% PART Y: PLANNING AND ADMINISTRATION (PA) CAP 1 37 DISBURSED IN 1DIS FOR PLANNING/ADMINISTRATION (PA) CAP 1 38 PA UNLIQUIDATED OBLIGATIONS AT END OF CURRENT PROGRAM YEAR 0.00 40 ADJUSTMENT TO COM | , | • • |
| 22PRECENT LOW/MOD EXPECTIF (LINE 21/LINE 11)79.22%LOW/MOD BENEFIT FOR MULT. YEAR CERTIFICATION79.72 P.Y23PROGRAM YEARS(RY) COVERED IN CERTIFICATIONPY: PY: PY24CUMULATIVE NET EXPENDITURES SUBJECT TO LOW/MOD BENEFIT CALCULATION0.0025CUMULATIVE EXPENDITURES SUBJECT TO LOW/MOD PERSONS0.0026CUMULATIVE EXPENDITURES BENEFITING LOW/MOD PERSONS0.0027DISBURSED IN IDIS FOR PUBLIC SERVICE (PS) CAP CALCULATIONS919,525,9828PS UNILQUIDATED OBLIGATIONS AT END OF FURGRAM YEAR0.0029PS UNILQUIDATED OBLIGATIONS AT END OF FREVIOUS PROGRAM YEAR0.0031TOTAL PS OBLIGATIONS (LINE 27 + LINE 28 - LINE 29)0.0032ENTITLEMENT GRANT7.278,950.0033PRIOR YEAR PROGRAM INCOME246,332.1534ADJUSTMENT TO COMPUTE TOTAL SUBJECT TO PS CAP0.0035POTAL SUBJECT TO PS CAP (SUM, LINES 32-34)1.258,882.0136PERCENT FUNDS OBLIGATED FOR PS ACTIVITIES (LINE 31/LINE 35)1.258,882.0137DISBURSED IN IDIS FOR PLANNING/ADMINISTRATION (PA) CAP1.268,882.0138PAUNIQUIDATED OBLIGATIONS AT END OF CURRENT PROGRAM YEAR0.0040ADJUSTMENT TO COMPUTE TOTAL PA OBLIGATIONS0.0041TOTAL PA OBLIGATIONS (LINE 37 + LINE 39 + LINE 40)1.268,882.0142ENTITLEMENT GRANT1.268,882.01 | | |
| COMM/MOD BENEFIT FOR MULTI-YEAR CERTIFICATIONS PY: | | |
| 23 PROGRAM YEARS(PY) COVERED IN CERTIFICATION PY: PY: PY: 24 CUMULATIVE NET EXPENDITURES SUBJECT TO LOW/MOD BENEFIT CALCULATION 0.00 25 CUMULATIVE EXPENDITURES BENEFITING LOW/MOD PERSONS 0.00 26 PERCENT BENEFIT TO LOW/MOD PERSONS (LINE 25/LINE 24) 0.00% PART IV: PUBLIC SERVICE (PS) CAP CALCULATIONS 27 DISBURSED IN IDIS FOR PUBLIC SERVICES 919,525.98 28 PS UNLIQUIDATED OBLIGATIONS AT END OF CURRENT PROGRAM YEAR 0.00 30 ADJUSTMENT TO COMPUTE TOTAL PS OBLIGATIONS 0.00 31 TOTAL PS OBLIGATIONS (LINE 27 + LINE 28 - LINE 29 + LINE 30) 919,525.98 32 ENTITLEMENT GRANT 0.00 33 PRIOR YEAR PROGRAM INCOME 246,332.15 34 ADJUSTMENT TO COMPUTE TOTAL SUBJECT TO PS CAP 0.00 35 TOTAL SUBJECT TO PS CAP (SUM, LINES 32-34) 7,525,822.15 36 PERCENT FUNDS OBLIGATED FOR PS ACTIVITIES (LINE 31/LINE 35) 7,525,822.15 37 DISBURSED IN IDIS FOR PLANNING/ADMINISTRATION (PA) CAP 1,265,882.01 38 PA UNLIQUIDATED OBLIGATIONS AT END OF PREVIOUS PROGRAM YEAR 0.00 39 PA UNLIQUIDATED OBLIGATIONS AT END OF PREVIOUS PROGRAM YEAR 0.00 40 ADJUSTMENT TO COMPUTE TOTAL PS OBLIGATIONS 0.00 41 TOTAL PA OBLI | | 7312270 |
| 24 CUMULATIVE NET EXPENDITURES SUBJECT TO LOW/MOD BENEFIT CALCULATION 25 CUMULATIVE EXPENDITURES BENEFITING LOW/MOD PERSONS 30 .000 26 PERCENT BENEFIT TO LOW/MOD PERSONS (LINE 25/LINE 24) 31 PUBLIC SERVICE (PS) CAP CALCULATIONS 32 PS UNLIQUIDATED OBLIGATIONS AT END OF CURRENT PROGRAM YEAR 32 PS UNLIQUIDATED OBLIGATIONS AT END OF CURRENT PROGRAM YEAR 33 ADJUSTMENT TO COMPUTE TOTAL PS OBLIGATIONS 34 DIJUSTMENT TO COMPUTE TOTAL SUBJECT TO PS CAP 35 ENTITLEMENT GRANT 36 ADJUSTMENT TO COMPUTE TOTAL SUBJECT TO PS CAP 37 DISBURSED IN IDIS FOR PUBLIC SERVICES 38 PRIOR YEAR PROGRAM INCOME 39 PS UNLIQUIDATED OBLIGATIONS (LINE 27 + LINE 28 - LINE 29 + LINE 30) 30 ADJUSTMENT TO COMPUTE TOTAL SUBJECT TO PS CAP 31 TOTAL PS OBLIGATIONS (LINE 27 + LINE 28 - LINE 29 + LINE 30) 32 ENTITLEMENT GRANT 33 PRIOR YEAR PROGRAM INCOME 34 ADJUSTMENT TO COMPUTE TOTAL SUBJECT TO PS CAP 35 TOTAL SUBJECT TO PS CAP (SUM, LINES 32-34) 36 PERCENT FUNDS OBLIGATED FOR PS ACTIVITIES (LINE 31/LINE 35) 37 DISBURSED IN IDIS FOR PLANNING/ADMINISTRATION (PA) CAP 38 PA UNLIQUIDATED OBLIGATIONS AT END OF REVIOUS PROGRAM YEAR 40 ADJUSTMENT TO COMPUTE TOTAL PS OBLIGATIONS AT END OF PREVIOUS PROGRAM YEAR 41 TOTAL PS OBLIGATIONS (LINE 37 + LINE 38 - LINE 39 + LINE 40) 42 ENTITLEMENT GRANT 43 ENTITLEMENT GRANT 44 DOBLIGATIONS (LINE 37 + LINE 38 - LINE 39 + LINE 40) 45 ENTITLEMENT GRANT 45 ENTITLEMENT GRANT 46 ADJUSTMENT TO COMPUTE TOTAL PA OBLIGATIONS 47 ADJUSTMENT TO COMPUTE TOTAL PA OBLIGATIONS 48 ADJUSTMENT TO COMPUTE TOTAL PA OBLIGATIONS 49 ADJUSTMENT TO COMPUTE TOTAL PA OBLIGATIONS 40 ADJUSTMENT TO COMPUTE TOTAL PA OBLIGATIONS 40 ADJUSTMENT TO COMPUTE TOTAL PA OBLIGATIONS 41 TOTAL PA OBLIGATIONS (LINE 37 + LINE 38 - LINE 40) 42 ENTITLEMENT GRANT 41 TOTAL PA OBLIGATIONS (LINE 37 + LINE 38 - LINE 40) 43 ENTITLEMENT GRANT 41 TOTAL PA OBLIGATIONS (LINE 37 + LINE 38 - LINE 40) 43 ENTITLEMENT GRANT 41 TOTAL PA OBLIGATIONS (LINE 37 + LINE 38 - LINE 40) 44 ENTITLEMENT GRANT 41 TOTAL PA OBLIGATIONS (LINE 37 + LINE 38 - LINE 40) 45 ENTITLEMENT GRANT 41 TOTAL PA OB | \cdot | PY: PY: PY: |
| 25 CUMULATIVE EXPENDITURES BENEFITING LOW/MOD PERSONS (LINE 25/LINE 24) 0.006 26 PERCENT BENEFIT TO LOW/MOD PERSONS (LINE 25/LINE 24) 0.006 27 PART IV: PUBLIC SERVICE (PS) CAP CALCULATIONS 27 DISBURSED IN IDIS FOR PUBLIC SERVICES 919,525,98 28 PS UNLIQUIDATED OBLIGATIONS AT END OF CURRENT PROGRAM YEAR 0.00 29 PS UNLIQUIDATED OBLIGATIONS AT END OF PREVIOUS PROGRAM YEAR 0.000 31 ADJUSTMENT TO COMPUTE TOTAL PS OBLIGATIONS (LINE 27 + LINE 29 + LINE 29) 1.000 31 TOTAL PS OBLIGATIONS (LINE 27 + LINE 29 + LINE 29) 1.000 32 PRIOR YEAR PROGRAM INCOME 24 ADJUSTMENT TO COMPUTE TOTAL SUBJECT TO PS CAP 0.000 35 TOTAL SUBJECT TO PS CAP (SUM, LINES 32-34) 7,525,282.15 36 PERCENT FUNDS OBLIGATED FOR PS ACTIVITIES (LINE 31/LINE 35) 7.525,282.15 37 DISBURSED IN IDIS FOR PLANNINGAMINISTRATION (PA) CAP 38 PA UNLIQUIDATED OBLIGATIONS AT END OF PREVIOUS PROGRAM YEAR 0.000 39 PA UNLIQUIDATED OBLIGATIONS AT END OF PREVIOUS PROGRAM YEAR 0.000 40 ADJUSTMENT TO COMPUTE TOTAL SUBJECT TO PS CAP 0.000 41 TOTAL PS OBLIGATIONS AT END OF PREVIOUS PROGRAM YEAR 0.000 42 ADJUSTMENT TO COMPUTE TOTAL PS OBLIGATIONS AT END OF PREVIOUS PROGRAM YEAR 0.000 43 PA UNLIQUIDATED OBLIGATIONS AT END OF PREVIOUS PROGRAM YEAR 0.000 44 ADJUSTMENT TO COMPUTE TOTAL PA OBLIGATIONS (LINE 37 + LINE 38 - LINE 39 + LINE 40) 1,265,882.01 45 ENTITLEMENT GRANT 0.001 46 ADJUSTMENT TO COMPUTE TOTAL PA OBLIGATIONS (LINE 37 + LINE 38 - LINE 39 + LINE 40) 1,265,882.01 46 ENTITLEMENT GRANT 0.001 | • , | |
| 26 PERCENT BENEFIT TO LOW/MOD PERSONS (LINE 25/LINE 24)0.00%PART IV: PUBLIC SERVICE (PS) CAP CALCULATIONS27 DISBURSED IN IDIS FOR PUBLIC SERVICES919,525,9828 PS UNLIQUIDATED OBLIGATIONS AT END OF CURRENT PROGRAM YEAR0.0029 PS UNLIQUIDATED OBLIGATIONS AT END OF PREVIOUS PROGRAM YEAR0.0030 ADJUSTMENT TO COMPUTE TOTAL PS OBLIGATIONS0.0031 TOTAL PS OBLIGATIONS (LINE 27 + LINE 28 - LINE 29 + LINE 30)919,525,9832 ENTITLEMENT GRANT7,278,950.0033 PRIOR YEAR PROGRAM INCOME246,332,1534 ADJUSTMENT TO COMPUTE TOTAL SUBJECT TO PS CAP0.0035 TOTAL SUBJECT TO PS CAP (SUM, LINES 32-34)7,525,282,1536 PERCENT FUNDS OBLIGATION SACTIVITIES (LINE 31/LINE 35)7,525,282,1537 DISBURSED IN IDIS FOR PLANNING/ADMINISTRATION1,265,882,0138 PA UNLIQUIDATED OBLIGATIONS AT END OF PREVIOUS PROGRAM YEAR0.0040 ADJUSTMENT TO COMPUTE TOTAL PA OBLIGATIONS0.0041 TOTAL PA OBLIGATIONS (LINE 37 + LINE 39 + LINE 39)0.0042 ENTITLEMENT GRANT1,265,882,01 | , | |
| PART IV: PUBLIC SERVICE (PS) CAP CALCULATIONS 27 DISBURSED IN IDIS FOR PUBLIC SERVICES 28 PS UNLIQUIDATED OBLIGATIONS AT END OF CURRENT PROGRAM YEAR 29 PS UNLIQUIDATED OBLIGATIONS AT END OF PREVIOUS PROGRAM YEAR 30 ADJUSTMENT TO COMPUTE TOTAL PS OBLIGATIONS 31 TOTAL PS OBLIGATIONS (LINE 27 + LINE 28 - LINE 29 + LINE 30) 32 ENTITLEMENT GRANT 33 PRIOR YEAR PROGRAM INCOME 34 ADJUSTMENT TO COMPUTE TOTAL SUBJECT TO PS CAP 35 TOTAL SUBJECT TO PS CAP (SUM, LINES 32-34) 36 PERCENT FUNDS OBLIGATED FOR PS ACTIVITIES (LINE 31/LINE 35) 37 DISBURSED IN IDIS FOR PLANNING AND ADMINISTRATION (PA) CAP 38 PA UNLIQUIDATED OBLIGATIONS AT END OF PREVIOUS PROGRAM YEAR 40 ADJUSTMENT TO COMPUTE TOTAL PA OBLIGATIONS AT END OF PREVIOUS PROGRAM YEAR 41 TOTAL PS OBLIGATIONS (LINE 37 + LINE 39 + LINE 39 + LINE 40) 42 ENTITLEMENT GRANT 43 PA UNLIQUIDATED OBLIGATIONS AT END OF PREVIOUS PROGRAM YEAR 44 ADJUSTMENT TO COMPUTE TOTAL PA OBLIGATIONS 45 PA UNLIQUIDATED OBLIGATIONS (LINE 37 + LINE 39 + LINE 40) 46 ODJUSTMENT TO COMPUTE TOTAL PA OBLIGATIONS 47 TOTAL PA OBLIGATIONS (LINE 37 + LINE 39 + LINE 40) 48 ENTITLEMENT GRANT 49 ENTITLEMENT GRANT 40 ADJUSTMENT TO COMPUTE TOTAL PA OBLIGATIONS 40 ADJUSTMENT TO COMPUTE TOTAL PA OBLIGATIONS 40 ADJUSTMENT TO COMPUTE TOTAL PA OBLIGATIONS 41 TOTAL PA OBLIGATIONS (LINE 37 + LINE 39 + LINE 40) 42 ENTITLEMENT GRANT | | |
| 27 DISBURSED IN IDIS FOR PUBLIC SERVICES 919,525.98 28 PS UNLIQUIDATED OBLIGATIONS AT END OF CURRENT PROGRAM YEAR 0.00 29 PS UNLIQUIDATED OBLIGATIONS AT END OF REVIOUS PROGRAM YEAR 0.00 30 ADJUSTMENT TO COMPUTE TOTAL PS OBLIGATIONS 0.00 31 TOTAL PS OBLIGATIONS (LINE 27 + LINE 28 - LINE 29 + LINE 30) 919,525.98 32 ENTITLEMENT GRANT 7,278,950.00 33 PRIOR YEAR PROGRAM INCOME 246,332.15 34 ADJUSTMENT TO COMPUTE TOTAL SUBJECT TO PS CAP 0.00 35 TOTAL SUBJECT TO PS CAP (SUM, LINES 32-34) 7,525,282.15 36 PERCENT FUNDS OBLIGATED FOR PS ACTIVITIES (LINE 31/LINE 35) 12.22% PART V: PLANNING AND ADMINISTRATION (PA) CAP 37 DISBURSED IN IDIS FOR PLANNING/ADMINISTRATION (PA) CAP 0.00 38 PA UNLIQUIDATED OBLIGATIONS AT END OF CURRENT PROGRAM YEAR 0.00 40 ADJUSTMENT TO COMPUTE TOTAL PA OBLIGATIONS 0.00 41 TOTAL PA OBLIGATIONS (LINE 37 + LINE 38 - LINE 39 + LINE 40) 1,265,882.01 42 ENTITLEMENT GRANT 7,278,950.00 | | |
| 29PS UNLIQUIDATED OBLIGATIONS AT END OF PREVIOUS PROGRAM YEAR0.0030ADJUSTMENT TO COMPUTE TOTAL PS OBLIGATIONS0.0031TOTAL PS OBLIGATIONS (LINE 27 + LINE 28 - LINE 29 + LINE 30)919,525,9832ENTITLEMENT GRANT7,278,950.0033PRIOR YEAR PROGRAM INCOME246,332.1534ADJUSTMENT TO COMPUTE TOTAL SUBJECT TO PS CAP0.0035TOTAL SUBJECT TO PS CAP (SUM, LINES 32-34)7,525,282.1536PERCENT FUNDS OBLIGATED FOR PS ACTIVITIES (LINE 31/LINE 35)12.22%PART V: PLANNING AND ADMINISTRATION (PA) CAP37DISBURSED IN IDIS FOR PLANNING/ADMINISTRATION1,265,882.0138PA UNLIQUIDATED OBLIGATIONS AT END OF CURRENT PROGRAM YEAR0.0040ADJUSTMENT TO COMPUTE TOTAL PA OBLIGATIONS0.0040ADJUSTMENT TO COMPUTE TOTAL PA OBLIGATIONS0.0041TOTAL PA OBLIGATIONS (LINE 37 + LINE 38 - LINE 39 + LINE 40)1,265,882.0142ENTITLEMENT GRANT7,278,950.00 | | 919,525.98 |
| 30ADJUSTMENT TO COMPUTE TOTAL PS OBLIGATIONS0.0031TOTAL PS OBLIGATIONS (LINE 27 + LINE 28 - LINE 29 + LINE 30)919,525.9832ENTITLEMENT GRANT7,278,950.0033PRIOR YEAR PROGRAM INCOME246,332.1534ADJUSTMENT TO COMPUTE TOTAL SUBJECT TO PS CAP0.0035TOTAL SUBJECT TO PS CAP (SUM, LINES 32-34)7,525,282.1536PERCENT FUNDS OBLIGATED FOR PS ACTIVITIES (LINE 31/LINE 35)12.22%PART V: PLANNING AND ADMINISTRATION (PA) CAP37DISBURSED IN IDIS FOR PLANNING/ADMINISTRATION1,265,882.0138PA UNLIQUIDATED OBLIGATIONS AT END OF CURRENT PROGRAM YEAR0.0040ADJUSTMENT TO COMPUTE TOTAL PA OBLIGATIONS0.0041TOTAL PA OBLIGATIONS (LINE 37 + LINE 38 - LINE 39 + LINE 40)1,265,882.0142ENTITLEMENT GRANT7,278,950.00 | 28 PS UNLIQUIDATED OBLIGATIONS AT END OF CURRENT PROGRAM YEAR | 0.00 |
| 31TOTAL PS OBLIGATIONS (LINE 27 + LINE 29 + LINE 29 + LINE 30)919,525.9832ENTITLEMENT GRANT7,278,950.0033PRIOR YEAR PROGRAM INCOME246,332.1534ADJUSTMENT TO COMPUTE TOTAL SUBJECT TO PS CAP0.0035TOTAL SUBJECT TO PS CAP (SUM, LINES 32-34)7,525,282.1536PERCENT FUNDS OBLIGATED FOR PS ACTIVITIES (LINE 31/LINE 35)12.22%PART V: PLANNING AND ADMINISTRATION (PA) CAP37DISBURSED IN IDIS FOR PLANNING/ADMINISTRATION1,265,882.0138PA UNLIQUIDATED OBLIGATIONS AT END OF CURRENT PROGRAM YEAR0.0040ADJUSTMENT TO COMPUTE TOTAL PA OBLIGATIONS0.0041TOTAL PA OBLIGATIONS (LINE 37 + LINE 39 + LINE 39 + LINE 40)1,265,882.0142ENTITLEMENT GRANT7,278,950.00 | 29 PS UNLIQUIDATED OBLIGATIONS AT END OF PREVIOUS PROGRAM YEAR | 0.00 |
| 32ENTITLEMENT GRANT7,278,950.0033PRIOR YEAR PROGRAM INCOME246,332.1534ADJUSTMENT TO COMPUTE TOTAL SUBJECT TO PS CAP0.0035TOTAL SUBJECT TO PS CAP (SUM, LINES 32-34)7,525,282.1536PERCENT FUNDS OBLIGATED FOR PS ACTIVITIES (LINE 31/LINE 35)12.22%PART V: PLANNING AND ADMINISTRATION (PA) CAP37DISBURSED IN IDIS FOR PLANNING/ADMINISTRATION1,265,882.0138PA UNLIQUIDATED OBLIGATIONS AT END OF CURRENT PROGRAM YEAR0.0039PA UNLIQUIDATED OBLIGATIONS AT END OF PREVIOUS PROGRAM YEAR0.0040ADJUSTMENT TO COMPUTE TOTAL PA OBLIGATIONS0.0041TOTAL PA OBLIGATIONS (LINE 37 + LINE 38 - LINE 39 + LINE 40)1,265,882.0142ENTITLEMENT GRANT7,278,950.00 | 30 ADJUSTMENT TO COMPUTE TOTAL PS OBLIGATIONS | 0.00 |
| 33PRIOR YEAR PROGRAM INCOME246,332.1534ADJUSTMENT TO COMPUTE TOTAL SUBJECT TO PS CAP0.0035TOTAL SUBJECT TO PS CAP (SUM, LINES 32-34)7,525,282.1536PERCENT FUNDS OBLIGATED FOR PS ACTIVITIES (LINE 31/LINE 35)12.22%PART V: PLANNING AND ADMINISTRATION (PA) CAP37DISBURSED IN IDIS FOR PLANNING/ADMINISTRATION1,265,882.0138PA UNLIQUIDATED OBLIGATIONS AT END OF CURRENT PROGRAM YEAR0.0039PA UNLIQUIDATED OBLIGATIONS AT END OF PREVIOUS PROGRAM YEAR0.0040ADJUSTMENT TO COMPUTE TOTAL PA OBLIGATIONS0.0041TOTAL PA OBLIGATIONS (LINE 37 + LINE 38 - LINE 39 + LINE 40)1,265,882.0142ENTITLEMENT GRANT7,278,950.00 | 31 TOTAL PS OBLIGATIONS (LINE 27 + LINE 28 - LINE 29 + LINE 30) | 919,525.98 |
| ADJUSTMENT TO COMPUTE TOTAL SUBJECT TO PS CAP TOTAL SUBJECT TO PS CAP (SUM, LINES 32-34) PERCENT FUNDS OBLIGATED FOR PS ACTIVITIES (LINE 31/LINE 35) PART V: PLANNING AND ADMINISTRATION (PA) CAP JDISBURSED IN IDIS FOR PLANNING/ADMINISTRATION PA UNLIQUIDATED OBLIGATIONS AT END OF CURRENT PROGRAM YEAR ADJUSTMENT TO COMPUTE TOTAL PA OBLIGATIONS ADJUSTMENT TO COMPUTE TOTAL PA OBLIGATIONS TOTAL PA OBLIGATIONS (LINE 37 + LINE 38 - LINE 39 +LINE 40) ENTITLEMENT GRANT O.00 7,278,950.00 | 32 ENTITLEMENT GRANT | 7,278,950.00 |
| 7,525,282.15 7,525 | 33 PRIOR YEAR PROGRAM INCOME | 246,332.15 |
| PART V: PLANNING AND ADMINISTRATION (PA) CAP 37 DISBURSED IN IDIS FOR PLANNING/ADMINISTRATION 38 PA UNLIQUIDATED OBLIGATIONS AT END OF CURRENT PROGRAM YEAR 40 ADJUSTMENT TO COMPUTE TOTAL PA OBLIGATIONS 41 TOTAL PA OBLIGATIONS (LINE 37 + LINE 38 - LINE 39 +LINE 40) 42 ENTITLEMENT GRANT 12.22% 12.22% 12.22% 12.22% 12.25% 12.25% 12.22% 12.25% 12.25% 12.25% 12.25% 12.22% 12.25% 12 | 34 ADJUSTMENT TO COMPUTE TOTAL SUBJECT TO PS CAP | 0.00 |
| PART V: PLANNING AND ADMINISTRATION (PA) CAP 37 DISBURSED IN IDIS FOR PLANNING/ADMINISTRATION 1,265,882.01 38 PA UNLIQUIDATED OBLIGATIONS AT END OF CURRENT PROGRAM YEAR 0.00 39 PA UNLIQUIDATED OBLIGATIONS AT END OF PREVIOUS PROGRAM YEAR 0.00 40 ADJUSTMENT TO COMPUTE TOTAL PA OBLIGATIONS 0.00 41 TOTAL PA OBLIGATIONS (LINE 37 + LINE 38 - LINE 39 +LINE 40) 42 ENTITLEMENT GRANT 7,278,950.00 | 35 TOTAL SUBJECT TO PS CAP (SUM, LINES 32-34) | 7,525,282.15 |
| 37DISBURSED IN IDIS FOR PLANNING/ADMINISTRATION1,265,882.0138PA UNLIQUIDATED OBLIGATIONS AT END OF CURRENT PROGRAM YEAR0.0039PA UNLIQUIDATED OBLIGATIONS AT END OF PREVIOUS PROGRAM YEAR0.0040ADJUSTMENT TO COMPUTE TOTAL PA OBLIGATIONS0.0041TOTAL PA OBLIGATIONS (LINE 37 + LINE 38 - LINE 39 +LINE 40)1,265,882.0142ENTITLEMENT GRANT7,278,950.00 | 36 PERCENT FUNDS OBLIGATED FOR PS ACTIVITIES (LINE 31/LINE 35) | 12.22% |
| 38PA UNLIQUIDATED OBLIGATIONS AT END OF CURRENT PROGRAM YEAR0.0039PA UNLIQUIDATED OBLIGATIONS AT END OF PREVIOUS PROGRAM YEAR0.0040ADJUSTMENT TO COMPUTE TOTAL PA OBLIGATIONS0.0041TOTAL PA OBLIGATIONS (LINE 37 + LINE 38 - LINE 39 +LINE 40)1,265,882.0142ENTITLEMENT GRANT7,278,950.00 | PART V: PLANNING AND ADMINISTRATION (PA) CAP | |
| 9 PA UNLIQUIDATED OBLIGATIONS AT END OF PREVIOUS PROGRAM YEAR 0.00 40 ADJUSTMENT TO COMPUTE TOTAL PA OBLIGATIONS 0.00 41 TOTAL PA OBLIGATIONS (LINE 37 + LINE 38 - LINE 39 +LINE 40) 42 ENTITLEMENT GRANT 1,265,882.01 | 37 DISBURSED IN IDIS FOR PLANNING/ADMINISTRATION | 1,265,882.01 |
| 40 ADJUSTMENT TO COMPUTE TOTAL PA OBLIGATIONS 41 TOTAL PA OBLIGATIONS (LINE 37 + LINE 39 + LINE 40) 42 ENTITLEMENT GRANT 5.00 5.00 1,265,882.01 7,278,950.00 | 38 PA UNLIQUIDATED OBLIGATIONS AT END OF CURRENT PROGRAM YEAR | 0.00 |
| 41 TOTAL PA OBLIGATIONS (LINE 37 + LINE 38 - LINE 39 + LINE 40) 1,265,882.01 42 ENTITLEMENT GRANT 7,278,950.00 | 39 PA UNLIQUIDATED OBLIGATIONS AT END OF PREVIOUS PROGRAM YEAR | 0.00 |
| 42 ENTITLEMENT GRANT 7,278,950.00 | 40 ADJUSTMENT TO COMPUTE TOTAL PA OBLIGATIONS | 0.00 |
| | 41 TOTAL PA OBLIGATIONS (LINE 37 + LINE 38 - LINE 39 +LINE 40) | * * |
| 43 CURRENT YEAR PROGRAM INCOME 168,685.78 | 42 ENTITLEMENT GRANT | 7,278,950.00 |
| | 43 CURRENT YEAR PROGRAM INCOME | 168,685.78 |

Office of Community Planning and Development U.S. Department of Housing and Urban Development Integrated Disbursement and Information System PR26 - CDBG Financial Summary Report

> Program Year 2022 ORANGE COUNTY, FL

LINE 17 DETAIL: ACTIVITIES TO CONSIDER IN DETERMINING THE AMOUNT TO ENTER ON LINE 17

DATE:

TIME:

PAGE:

11-30-23

10:54

2

No data returned for this view. This might be because the applied filter excludes all data.

LINE 18 DETAIL: ACTIVITIES TO CONSIDER IN DETERMINING THE AMOUNT TO ENTER ON LINE 18

| Plan Year | IDIS Project | IDIS | Activity | Activity Name | Matrix Code | National Objective | Drawn Amount |
|--------------|-----------------|------|----------|--|----------------|-----------------------|----------------|
| 2020 | 5 | 4615 | | 2020 CIP Housing Authority of the City of Winter Park (Tuscany at Aloma) | 14B | LMH | \$377,115.27 |
| 2021 | 3 | 5021 | | 2021 CIP Catholic Charities of Central FL (Monsignor Bishop III) | 14B | LMH | \$344,480.00 |
| 2021 | 3 | 5050 | | 2021 CIP Grand Ave-Maxwell Garden-HVAC | 14B | LMH | \$358,275.60 |
| | | | | | 14B | Matrix Code | \$1,079,870.87 |
| Total | | | | | | _ | \$1,079,870.87 |

LINE 19 DETAIL: ACTIVITIES INCLUDED IN THE COMPUTATION OF LINE 19

| Plan Year | IDIS Project | IDIS Activity | Voucher Number | Activity Name | Matrix Code | National Objective | Drawn Amount |
|--------------|-----------------|------------------|-------------------|---|----------------|-----------------------|--------------------|
| 2021 | 1 | 5022 | 6790744 | 2021 CIP The Salvation Army (Emergency Shelter Roof Project) | 03C | LMC | \$6,862.53 |
| 2021 | 1 | 5022 | 6796174 | 2021 CIP The Salvation Army (Emergency Shelter Roof Project) | 03C | LMC | \$40,013.94 |
| 2021 | 1 | 5022 | 6800636 | 2021 CIP The Salvation Army (Emergency Shelter Roof Project) | 03C | LMC | \$2,208.80 |
| 2021 | 1 | 5022 | 6824943 | 2021 CIP The Salvation Army (Emergency Shelter Roof Project) | 03C | LMC | \$10,552.15 |
| 2021 | 1 | 5049 | 6808520 | 2021 CIP Pathways Drop-In Grand Avenue Eco Community Dev Corp -Roof | 03C | LMC | \$26,180.55 |
| 2021 | 1 | 5049 | 6834162 | 2021 CIP Pathways Drop-In Grand Avenue Eco Community Dev Corp -Roof | 03C | LMC | \$7,932.50 |
| | | | | | 03C | Matrix Code | \$93,750.47 |
| 2020 | 5 | 4675 | 6772392 | 2020 CIP Freedom Ride | 03E | LMA | \$80,000.00 |
| 2021 | 1 | 4851 | 6774264 | 2021 CIP Orange County Pine Hills Community Center Phase 2 | 03E | LMA | \$250,000.00 |
| 2021 | 1 | 5052 | 6817177 | 2021 CIP Harbor House (Shelter Reconfiguration) | 03E | LMC | \$61,118.02 |
| | | | | | 03E | Matrix Code | \$391,118.02 |
| 2021 | 6 | 4773 | 6751690 | 2021 PS Coalition for the Homeless of Central FI | 03T | LMC | \$4,140.50 |
| 2021 | 6 | 4773 | 6751821 | 2021 PS Coalition for the Homeless of Central FI | 03T | LMC | \$3,962.40 |
| 2021 | 6 | 4773 | 6759214 | 2021 PS Coalition for the Homeless of Central FI | 03T | LMC | \$4,842.39 |
| 2021 | 6 | 4776 | 6725150 | 2021 PS Covenant House | 03T | LMC | \$923.45 |
| 2021 | 6 | 4776 | 6730060 | 2021 PS Covenant House | 03T | LMC | \$5,335.91 |
| 2021 | 6 | 4790 | 6717764 | 2021 PS The Lifeboat Project | 03T | LMC | \$4,003.14 |
| 2021 | 6 | 4790 | 6717765 | 2021 PS The Lifeboat Project | 03T | LMC | \$2,668.76 |
| 2021 | 6 | 4790 | 6717823 | 2021 PS The Lifeboat Project | 03T | LMC | \$2,478.82 |
| 2021 | 6 | 4790 | 6734366 | 2021 PS The Lifeboat Project | 03T | LMC | \$2,775.34 |
| | | | | ····· | 03T | Matrix Code | \$31,130.71 |
| 2021 | 6 | 4789 | 6718531 | 2021 PS Seniors First | 05A | LMC | \$7,256.86 |
| 2022 | 6 | 4991 | 6745032 | 2022 PS Seniors First | 05A | LMC | \$5,577.19 |
| 2022 | 6 | 4991 | 6776026 | 2022 PS Seniors First | 05A | LMC | \$7,782.82 |
| 2022 | 6 | 4991 | 6776029 | 2022 PS Seniors First | 05A | LMC | \$9,358.27 |
| 2022 | 6 | 4991 | 6781650 | 2022 PS Seniors First | 05A | LMC | \$7,006.52 |
| 2022 | 6 | 4991 | 6785976 | 2022 PS Seniors First | 05A | LMC | \$12,717.57 |
| 2022 | 6 | 4991 | 6785981 | 2022 PS Seniors First | 05A | LMC | \$7,500.08 |
| 2022 | 6 | 4991 | 6785991 | 2022 PS Seniors First | 05A | LMC | \$11,611.01 |
| 2022 | 6 | 4991 | 6795026 | 2022 PS Seniors First | 05A | LMC | \$12,525.90 |
| 2022 | 6 | 4991 | 6827884 | 2022 PS Seniors First | 05A | LMC | \$14,876.07 |
| | | | | | 05A | Matrix Code | \$96,212.29 |
| 2021 | 6 | 4772 | 6718606 | 2021 PS Center for Independent Living | 05B | LMC | \$2,989.42 |
| 2021 | 6 | 4772 | 6719535 | 2021 PS Center for Independent Living | 05B | LMC | \$3,755.06 |
| 2021 | 6 | 4786 | 6713403 | 2021 PS Life Concepts (dba QUEST) | 05B | LMC | \$4,449.32 |
| 2021 | 6 | 4786 | 6717768 | 2021 PS Life Concepts (dba QUEST) | 05B | LMC | \$6,673.97 |
| 2021 | 6 | 4786 | 6717770 | 2021 PS Life Concepts (dba QUEST) | 05B | LMC | \$2,065.71 |
| 2021 | 6 | 4788 | 6725155 | 2021 PS Primrose Center | 05B | LMC | \$5,721.35 |
| 2021 | 6 | 4788 | 6753392 | 2021 PS Primrose Center | 05B | LMC | \$1,692.00 |
| 2022 | 6 | 4976 | 6733885 | 2022 PS Center for Independent Living | 05B | LMC | \$3,424.59 |
| 2022 | 6 | 4976 | 6776004 | 2022 PS Center for Independent Living | 05B | LMC | \$2,731.02 |
| 2022 | 6 | 4976 | 6780699 | 2022 PS Center for Independent Living | 05B | LMC | \$3,304.71 |
| 2022 | 6 | 4976 | 6781169 | 2022 PS Center for Independent Living | 05B | LMC | \$3,369.96 |
| 2022 | 6 | 4976 | 6781180 | 2022 PS Center for Independent Living | 05B | LMC | \$3,627.16 |
| 2022 | 6 | 4976 | 6790368 | 2022 PS Center for Independent Living | 05B | LMC | \$3,170.89 |
| 2022 | 6 | 4976 | 6790370 | 2022 PS Center for Independent Living | 05B | LMC | \$3,849.68 |
| 2022 | 6 | 4976 | 6790371 | 2022 PS Center for Independent Living | 05B | LMC | \$3,856.57 |
| 2022 | 6 | 4976 | 6833026 | 2022 PS Center for Independent Living | 05B | LMC | \$3,375.29 |
| 2022 | 6 | 4976 | 6833028 | 2022 PS Center for Independent Living 2022 PS Center for Independent Living | 05B | LMC | \$2,353.99 |
| 2022 | U | 1970 | 0053020 | 2022 1 3 Conton for Independent Living | טטט | Line | φ ∠ ,333.39 |
| | | | | | | | |



ORANGE COUNTY , FL

o - CDBG Financiai Summa Program Year 2022 DATE: 11-30-23 TIME: 10:54 PAGE: 3

| Plan | IDIS | IDIS | Voucher | | Matrix | National | |
|--------------|--------|--------------|--------------------|---|------------|-------------|---------------------------|
| Year | | Activity | Number | Activity Name | Code | Objective | Drawn Amount |
| 2022 | 6 | 4988 | 6732740 | 2022 PS Life Concepts - QUEST | 05B | LMC | \$2,383.56 |
| 2022 | 6 | 4988 | 6732786 | 2022 PS Life Concepts - QUEST | 05B | LMC | \$4,449.32 |
| 2022 | 6 | 4988 | 6780316 | 2022 PS Life Concepts - QUEST | 05B | LMC | \$4,449.32 |
| 2022 | 6 | 4988 | 6780317 | 2022 PS Life Concepts - QUEST | 05B | LMC | \$4,449.32 |
| 2022 | 6 | 4988 | 6789609 | 2022 PS Life Concepts - QUEST | 05B | LMC | \$4,449.32 |
| 2022 | 6 | 4988 | 6789637 | 2022 PS Life Concepts - QUEST | 05B | LMC | \$6,647.44 |
| 2022 | 6 | 4989 | 6758597 | 2022 PS Lighthouse Central Florida | 05B | LMC | \$912.63 |
| 2022 2022 | 6 6 | 4989 4989 | 6758736 6781597 | 2022 PS Lighthouse Central Florida 2022 PS Lighthouse Central Florida | 05B 05B | LMC LMC | \$2,743.37 \$3,895.56 |
| 2022 | 6 | 4989 | 6781599 | 2022 PS Lighthouse Central Florida 2022 PS Lighthouse Central Florida | 05B | LMC | \$3,803.79 |
| 2022 | 6 | 4989 | 6786032 | 2022 PS Lighthouse Central Florida | 05B | LMC | \$2,935.11 |
| 2022 | 6 | 4989 | 6794228 | 2022 PS Lighthouse Central Florida | 05B | LMC | \$2,949.43 |
| 2022 | 6 | 4989 | 6794264 | 2022 PS Lighthouse Central Florida | 05B | LMC | \$4,604.05 |
| 2022 | 6 | 4989 | 6794847 | 2022 PS Lighthouse Central Florida | 05B | LMC | \$3,227.28 |
| 2022 | 6 | 4990 | 6748872 | 2022 PS Primrose Center | 05B | LMC | \$1,489.43 |
| 2022 | 6 | 4990 | 6748880 | 2022 PS Primrose Center | 05B | LMC | \$3,462.08 |
| 2022 | 6 | 4990 | 6748888 | 2022 PS Primrose Center | 05B | LMC | \$5,155.20 |
| 2022 | 6 | 4990 | 6748898 | 2022 PS Primrose Center | 05B | LMC | \$3,604.00 |
| 2022 | 6 | 4990 | 6781696 | 2022 PS Primrose Center | 05B | LMC | \$3,416.54 |
| 2022 | 6 | 4990 | 6789646 | 2022 PS Primrose Center | 05B | LMC | \$3,416.54 |
| 2022 | 6 | 4990 | 6789647 | 2022 PS Primrose Center | 05B | LMC | \$3,416.55 |
| 2022 | 6 | 4990 | 6789648 | 2022 PS Primrose Center | 05B | LMC _ | \$3,416.54 |
| | | | | | 05B | Matrix Code | \$139,687.07 |
| 2021 | 6 | 4782 | 6714553 | 2021 PS iDignity | 05C | LMC | \$3,772.08 |
| 2021 | 6 | 4782 | 6716007 | 2021 PS iDignity | 05C | LMC | \$2,895.28 |
| 2022 | 6 | 4984 | 6732679 | 2022 PS IDignity | 05C | LMC | \$1,748.60 |
| 2022 | 6 | 4984 | 6732680 | 2022 PS IDignity | 05C | LMC | \$1,651.06 |
| 2022 | 6 | 4984 | 6758863 | 2022 PS IDignity | 05C | LMC | \$720.60 |
| 2022 2022 | 6 6 | 4984 4984 | 6758879 6769634 | 2022 PS IDignity | 05C 05C | LMC LMC | \$1,197.21 \$3,449.96 |
| 2022 | 6 | 4984 | 6791330 | 2022 PS IDignity 2022 PS IDignity | 05C | LMC | \$4,951.65 |
| 2022 | 6 | 4984 | 6792652 | 2022 PS IDignity | 05C | LMC | \$3,663.98 |
| 2022 | 6 | 4984 | 6794628 | 2022 PS IDignity | 05C | LMC | \$3,082.32 |
| 2022 | 6 | 4984 | 6825021 | 2022 PS IDignity | 05C | LMC | \$7,007.41 |
| 2022 | 6 | 4984 | 6825072 | 2022 PS IDignity | 05C | LMC | \$7,163.76 |
| | | | | , | 05C | Matrix Code | \$41,303.91 |
| 2021 | 6 | 4783 | 6712446 | 2021 PS IMPOWER | 05D | LMC | \$8,242.74 |
| 2022 | 6 | 4985 | 6732681 | 2022 PS IMPOWER | 05D | LMC | \$4,079.36 |
| 2022 | 6 | 4985 | 6732685 | 2022 PS IMPOWER | 05D | LMC | \$3,567.79 |
| 2022 | 6 | 4985 | 6769612 | 2022 PS IMPOWER | 05D | LMC | \$2,623.06 |
| 2022 | 6 | 4985 | 6776011 | 2022 PS IMPOWER | 05D | LMC | \$2,609.45 |
| 2022 | 6 | 4985 | 6776013 | 2022 PS IMPOWER | 05D | LMC | \$3,365.60 |
| 2022 | 6 | 4985 | 6792004 | 2022 PS IMPOWER | 05D | LMC | \$4,582.45 |
| 2022 | 6 | 4985 | 6794280 | 2022 PS IMPOWER | 05D | LMC | \$645.78 |
| 2022 | 6 | 4985 | 6794295 | 2022 PS IMPOWER | 05D | LMC | \$2,794.20 |
| 2022 | 6 | 4985 | 6825032 | 2022 PS IMPOWER | 05D | LMC | \$1,733.40 |
| 2024 | | 4770 | 6602607 | 2024 PC A | 05D | Matrix Code | \$34,243.83 |
| 2021 | 6 | 4770 | 6682687 | 2021 PS Aspire Health Partners | 05F | LMC | \$826.88 |
| 2022 2022 | 6 6 | 4974 4974 | 6732718 6733142 | 2022 PS Aspire Health Partners | 05F 05F | LMC LMC | \$12,808.47 |
| 2022 | 6 | 4974 | 6780297 | 2022 PS Aspire Health Partners 2022 PS Aspire Health Partners | 05F | LMC | \$4,044.78 \$13,033.18 |
| 2022 | 6 | 4974 | 6780302 | 2022 PS Aspire Health Partners | 05F | LMC | \$12,583.76 |
| 2022 | 6 | 4974 | 6780306 | 2022 PS Aspire Health Partners | 05F | LMC | \$16,628.54 |
| 2022 | 6 | 4974 | 6792005 | 2022 PS Aspire Health Partners | 05F | LMC | \$898.84 |
| | - | | | | 05F | Matrix Code | \$60,824.45 |
| 2021 | 6 | 4780 | 6715671 | 2021 PS Harbor House of Central Florida | 05G | LMC | \$509.06 |
| 2021 | 6 | 4780 | 6715681 | 2021 PS Harbor House of Central Florida | 05G | LMC | \$3,298.61 |
| 2022 | 6 | 4982 | 6732876 | 2022 PS Harbor House of Central Florida | 05G | LMC | \$1,718.22 |
| 2022 | 6 | 4982 | 6733198 | 2022 PS Harbor House of Central Florida | 05G | LMC | \$3,128.05 |
| 2022 | 6 | 4982 | 6763897 | 2022 PS Harbor House of Central Florida | 05G | LMC | \$4,568.87 |
| 2022 | 6 | 4982 | 6763902 | 2022 PS Harbor House of Central Florida | 05G | LMC | \$3,349.12 |
| 2022 | 6 | 4982 | 6763908 | 2022 PS Harbor House of Central Florida | 05G | LMC | \$3,218.55 |
| 2022 | 6 | 4982 | 6786017 | 2022 PS Harbor House of Central Florida | 05G | LMC | \$3,540.83 |
| 2022 | 6 | 4982 | 6786023 | 2022 PS Harbor House of Central Florida | 05G | LMC | \$3,146.26 |
| 2022 | 6 | 4982 | 6794611 | 2022 PS Harbor House of Central Florida | 05G | LMC | \$5,304.53 |
| 2022 | 6 | 4982 | 6794626 | 2022 PS Harbor House of Central Florida | 05G | LMC _ | \$3,270.09 |
| | _ | | | | 05G | Matrix Code | \$35,052.19 |
| 2021 | 6 | 4778 | 6688885 | 2021 PS First Step Staffing | 05H | LMC | \$2,583.33 |
| 2021 | 6 | 4778 | 6715047 | 2021 PS First Step Staffing | 05H | LMC | \$2,583.33 |
| 2021 | 6 | 4784 | 6714996 | 2021 PS Hispanic Federation | 05H | LMC | \$4,295.70 |
| | | | | | | | |



Program Year 2022

ORANGE COUNTY , FL

DATE: 11-30-23 TIME: 10:54 PAGE: 4

| Plan Year | IDIS Project | IDIS Activity | Voucher Number | Activity Name | Matrix Code | National Objective | Drawn Amount |
|--------------|-----------------|------------------|-------------------|---|----------------|-----------------------|--------------|
| 2021 | 6 | 4784 | 6717827 | 2021 PS Hispanic Federation | 05H | LMC | \$17,638.69 |
| 2021 | 6 | 4784 | 6754434 | 2021 PS Hispanic Federation | 05H | LMC | \$3,388.55 |
| 2022 | 6 | 4978 | 6764374 | 2022 PS Embrace Families Solutions | 05H | LMC | \$2,916.67 |
| 2022 | 6 | 4978 | 6765339 | 2022 PS Embrace Families Solutions | 05H | LMC | \$2,916.67 |
| 2022 | 6 | 4978 | 6769618 | 2022 PS Embrace Families Solutions | 05H | LMC | \$2,916.67 |
| 2022 | 6 | 4978 | 6780449 | 2022 PS Embrace Families Solutions | 05H | LMC | \$2,916.67 |
| 2022 | 6 | 4978 | 6780532 | 2022 PS Embrace Families Solutions | 05H | LMC | \$2,916.67 |
| 2022 | 6 | 4978 | 6791369 | 2022 PS Embrace Families Solutions | 05H | LMC | \$2,916.67 |
| 2022 | 6 | 4978 | 6794615 | 2022 PS Embrace Families Solutions | 05H | LMC | \$2,916.67 |
| 2022 | 6 | 4978 | 6794620 | 2022 PS Embrace Families Solutions | 05H | LMC | \$2,916.67 |
| 2022 | 6 | 4978 | 6833018 | 2022 PS Embrace Families Solutions | 05H | LMC | \$2,916.67 |
| 2022 | 6 | 4978 | 6833019 | 2022 PS Embrace Families Solutions | 05H | LMC | \$2,916.65 |
| 2022 | 6 | 4979 | 6733976 | 2022 PS First Step Staffing | 05H | LMC | \$2,887.50 |
| 2022 | 6 | 4979 | 6774746 | 2022 PS First Step Staffing | 05H | LMC | \$2,887.50 |
| 2022 | 6 | 4979 | 6781600 | 2022 PS First Step Staffing | 05H | LMC | \$2,550.47 |
| 2022 | 6 | 4979 | 6781601 | 2022 PS First Step Staffing | 05H | LMC | \$2,933.05 |
| 2022 | 6 | 4979 | 6781701 | 2022 PS First Step Staffing | 05H | LMC | \$3,060.58 |
| 2022 | 6 | 4979 | 6794787 | 2022 PS First Step Staffing | 05H | LMC | \$2,902.93 |
| 2022 | 6 | 4979 | 6833030 | 2022 PS First Step Staffing | 05H | LMC | \$2,902.93 |
| 2022 | 6 | 4979 | 6833032 | 2022 PS First Step Staffing | 05H | LMC _ | \$2,902.93 |
| | | | | | 05H | Matrix Code | \$82,684.17 |
| 2021 | 6 | 4771 | 6713485 | 2021 PS Boys and Girls Club of Central Florida | 05L | LMC | \$3,131.85 |
| 2021 | 6 | 4771 | 6713487 | 2021 PS Boys and Girls Club of Central Florida | 05L | LMC | \$5,247.18 |
| 2021 | 6 | 4774 | 6715800 | 2021 PS Community Coordinated Care for Children | 05L | LMC | \$21,253.65 |
| 2021 | 6 | 4774 | 6717824 | 2021 PS Community Coordinated Care for Children | 05L | LMC | \$21,246.36 |
| 2022 | 6 | 4975 | 6732632 | 2022 PS Boys and Girls Clubs of Central Florida | 05L | LMC | \$2,431.84 |
| 2022 | 6 | 4975 | 6732633 | 2022 PS Boys and Girls Clubs of Central Florida | 05L | LMC | \$3,246.14 |
| 2022 | 6 | 4975 | 6771110 | 2022 PS Boys and Girls Clubs of Central Florida | 05L | LMC | \$3,044.70 |
| 2022 | 6 | 4975 | 6771113 | 2022 PS Boys and Girls Clubs of Central Florida | 05L | LMC | \$3,299.34 |
| 2022 | 6 | 4975 | 6771115 | 2022 PS Boys and Girls Clubs of Central Florida | 05L | LMC | \$3,150.09 |
| 2022 | 6 | 4975 | 6789698 | 2022 PS Boys and Girls Clubs of Central Florida | 05L | LMC | \$4,798.22 |
| 2022 | 6 | 4975 | 6789701 | 2022 PS Boys and Girls Clubs of Central Florida | 05L | LMC | \$2,866.02 |
| 2022 | 6 | 4975 | 6794705 | 2022 PS Boys and Girls Clubs of Central Florida | 05L | LMC | \$3,190.93 |
| 2022 | 6 | 4975 | 6833006 | 2022 PS Boys and Girls Clubs of Central Florida | 05L | LMC | \$3,338.93 |
| 2022 | 6 | 4975 | 6833007 | 2022 PS Boys and Girls Clubs of Central Florida | 05L | LMC | \$3,064.56 |
| 2022 | 6 | 4977 | 6732634 | 2022 PS Community Coordinated Care for Children | 05L | LMC | \$14,166.67 |
| 2022 | 6 | 4977 | 6733257 | 2022 PS Community Coordinated Care for Children | 05L | LMC | \$12,291.67 |
| 2022 | 6 | 4977 | 6776014 | 2022 PS Community Coordinated Care for Children | 05L | LMC | \$12,291.64 |
| 2022 | 6 | 4977 | 6776020 | 2022 PS Community Coordinated Care for Children | 05L | LMC | \$12,291.66 |
| 2022 | 6 | 4977 | 6776021 | 2022 PS Community Coordinated Care for Children | 05L | LMC | \$12,291.66 |
| 2022 | 6 | 4977 | 6790818 | 2022 PS Community Coordinated Care for Children | 05L | LMC | \$12,291.68 |
| 2022 | 6 | 4977 | 6790824 | 2022 PS Community Coordinated Care for Children | 05L | LMC | \$12,291.66 |
| 2022 | 6 | 4977 | 6794597 | 2022 PS Community Coordinated Care for Children | 05L | LMC | \$12,291.67 |
| 2022 | 6 | 4977 | 6823609 | 2022 PS Community Coordinated Care for Children | 05L | LMC | \$12,500.00 |
| 2022 | 6 | 4977 | 6823617 | 2022 PS Community Coordinated Care for Children | 05L | LMC _ | \$12,291.65 |
| | | | | | 05L | Matrix Code | \$208,309.77 |
| 2021 | 6 | 4781 | 6714685 | 2021 PS Health Care Center for the Homeless | 05M | LMC | \$607.99 |
| 2021 | 6 | 4781 | 6714687 | 2021 PS Health Care Center for the Homeless | 05M | LMC | \$259.78 |
| 2021 | 6 | 4781 | 6714691 | 2021 PS Health Care Center for the Homeless | 05M | LMC | \$278.65 |
| 2021 | 6 | 4781 | 6714698 | 2021 PS Health Care Center for the Homeless | 05M | LMC | \$243.47 |
| 2021 | 6 | 4781 | 6714703 | 2021 PS Health Care Center for the Homeless | 05M | LMC | \$5,120.98 |
| 2022 | 6 | 4983 | 6735469 | 2022 PS Health Care Center for the Homeless | 05M | LMA | \$4,227.35 |
| 2022 | 6 | 4983 | 6771121 | 2022 PS Health Care Center for the Homeless | 05M | LMA | \$4,567.73 |
| 2022 | 6 | 4983 | 6771122 | 2022 PS Health Care Center for the Homeless | 05M | LMA | \$4,527.69 |
| 2022 | 6 | 4983 | 6771123 | 2022 PS Health Care Center for the Homeless | 05M | LMA | \$5,128.93 |
| 2022 | 6 | 4983 | 6781680 | 2022 PS Health Care Center for the Homeless | 05M | LMA | \$5,050.64 |
| 2022 | 6 | 4983 | 6793001 | 2022 PS Health Care Center for the Homeless | 05M | LMA | \$7,316.78 |
| 2022 | 6 | 4983 | 6793023 | 2022 PS Health Care Center for the Homeless | 05M | LMA | \$7,490.23 |
| 2022 | 6 | 4983 | 6794648 | 2022 PS Health Care Center for the Homeless | 05M | LMA | \$11,099.26 |
| 2022 | 6 | 4983 | 6794790 | 2022 PS Health Care Center for the Homeless | 05M | LMA _ | \$3,781.73 |
| | | | | | 05M | Matrix Code | \$59,701.21 |
| 2022 | 6 | 4981 | 6742555 | 2022 PS Grand Avenue - Pathways Drop-In Center | 050 | LMA | \$3,217.34 |
| 2022 | 6 | 4981 | 6766356 | 2022 PS Grand Avenue - Pathways Drop-In Center | 050 | LMA | \$2,198.96 |
| 2022 | 6 | 4981 | 6766404 | 2022 PS Grand Avenue - Pathways Drop-In Center | 050 | LMA | \$3,272.56 |
| 2022 | 6 | 4981 | 6766896 | 2022 PS Grand Avenue - Pathways Drop-In Center | 050 | LMA | \$3,272.56 |
| 2022 | 6 | 4981 | 6786051 | 2022 PS Grand Avenue - Pathways Drop-In Center | 050 | LMA | \$4,919.07 |
| 2022 | 6 | 4981 | 6794563 | 2022 PS Grand Avenue - Pathways Drop-In Center | 050 | LMA | \$2,290.79 |
| 2022 | 6 | 4981 | 6795029 | 2022 PS Grand Avenue - Pathways Drop-In Center | 050 | LMA | \$3,498.63 |
| 2022 | 6 | 4981 | 6825035 | 2022 PS Grand Avenue - Pathways Drop-In Center | 050 | LMA | \$3,425.96 |
| 2022 | 6 | 4981 | 6825037 | 2022 PS Grand Avenue - Pathways Drop-In Center | 050 | LMA | \$3,628.56 |
| | | | | | | | |



IDIS

6

6

6

6

6

6

6

6

6

6

6

6

6

6

6

6

6

6

6

6

6

6

6

7

7

7

7

7

7

7

7

7

7

7

4

4

4

4

4

4

4

5

5

Project

IDIS

4987

4987

4785

4986

4986

4986

4986

4986

4986

4986

4986

4986

4986

4779

4980

4980

4980

4980

4980

4980

4980

4980

4980

4980

4423

4588

4648

4648

4648

4648

4648

4648

4648

4648

4648

4648

4648

4648

4691

4768

5020

5020

5020

5020

5020

5020

5020

5020

5020

5020

5020

5020

5020

5020

5020

5020

5020

5020

5020

5020

5020

5020

5020

5020

4869

4869

Activity

Voucher

Number

6823211

6825029

6825624

6715031

6732688

6766384

6766390

6766397

6780597

6792001

6792002

6794585

6830242

6831025

6751871

6732704

6732711

6766513

6766519

6766958

6781595

6794579

6794581

6825040

6825042

6730822

6711878

6711153

6711165

6715451

6725699

6725701

6736437

6736443

6736453

6736482

6741657

6770120

6770318

6708246

6722195

6767281

6769075

6769665

6769676

6771292

6772711

6773149

6773150

6776633

6778096

6779121

6779136

6779208

6779732

6780065

6784355

6788073

6789361

6800276

6803703

6803724

6803824

6809272

6817061

6706647

6720206

Activity Name

2022 PS JUMP Ministries

2022 PS 1UMP Ministries

2022 PS JUMP Ministries

2022 PS Jewish Family Services of Greater Orlando

2022 PS Tewish Family Services of Greater Orlando

2022 PS Jewish Family Services of Greater Orlando

2022 PS Grand Avenue Economic Dev

2021 Jason & Theresa Weinstein

2022 Pervis and Geraldine Stephens

2022 Pervis and Geraldine Stephens

2022 Melissa Strawbridge-Midv

2020 Dennis Hunter

2021 Lillie Brown

2021 PS Grand Avenue Economic Community Development

2020 CIP Habitat for Humanity Greater Orlando and Osceola County

2020 CIP Habitat for Humanity Greater Orlando and Osceola County

2020 CIP Habitat for Humanity Greater Orlando and Osceola County

2020 CIP Habitat for Humanity Greater Orlando and Osceola County

2020 CIP Habitat for Humanity Greater Orlando and Osceola County

2020 CIP Habitat for Humanity Greater Orlando and Osceola County

2020 CIP Habitat for Humanity Greater Orlando and Osceola County

2020 CIP Habitat for Humanity Greater Orlando and Osceola County

2020 CIP Habitat for Humanity Greater Orlando and Osceola County

2020 CIP Habitat for Humanity Greater Orlando and Osceola County

2020 CIP Habitat for Humanity Greater Orlando and Osceola County

2020 CIP Habitat for Humanity Greater Orlando and Osceola County

2021 CIP Habitat for Humanity Greater Orlando and Osceola County - ROOF

2021 CIP Habitat for Humanity Greater Orlando and Osceola County - ROOF

2021 CIP Habitat for Humanity Greater Orlando and Osceola County - ROOF

2021 CIP Habitat for Humanity Greater Orlando and Osceola County - ROOF

2021 CIP Habitat for Humanity Greater Orlando and Osceola County - ROOF

2021 CIP Habitat for Humanity Greater Orlando and Osceola County - ROOF

2021 CIP Habitat for Humanity Greater Orlando and Osceola County - ROOF

2021 CIP Habitat for Humanity Greater Orlando and Osceola County - ROOF

2021 CIP Habitat for Humanity Greater Orlando and Osceola County - ROOF

2021 CIP Habitat for Humanity Greater Orlando and Osceola County - ROOF

2021 CIP Habitat for Humanity Greater Orlando and Osceola County - ROOF

2021 CIP Habitat for Humanity Greater Orlando and Osceola County - ROOF

2021 CIP Habitat for Humanity Greater Orlando and Osceola County - ROOF

2021 CIP Habitat for Humanity Greater Orlando and Osceola County - ROOF

2021 CIP Habitat for Humanity Greater Orlando and Osceola County - ROOF

2021 CIP Habitat for Humanity Greater Orlando and Osceola County - ROOF

2021 CIP Habitat for Humanity Greater Orlando and Osceola County - ROOF

2021 CIP Habitat for Humanity Greater Orlando and Osceola County - ROOF

2021 CIP Habitat for Humanity Greater Orlando and Osceola County - ROOF

2021 CIP Habitat for Humanity Greater Orlando and Osceola County - ROOF

2021 CIP Habitat for Humanity Greater Orlando and Osceola County - ROOF

2021 CIP Habitat for Humanity Greater Orlando and Osceola County - ROOF

2021 CIP Habitat for Humanity Greater Orlando and Osceola County - ROOF

2021 CIP Habitat for Humanity Greater Orlando and Osceola County - ROOF

Plan

Year

2022

2022

2022

2021

2022

2022

2022

2022

2022

2022

2022

2022

2022

2022

2021

2022

2022

2022

2022

2022

2022

2022

2022

2022

2022

2020

2020

2020

2020

2020

2020

2020

2020

2020

2020

2020

2020

2020

2020

2021

2021

2021

2021

2021

2021

2021

2021

2021

2021

2021

2021

2021

2021

2021

2021

2021

2021

2021

2021

2021

2021

2021

2021

2021

2021

2021

2021

Office of Community Planning and Development U.S. Department of Housing and Urban Development Integrated Disbursement and Information System PR26 - CDBG Financial Summary Report

DATE: 11-30-23 TIME: 10:54 PAGE: 5 Program Year 2022 ORANGE COUNTY, FL Matrix National Objective **Drawn Amount** 050 LMC \$3,396,14 050 IMC \$5,840,00 050 LMC \$4,745.70 050 **Matrix Code** \$43,706.27 2021 PS Jewish Family Services 05Q LMC \$2,210.95

050

05Q

05Q

050

050

05Q

05Q

05Q

050

05Q

05Q

05X

14A

14Δ

14A

IMC

LMC

LMC

LMC

LMC

IMC

LMC

LMC

I MC

LMC

LMC

LMC

LMC

LMC

LMC

IMC

LMC

LMC

IMC

LMC

LMC

LMH

LMH

IMH

LMH

LMH

IMH

LMH

IMH

LMH

LMH

IMH

LMH

LMH

LMH

LMH

IMH

LMH

LMH

LMH

LMH

LMH

LMH

LMH

IMH

LMH

LMH

LMH

LMH

IMH

LMH

LMH

IMH

LMH

LMH

LMH

LMH

IMH

LMH

LMH

IMH

LMH

LMH

Matrix Code

Matrix Code

\$1,850,94

\$4,934.89

\$3,816.66

\$4,512,77

\$4,502.44

\$5,457.35

\$5,028.30

\$4,613.82

\$5,970,73

\$4,661.71

\$6,496.95

\$1,342,71

\$1,170,15

\$3,053.97

\$4,114.59

\$5,942.81

\$4,195.99

\$4,155,27

\$4,008.33

\$3,911.13

\$39,109.55

\$49,920.00

\$8,850.00

\$10,507.20

\$43,260,80

\$55,518.38

\$29,573.50

\$8,389.70

\$41,738.95

\$13,702.15

\$15,598.55

\$22,394.90

\$21,321.30

\$21,321.30

\$14,333.78

\$86,894.00

\$39,750.00

\$94,278,76

\$6,473.91

\$10,230,00

\$21,593.00

\$21,216,80

\$18,132.40

\$22,596.75

\$5,378.06

\$11,990.00

\$4,103.92

\$6,627,53

\$5,357.15

\$4,722.50

\$12,402.50

\$18,041.65

\$16,830.00

\$20,295.55

\$399.04

\$219.49

\$9,028.80

\$7,370.00

\$35,071.30

\$73,000.00

\$78,865.00

\$357.67

\$457.71

\$717.65

\$47,560.56



Program Year 2022 ORANGE COUNTY , FL DATE: 11-30-23 TIME: 10:54 PAGE: 6

| Plan Year | IDIS Project | IDIS Activity | Voucher Number | Activity Name | Matrix Code | National Objective | Drawn Amount |
|--------------|-----------------|------------------|--------------------|---|----------------|-----------------------|----------------------------|
| 2022 | 4 | 4895 | 6693851 | 2022 Paguita Baker | 14A | LMH | \$1,080.00 |
| 2022 | 4 | 4895 | 6726446 | 2022 Paquita Baker | 14A | LMH | \$93,500.00 |
| 2022 | 4 | 4895 | 6752059 | 2022 Paquita Baker | 14A | LMH | \$93,500.00 |
| 2022 | 4 | 4914 | 6693878 | 2022 Hazel Hamilton | 14A | LMH | \$23,775.00 |
| 2022 | 4 | 4928 | 6739597 | 2022 Tammy Taylor | 14A | LMH | \$3,500.00 |
| 2022 | 4 | 4928 | 6752182 | 2022 Tammy Taylor | 14A | LMH | \$70,825.00 |
| 2022 2022 | 4 4 | 4928 4928 | 6765603 6779777 | 2022 Tammy Taylor 2022 Tammy Taylor | 14A | LMH LMH | \$77,745.00 \$1,300.00 |
| 2022 | 4 | 4928 4928 | 6817976 | 2022 Tammy Taylor 2022 Tammy Taylor | 14A 14A | LMH LMH | \$1,300.00 \$6,600.00 |
| 2022 | 4 | 4929 | 6729255 | 2022 Pamela Jones | 14A | LMH | \$55,500.00 |
| 2022 | 4 | 4929 | 6739606 | 2022 Pamela Jones | 14A | LMH | \$3,500.00 |
| 2022 | 4 | 4929 | 6756686 | 2022 Pamela Jones | 14A | LMH | \$90,000.00 |
| 2022 | 4 | 4930 | 6720849 | 2022 Walter Brown | 14A | LMH | \$67,000.00 |
| 2022 | 4 | 4930 | 6739610 | 2022 Walter Brown | 14A | LMH | \$3,500.00 |
| 2022 | 4 | 4930 | 6746736 | 2022 Walter Brown | 14A | LMH | \$74,200.00 |
| 2022 | 4 | 4964 | 6731319 | 2023 David Kearse | 14A | LMH | \$3,500.00 |
| 2022 | 4 | 4964 | 6754786 | 2023 David Kearse | 14A | LMH | \$84,500.00 |
| 2022 | 4 | 4964 | 6777173 | 2023 David Kearse | 14A | LMH | \$119,700.00 |
| 2022 | 4 | 4970 | 6731448 | 2023 Velma Harris | 14A | LMH | \$3,500.00 |
| 2022 | 4 | 4970 | 6751833 | 2023 Velma Harris | 14A | LMH | \$1,300.00 |
| 2022 2022 | 4 4 | 4970 4970 | 6786472 6789506 | 2023 Velma Harris 2023 Velma Harris | 14A 14A | LMH LMH | \$75,000.00 ¢10.810.00 |
| 2022 | 4 | 4970 | 6811676 | 2023 Velma Harris | 14A 14A | LMH | \$10,810.00 \$75,440.00 |
| 2022 | 4 | 4973 | 6745362 | 2023 Isaiah Grant | 14A | LMH | \$1,300.00 |
| 2022 | 4 | 4973 | 6765657 | 2023 Isaiah Grant | 14A | LMH | \$7,000.00 |
| 2022 | 4 | 4973 | 6767572 | 2023 Isaiah Grant | 14A | LMH | \$3,500.00 |
| 2022 | 4 | 4973 | 6810888 | 2023 Isaiah Grant | 14A | LMH | \$63,940.50 |
| 2022 | 4 | 5003 | 6759184 | 2023 Pauline Worthington | 14A | LMH | \$525.00 |
| 2022 | 4 | 5003 | 6766199 | 2023 Pauline Worthington | 14A | LMH | \$3,500.00 |
| 2022 | 4 | 5003 | 6824328 | 2023 Pauline Worthington | 14A | LMH | \$64,970.00 |
| 2022 | 4 | 5004 | 6759377 | 2023 Robert Griffin | 14A | LMH | \$525.00 |
| 2022 | 4 | 5004 | 6817586 | 2023 Robert Griffin | 14A | LMH | \$3,500.00 |
| 2022 | 4 | 5019 | 6752200 | 2023 Patricia Williams | 14A | LMH | \$24,745.00 |
| 2022 | 4 | 5037 | 6767586 | 2023 Dindial and Theresa Kumar | 14A | LMH | \$3,500.00 |
| 2022 | 4 | 5037 | 6799791 | 2023 Dindial and Theresa Kumar | 14A | LMH | \$71,208.00 |
| 2022 | 4 2 | 5037 | 6818698 6817577 | 2023 Dindial and Theresa Kumar | 14A | LMH | \$71,208.00 |
| 2023 2023 | 2 | 5057 5058 | 6817539 | 2023 Shannon Allen 2023 Dorothy Touzalin | 14A 14A | LMH LMH | \$3,500.00 \$3,500.00 |
| 2023 | 2 | 5059 | 6817615 | 2023 Deborah Hamilton | 14A | LMH | \$3,500.00 |
| 2023 | 2 | 5060 | 6824350 | 2023 Myrtle Connor | 14A | LMH | \$1,300.00 |
| | | | | | 14A | Matrix Code | \$2,358,610.50 |
| 2021 | 5 | 4714 | 6722245 | 2021 Housing Rehabilitation Administration | 14H | LMH | \$282.96 |
| 2022 | 5 | 4961 | 6714905 | 2022 Housing Rehabilitation Administration | 14H | LMH | \$8,076.50 |
| 2022 | 5 | 4961 | 6715739 | 2022 Housing Rehabilitation Administration | 14H | LMH | \$8,428.68 |
| 2022 | 5 | 4961 | 6716480 | 2022 Housing Rehabilitation Administration | 14H | LMH | \$388.70 |
| 2022 | 5 | 4961 | 6721597 | 2022 Housing Rehabilitation Administration | 14H | LMH | \$321.92 |
| 2022 | 5 | 4961 | 6721640 | 2022 Housing Rehabilitation Administration | 14H | LMH | \$321.92 |
| 2022 | 5 | 4961 | 6722415 | 2022 Housing Rehabilitation Administration | 14H | LMH | \$77.23 |
| 2022 | 5 | 4961 | 6726533 | 2022 Housing Rehabilitation Administration | 14H | LMH | \$271.26 |
| 2022 | 5 5 | 4961 | 6727672 | 2022 Housing Rehabilitation Administration | 14H | LMH | \$321.92 |
| 2022 2022 | 5 5 | 4961 4961 | 6727691 6728796 | 2022 Housing Rehabilitation Administration | 14H 14H | LMH LMH | \$20.00 \$439.00 |
| 2022 | 5 | 4961 | 6731626 | 2022 Housing Rehabilitation Administration 2022 Housing Rehabilitation Administration | 14H | LMH | \$12,123.36 |
| 2022 | 5 | 4961 | 6733358 | 2022 Housing Rehabilitation Administration | 14H | LMH | \$184.75 |
| 2022 | 5 | 4961 | 6734605 | 2022 Housing Rehabilitation Administration | 14H | LMH | \$20,100.00 |
| 2022 | 5 | 4961 | 6734608 | 2022 Housing Rehabilitation Administration | 14H | LMH | \$1,487.38 |
| 2022 | 5 | 4961 | 6738267 | 2022 Housing Rehabilitation Administration | 14H | LMH | \$8,137.42 |
| 2022 | 5 | 4961 | 6738806 | 2022 Housing Rehabilitation Administration | 14H | LMH | \$450.00 |
| 2022 | 5 | 4961 | 6738988 | 2022 Housing Rehabilitation Administration | 14H | LMH | \$30.29 |
| 2022 | 5 | 4961 | 6740368 | 2022 Housing Rehabilitation Administration | 14H | LMH | \$72.19 |
| 2022 | 5 | 4961 | 6740514 | 2022 Housing Rehabilitation Administration | 14H | LMH | \$12,454.00 |
| 2022 | 5 | 4961 | 6741304 | 2022 Housing Rehabilitation Administration | 14H | LMH | \$20.00 |
| 2022 | 5 | 4961 | 6743417 | 2022 Housing Rehabilitation Administration | 14H | LMH | \$800.11 |
| 2022 | 5 | 4961 | 6746031 | 2022 Housing Rehabilitation Administration | 14H | LMH | \$8,846.30 |
| 2022 | 5 | 4961 | 6746450 | 2022 Housing Rehabilitation Administration | 14H | LMH | \$144.40 |
| 2022 | 5 | 4961 | 6747656 | 2022 Housing Rehabilitation Administration | 14H | LMH | \$241.62 |
| 2022 2022 | 5 5 | 4961 4961 | 6747660 6748516 | 2022 Housing Rehabilitation Administration | 14H 14H | LMH LMH | \$40.27 \$8.608.13 |
| 2022 | 5 5 | 4961 | 6748839 | 2022 Housing Rehabilitation Administration 2022 Housing Rehabilitation Administration | 14H 14H | LMH LMH | \$8,608.13 \$82.25 |
| 2022 | 5 | 4961 | 6748973 | 2022 Housing Rehabilitation Administration | 14H | LMH | \$7,456.08 |
| 2022 | 5 | 4961 | 6754267 | 2022 Housing Rehabilitation Administration | 14H | LMH | \$9,890.57 |
| | | | | | | | 1-7 |



DATE: 11-30-23 TIME: 10:54 PAGE: 7

Program Year 2022 ORANGE COUNTY , FL

| Plan Year | IDIS Project | IDIS Activity | Voucher Number | Activity Name | Matrix Code | National Objective | Drawn Amount |
|--------------|-----------------|------------------|-------------------|--|----------------|-----------------------|----------------|
| 2022 | 5 | 4961 | 6755448 | 2022 Housing Rehabilitation Administration | 14H | LMH | \$11,573.00 |
| 2022 | 5 | 4961 | 6756930 | 2022 Housing Rehabilitation Administration | 14H | LMH | \$10,648.64 |
| 2022 | 5 | 4961 | 6757328 | 2022 Housing Rehabilitation Administration | 14H | LMH | \$135.52 |
| 2022 | 5 | 4961 | 6758757 | 2022 Housing Rehabilitation Administration | 14H | LMH | \$306.67 |
| 2022 | 5 | 4961 | 6765185 | 2022 Housing Rehabilitation Administration | 14H | LMH | \$10,084.09 |
| 2022 | 5 | 4961 | 6765210 | 2022 Housing Rehabilitation Administration | 14H | LMH | \$7,808.29 |
| 2022 | 5 | 4961 | 6768641 | 2022 Housing Rehabilitation Administration | 14H | LMH | \$33.00 |
| 2022 | 5 | 4961 | 6768974 | 2022 Housing Rehabilitation Administration | 14H | LMH | \$60.21 |
| 2022 | 5 | 4961 | 6768979 | 2022 Housing Rehabilitation Administration | 14H | LMH | \$88.30 |
| 2022 | 5 | 4961 | 6772263 | 2022 Housing Rehabilitation Administration | 14H | LMH | \$10.00 |
| 2022 | 5 | 4961 | 6773522 | 2022 Housing Rehabilitation Administration | 14H | LMH | \$282.74 |
| 2022 | 5 | 4961 | 6774104 | 2022 Housing Rehabilitation Administration | 14H | LMH | \$2,721.77 |
| 2022 | 5 | 4961 | 6774223 | 2022 Housing Rehabilitation Administration | 14H | LMH | \$83.79 |
| 2022 | 5 | 4961 | 6774793 | 2022 Housing Rehabilitation Administration | 14H | LMH | \$22.13 |
| 2022 | 5 | 4961 | 6778113 | 2022 Housing Rehabilitation Administration | 14H | LMH | \$9,891.15 |
| 2022 | 5 | 4961 | 6779082 | 2022 Housing Rehabilitation Administration | 14H | LMH | \$281.75 |
| 2022 | 5 | 4961 | 6779217 | 2022 Housing Rehabilitation Administration | 14H | LMH | \$440.00 |
| 2022 | 5 | 4961 | 6780538 | 2022 Housing Rehabilitation Administration | 14H | LMH | \$57.82 |
| 2022 | 5 | 4961 | 6780914 | 2022 Housing Rehabilitation Administration | 14H | LMH | \$12,229.37 |
| 2022 | 5 | 4961 | 6784223 | 2022 Housing Rehabilitation Administration | 14H | LMH | \$11,354.60 |
| 2022 | 5 | 4961 | 6785189 | 2022 Housing Rehabilitation Administration | 14H | LMH | \$281.89 |
| 2022 | 5 | 4961 | 6785386 | 2022 Housing Rehabilitation Administration | 14H | LMH | \$159.00 |
| 2022 | 5 | 4961 | 6785988 | 2022 Housing Rehabilitation Administration | 14H | LMH | \$185.33 |
| 2022 | 5 | 4961 | 6787393 | 2022 Housing Rehabilitation Administration | 14H | LMH | \$61.76 |
| 2022 | 5 | 4961 | 6789577 | 2022 Housing Rehabilitation Administration | 14H | LMH | \$10,839.41 |
| 2022 | 5 | 4961 | 6790432 | 2022 Housing Rehabilitation Administration | 14H | LMH | \$4,150.00 |
| 2022 | 5 | 4961 | 6791149 | 2022 Housing Rehabilitation Administration | 14H | LMH | \$12,394.48 |
| 2022 | 5 | 4961 | 6792007 | 2022 Housing Rehabilitation Administration | 14H | LMH | \$10,279.12 |
| 2022 | 5 | 4961 | 6792600 | 2022 Housing Rehabilitation Administration | 14H | LMH | \$11,703.49 |
| 2022 | 5 | 4961 | 6793642 | 2022 Housing Rehabilitation Administration | 14H | LMH | \$315.16 |
| 2022 | 5 | 4961 | 6793897 | 2022 Housing Rehabilitation Administration | 14H | LMH | \$13,331.29 |
| 2022 | 5 | 4961 | 6794175 | 2022 Housing Rehabilitation Administration | 14H | LMH | \$281.75 |
| 2022 | 5 | 4961 | 6796044 | 2022 Housing Rehabilitation Administration | 14H | LMH | \$13,994.68 |
| 2022 | 5 | 4961 | 6797550 | 2022 Housing Rehabilitation Administration | 14H | LMH | \$207.36 |
| 2022 | 5 | 4961 | 6800703 | 2022 Housing Rehabilitation Administration | 14H | LMH | \$36.80 |
| 2022 | 5 | 4961 | 6802128 | 2022 Housing Rehabilitation Administration | 14H | LMH | \$14,847.04 |
| 2022 | 5 | 4961 | 6802189 | 2022 Housing Rehabilitation Administration | 14H | LMH | \$244.22 |
| 2022 | 5 | 4961 | 6802784 | 2022 Housing Rehabilitation Administration | 14H | LMH | \$281.68 |
| 2022 | 5 | 4961 | 6803192 | 2022 Housing Rehabilitation Administration | 14H | LMH | \$4,089.73 |
| 2022 | 5 | 4961 | 6807059 | 2022 Housing Rehabilitation Administration | 14H | LMH | \$14,078.19 |
| 2022 | 5 | 4961 | 6809469 | 2022 Housing Rehabilitation Administration | 14H | LMH | \$12.99 |
| 2022 | 5 | 4961 | 6812969 | 2022 Housing Rehabilitation Administration | 14H | LMH | \$12,944.84 |
| 2022 | 5 | 4961 | 6813217 | 2022 Housing Rehabilitation Administration | 14H | LMH | \$119.00 |
| 2022 | 5 | 4961 | 6813802 | 2022 Housing Rehabilitation Administration | 14H | LMH | \$3,334.79 |
| 2022 | 5 | 4961 | 6814662 | 2022 Housing Rehabilitation Administration | 14H | LMH | \$33.00 |
| 2022 | 5 | 4961 | 6815709 | 2022 Housing Rehabilitation Administration | 14H | LMH | \$281.68 |
| 2022 | 5 | 4961 | 6818163 | 2022 Housing Rehabilitation Administration | 14H | LMH | \$207.43 |
| 2022 | 5 | 4961 | 6819991 | 2022 Housing Rehabilitation Administration | 14H | LMH | \$15,325.43 |
| 2022 | 5 | 4961 | 6820415 | 2022 Housing Rehabilitation Administration | 14H | LMH | \$14,189.60 |
| 2022 | 5 | 4961 | 6822771 | 2022 Housing Rehabilitation Administration | 14H | LMH | \$25.86 |
| 2022 | 5 | 4961 | 6822855 | 2022 Housing Rehabilitation Administration | 14H | LMH | \$40.83 |
| 2022 | 5 | 4961 | 6824205 | 2022 Housing Rehabilitation Administration | 14H | LMH | \$578.00 |
| 2022 | 5 | 4961 | 6824947 | 2022 Housing Rehabilitation Administration | 14H | LMH | \$282.39 |
| 2022 | 5 | 4961 | 6826752 | 2022 Housing Rehabilitation Administration | 14H | LMH | \$13.41 |
| 2022 | 5 | 4961 | 6827030 | 2022 Housing Rehabilitation Administration | 14H | LMH | \$309.04 |
| 2047 | - | 2022 | 672622 | 2047 CDDC II | 14H | Matrix Code | \$347,692.72 |
| 2017 | 5 | 3832 | 6729326 | 2017 CDBG Housing Lead-Base/Hazard/Abate | 14I | LMH | \$1,387.56 |
| 2017 | 5 | 3832 | 6750657 | 2017 CDBG Housing Lead-Base/Hazard/Abate | 14I | LMH | \$1,147.84 |
| 2017 | 5 | 3832 | 6763184 | 2017 CDBG Housing Lead-Base/Hazard/Abate | 14I | LMH | \$573.92 |
| 2017 | 5 | 3832 | 6796322 | 2017 CDBG Housing Lead-Base/Hazard/Abate | 14I | LMH | \$1,293.08 |
| 2017 | 5 | 3832 | 6824032 | 2017 CDBG Housing Lead-Base/Hazard/Abate | 14I | LMH | \$1,053.36 |
| | | | | | 14I | Matrix Code_ | \$5,455.76 |
| Total | | | | | | | \$4,116,153.45 |



DATE: TIME: PAGE: 11-30-23 10:54 8

Program Year 2022 ORANGE COUNTY , FL

| Plan Year | IDIS Project | IDIS Activity | Voucher Number | Activity to prevent, prepare fo to | or, and Activity Name | Grant Number | Fund Type | Matrix Code | National Objective | |
|--------------|-----------------|------------------|--------------------|------------------------------------|--|----------------------------|--------------|----------------|-----------------------|--------------------------|
| 2024 | | 4772 | 6754600 | Coronavir | | D04110400000 | ENI | | 1110 | Drawn Amount |
| 2021 2021 | 6 6 | 4773 4773 | 6751690 6751821 | No No | 2021 PS Coalition for the Homeless of Central FI 2021 PS Coalition for the Homeless of Central FI | B21UC120003 B21UC120003 | EN EN | 03T 03T | LMC LMC | \$4,140.50 \$3,962.40 |
| 2021 | 6 | 4773 | 6759214 | No | 2021 PS Coalition for the Homeless of Central FI | B21UC120003 | EN | 03T | LMC | \$4,842.39 |
| 2021 | 6 | 4776 | 6725150 | No | 2021 PS Covenant House | B21UC120003 | EN | 03T | LMC | \$923.45 |
| 2021 | 6 | 4776 | 6730060 | No | 2021 PS Covenant House | B21UC120003 | EN | 03T | LMC | \$5,335.91 |
| 2021 | 6 | 4790 | 6717764 | No | 2021 PS The Lifeboat Project | B21UC120003 | EN | 03T | LMC | \$4,003.14 |
| 2021 | 6 | 4790 | 6717765 | No | 2021 PS The Lifeboat Project | B21UC120003 | EN | 03T | LMC | \$2,668.76 |
| 2021 | 6 | 4790 | 6717823 | No | 2021 PS The Lifeboat Project | B21UC120003 | EN | 03T | LMC | \$2,478.82 |
| 2021 | 6 | 4790 | 6734366 | No | 2021 PS The Lifeboat Project | B21UC120003 | EN | 03T | LMC | \$2,775.34 |
| | | | | | | | | 03T | Matrix Code | \$31,130.71 |
| 2021 | 6 | 4789 | 6718531 | No | 2021 PS Seniors First | B21UC120003 | EN | 05A | LMC | \$7,256.86 |
| 2022 | 6 | 4991 | 6745032 | No | 2022 PS Seniors First | B22UC120003 | PI | 05A | LMC | \$5,577.19 |
| 2022 | 6 | 4991 | 6776026 | No | 2022 PS Seniors First | B22UC120003 | EN | 05A | LMC | \$7,782.82 |
| 2022 | 6 | 4991 | 6776029 | No | 2022 PS Seniors First | B22UC120003 | EN | 05A | LMC | \$9,358.27 |
| 2022 | 6 | 4991 | 6781650 | No | 2022 PS Seniors First | B22UC120003 | EN | 05A | LMC | \$7,006.52 |
| 2022 | 6 | 4991 | 6785976 | No | 2022 PS Seniors First | B22UC120003 | EN | 05A | LMC | \$12,717.57 |
| 2022 | 6 | 4991 | 6785981 | No | 2022 PS Seniors First | B22UC120003 | EN | 05A | LMC | \$7,500.08 |
| 2022 | 6 | 4991 | 6785991 | No | 2022 PS Seniors First | B22UC120003 | EN | 05A | LMC | \$11,611.01 |
| 2022 | 6 | 4991 | 6795026 | No | 2022 PS Seniors First | B22UC120003 | EN | 05A | LMC | \$12,525.90 |
| 2022 | 6 | 4991 | 6827884 | No | 2022 PS Seniors First | B22UC120003 | EN | 05A | LMC | \$14,876.07 |
| | | | | | | | | 05A | Matrix Code | \$96,212.29 |
| 2021 | 6 | 4772 | 6718606 | No | 2021 PS Center for Independent Living | B21UC120003 | EN | 05B | LMC | \$2,989.42 |
| 2021 | 6 | 4772 | 6719535 | No | 2021 PS Center for Independent Living | B21UC120003 | EN | 05B | LMC | \$3,755.06 |
| 2021 | 6 | 4786 | 6713403 | No | 2021 PS Life Concepts (dba QUEST) | B21UC120003 | PI | 05B | LMC | \$4,449.32 |
| 2021 | 6 | 4786 | 6717768 | No | 2021 PS Life Concepts (dba QUEST) | B21UC120003 | EN | 05B | LMC | \$6,673.97 |
| 2021 | 6 | 4786 | 6717770 | No | 2021 PS Life Concepts (dba QUEST) | B21UC120003 | EN | 05B | LMC | \$2,065.71 |
| 2021 | 6 | 4788 | 6725155 | No | 2021 PS Primrose Center | B21UC120003 | EN | 05B | LMC | \$5,721.35 |
| 2021 | 6 | 4788 | 6753392 | No | 2021 PS Primrose Center | B21UC120003 | EN | 05B | LMC | \$1,692.00 |
| 2022 | 6 | 4976 | 6733885 | Yes | 2022 PS Center for Independent Living | B22UC120003 | EN | 05B | LMC | \$3,424.59 |
| 2022 | 6 | 4976 | 6776004 | Yes | 2022 PS Center for Independent Living | B22UC120003 | EN | 05B | LMC | \$2,731.02 |
| 2022 | 6 | 4976 | 6780699 | Yes | 2022 PS Center for Independent Living | B22UC120003 | EN | 05B | LMC | \$3,304.71 |
| 2022 | 6 | 4976 | 6781169 | Yes | 2022 PS Center for Independent Living | B22UC120003 | EN | 05B | LMC | \$3,369.96 |
| 2022 | 6 | 4976 | 6781180 | Yes | 2022 PS Center for Independent Living | B22UC120003 | EN | 05B | LMC | \$3,627.16 |
| 2022 | 6 | 4976 | 6790368 | Yes | 2022 PS Center for Independent Living | B22UC120003 | EN | 05B | LMC | \$3,170.89 |
| 2022 | 6 | 4976 | 6790370 | Yes | 2022 PS Center for Independent Living | B22UC120003 | EN | 05B | LMC | \$3,849.68 |
| 2022 | 6 | 4976 | 6790371 | Yes | 2022 PS Center for Independent Living | B22UC120003 | EN | 05B | LMC | \$3,856.57 |
| 2022 | 6 | 4976 | 6833026 | Yes | 2022 PS Center for Independent Living | B22UC120003 | EN | 05B | LMC | \$3,375.29 |
| 2022 | 6 | 4976 | 6833028 | Yes | 2022 PS Center for Independent Living | B22UC120003 | EN | 05B | LMC | \$2,353.99 |
| 2022 | 6 | 4988 | 6732740 | No | 2022 PS Life Concepts - QUEST | B22UC120003 | EN | 05B | LMC | \$2,383.56 |
| 2022 | 6 | 4988 | 6732786 | No | 2022 PS Life Concepts - QUEST | B22UC120003 | EN | 05B | LMC | \$4,449.32 |
| 2022 | 6 | 4988 | 6780316 | No | 2022 PS Life Concepts - QUEST | B22UC120003 | PI | 05B | LMC | \$4,449.32 |
| 2022 | 6 | 4988 | 6780317 | No | 2022 PS Life Concepts - QUEST | B22UC120003 | EN | 05B | LMC | \$2,986.30 |
| 2022 | 6 | 4988 | 6780317 | No | 2022 PS Life Concepts - QUEST | B22UC120003 | PI | 05B | LMC | \$1,463.02 |
| 2022 | 6 | 4988 | 6789609 | No | 2022 PS Life Concepts - QUEST | B22UC120003 | EN | 05B | LMC | \$4,449.32 |
| 2022 | 6 | 4988 | 6789637 | No | 2022 PS Life Concepts - QUEST | B22UC120003 | EN | 05B | LMC | \$6,647.44 |
| 2022 | 6 | 4989 | 6758597 | No | 2022 PS Lighthouse Central Florida | B22UC120003 | EN | 05B | LMC | \$912.63 |
| 2022 | 6 | 4989 | 6758736 | No | 2022 PS Lighthouse Central Florida | B22UC120003 | EN | 05B | LMC | \$2,743.37 |
| 2022 | 6 | 4989 | 6781597 | No | 2022 PS Lighthouse Central Florida | B22UC120003 | EN | 05B | LMC | \$3,895.56 |
| 2022 | 6 | 4989 | 6781599 | No | 2022 PS Lighthouse Central Florida | B22UC120003 | EN | 05B | LMC | \$3,803.79 |
| 2022 | 6 | 4989 | 6786032 | No | 2022 PS Lighthouse Central Florida | B22UC120003 | EN | 05B | LMC | \$2,935.11 |
| 2022 | 6 | 4989 | 6794228 | No | 2022 PS Lighthouse Central Florida | B22UC120003 | EN | 05B | LMC | \$2,949.43 |
| 2022 | 6 | 4989 | 6794264 | No | 2022 PS Lighthouse Central Florida | B22UC120003 | EN | 05B | LMC | \$4,604.05 |
| 2022 | 6 | 4989 | 6794847 | No | 2022 PS Lighthouse Central Florida | B22UC120003 | EN | 05B | LMC | \$3,227.28 |
| 2022 | 6 | 4990 | 6748872 | No | 2022 PS Primrose Center | B22UC120003 | PI | 05B | LMC | \$1,489.43 |
| 2022 | 6 | 4990 | 6748880 | No | 2022 PS Primrose Center | B22UC120003 | PI | 05B | LMC | \$3,462.08 |
| 2022 | 6 | 4990 | 6748888 | No | 2022 PS Primrose Center | B22UC120003 | EN | 05B | LMC | \$641.36 |
| 2022 | 6 | 4990 | 6748888 | No | 2022 PS Primrose Center | B22UC120003 | PI | 05B | LMC | \$4,513.84 |
| 2022 | 6 | 4990 | 6748898 | No | 2022 PS Primrose Center | B22UC120003 | EN | 05B | LMC | \$3,604.00 |
| 2022 | 6 | 4990 | 6781696 | No | 2022 PS Primrose Center | B22UC120003 | EN | 05B | LMC | \$3,416.54 |
| 2022 | 6 | 4990 | 6789646 | No | 2022 PS Primrose Center | B22UC120003 | EN | 05B | LMC | \$3,416.54 |
| 2022 | 6 | 4990 | 6789647 | No | 2022 PS Primrose Center | B22UC120003 | EN | 05B | LMC | \$3,416.55 |
| 2022 | 6 | 4990 | 6789648 | No | 2022 PS Primrose Center | B22UC120003 | EN | 05B | LMC | \$3,416.54 |
| | | | | | | | | 05B | Matrix Code | \$139,687.07 |
| 2021 | 6 | 4782 | 6714553 | No | 2021 PS iDignity | B21UC120003 | EN | 05C | LMC | \$1,027.65 |
| 2021 | 6 | 4782 | 6714553 | No | 2021 PS iDignity | B21UC120003 | PI | 05C | LMC | \$2,744.43 |
| 2021 | 6 | 4782 | 6716007 | No | 2021 PS iDignity | B21UC120003 | EN | 05C | LMC | \$2,895.28 |
| 2022 | 6 | 4984 | 6732679 | No | 2022 PS IDignity | B22UC120003 | EN | 05C | LMC | \$1,748.60 |
| 2022 | 6 | 4984 | 6732680 | No | 2022 PS IDignity | B22UC120003 | EN | 05C | LMC | \$1,651.06 |



Activity to

Office of Community Planning and Development
U.S. Department of Housing and Urban Development
Integrated Disbursement and Information System
PR26 - CDBG Financial Summary Report

Program Year 2022
ORANGE COUNTY , FL

DATE: 11-30-23 TIME: 10:54 PAGE: 9

| | | | | Activity to prevent, | | | | | | |
|--------------|---------|--------------|--------------------|-------------------------|---|--------------|----------|------------|-------------|---------------------------|
| Plan | IDIS | IDIS | Voucher | prepare for, | , Activity Name | Grant Number | Fund | Matrix | National | |
| Year | Project | Activity | Number | and respond | a Activity Nume | Grant Hambon | Type | Code | Objective | |
| | | | | Coronavirus | 3 | | | | | Drawn Amount |
| 2022 | 6 | 4984 | 6758863 | No | 2022 PS IDignity | B22UC120003 | EN | 05C | LMC | \$720.60 |
| 2022 | 6 | 4984 | 6758879 | No | 2022 PS IDignity | B22UC120003 | EN | 05C | LMC | \$1,197.21 |
| 2022 | 6 | 4984 | 6769634 | No | 2022 PS IDignity | B22UC120003 | EN | 05C | LMC | \$3,449.96 |
| 2022 | 6 | 4984 | 6791330 | No | 2022 PS IDignity | B22UC120003 | EN | 05C | LMC | \$4,951.65 |
| 2022 | 6 | 4984 | 6792652 | No | 2022 PS IDignity | B22UC120003 | EN | 05C | LMC | \$3,663.98 |
| 2022 | 6 | 4984 | 6794628 | No | 2022 PS IDignity | B22UC120003 | EN | 05C | LMC | \$3,082.32 |
| 2022 | 6 | 4984 | 6825021 | No | 2022 PS IDignity | B22UC120003 | EN | 05C | LMC | \$7,007.41 |
| 2022 | 6 | 4984 | 6825072 | No | 2022 PS IDignity | B22UC120003 | EN | 05C | LMC _ | \$7,163.76 |
| | | | | | | | | 05C | Matrix Code | \$41,303.91 |
| 2021 | 6 | 4783 | 6712446 | No | 2021 PS IMPOWER | B21UC120003 | EN | 05D | LMC | \$8,242.74 |
| 2022 | 6 | 4985 | 6732681 | No | 2022 PS IMPOWER | B22UC120003 | EN | 05D | LMC | \$4,079.36 |
| 2022 | 6 | 4985 | 6732685 | No | 2022 PS IMPOWER | B22UC120003 | EN | 05D | LMC | \$3,567.79 |
| 2022 | 6 | 4985 | 6769612 | No | 2022 PS IMPOWER | B22UC120003 | EN | 05D | LMC | \$2,623.06 |
| 2022 | 6 | 4985 | 6776011 | No | 2022 PS IMPOWER | B22UC120003 | EN | 05D | LMC | \$2,609.45 |
| 2022 | 6 | 4985 | 6776013 | No | 2022 PS IMPOWER | B22UC120003 | EN | 05D | LMC | \$3,365.60 |
| 2022 | 6 | 4985 | 6792004 | No | 2022 PS IMPOWER | B22UC120003 | EN | 05D | LMC | \$4,582.45 |
| 2022 | 6 | 4985 | 6794280 | No | 2022 PS IMPOWER | B22UC120003 | EN | 05D | LMC | \$645.78 |
| 2022 | 6 | 4985 | 6794295 | No | 2022 PS IMPOWER | B22UC120003 | EN | 05D | LMC | \$2,794.20 |
| 2022 | 6 | 4985 | 6825032 | No | 2022 PS IMPOWER | B22UC120003 | EN | 05D | LMC _ | \$1,733.40 |
| | | | | | | | | 05D | Matrix Code | \$34,243.83 |
| 2021 | 6 | 4770 | 6682687 | No | 2021 PS Aspire Health Partners | B21UC120003 | PI | 05F | LMC | \$826.88 |
| 2022 | 6 | 4974 | 6732718 | No | 2022 PS Aspire Health Partners | B22UC120003 | EN | 05F | LMC | \$12,808.47 |
| 2022 | 6 | 4974 | 6733142 | No | 2022 PS Aspire Health Partners | B22UC120003 | EN | 05F | LMC | \$4,044.78 |
| 2022 | 6 | 4974 | 6780297 | No | 2022 PS Aspire Health Partners | B22UC120003 | PI | 05F | LMC | \$13,033.18 |
| 2022 | 6 | 4974 | 6780302 | No | 2022 PS Aspire Health Partners | B22UC120003 | PI | 05F | LMC | \$12,583.76 |
| 2022 | 6 | 4974 | 6780306 | No | 2022 PS Aspire Health Partners | B22UC120003 | PI | 05F | LMC | \$16,628.54 |
| 2022 | 6 | 4974 | 6792005 | No | 2022 PS Aspire Health Partners | B22UC120003 | EN | 05F | LMC | \$898.84 |
| | | | | | | | | 05F | Matrix Code | \$60,824.45 |
| 2021 | 6 | 4780 | 6715671 | No | 2021 PS Harbor House of Central Florida | B21UC120003 | EN | 05G | LMC | \$509.06 |
| 2021 | 6 | 4780 | 6715681 | No | 2021 PS Harbor House of Central Florida | B21UC120003 | EN | 05G | LMC | \$3,298.61 |
| 2022 | 6 | 4982 | 6732876 | No | 2022 PS Harbor House of Central Florida | B22UC120003 | EN | 05G | LMC | \$1,718.22 |
| 2022 | 6 | 4982 | 6733198 | No | 2022 PS Harbor House of Central Florida | B22UC120003 | EN | 05G | LMC | \$3,128.05 |
| 2022 | 6 | 4982 | 6763897 | No | 2022 PS Harbor House of Central Florida | B22UC120003 | EN | 05G | LMC | \$4,568.87 |
| 2022 | 6 | 4982 | 6763902 | No | 2022 PS Harbor House of Central Florida | B22UC120003 | EN | 05G | LMC | \$3,349.12 |
| 2022 | 6 | 4982 | 6763908 | No | 2022 PS Harbor House of Central Florida | B22UC120003 | EN | 05G | LMC | \$3,218.55 |
| 2022 | 6 | 4982 | 6786017 | No | 2022 PS Harbor House of Central Florida | B22UC120003 | EN | 05G | LMC | \$3,540.83 |
| 2022 | 6 | 4982 | 6786023 | No | 2022 PS Harbor House of Central Florida | B22UC120003 | EN | 05G | LMC | \$3,146.26 |
| 2022 | 6 | 4982 | 6794611 | No | 2022 PS Harbor House of Central Florida | B22UC120003 | EN | 05G | LMC | \$5,304.53 |
| 2022 | 6 | 4982 | 6794626 | No | 2022 PS Harbor House of Central Florida | B22UC120003 | EN | 05G | LMC | \$3,270.09 |
| | | | | | | | | 05G | Matrix Code | \$35,052.19 |
| 2021 | 6 | 4778 | 6688885 | No | 2021 PS First Step Staffing | B21UC120003 | PI | 05H | LMC | \$2,583.33 |
| 2021 | 6 | 4778 | 6715047 | No | 2021 PS First Step Staffing | B21UC120003 | EN | 05H | LMC | \$2,583.33 |
| 2021 | 6 | 4784 | 6714996 | No | 2021 PS Hispanic Federation | B21UC120003 | EN | 05H | LMC | \$4,295.70 |
| 2021 | 6 | 4784 | 6717827 | No | 2021 PS Hispanic Federation | B21UC120003 | EN | 05H | LMC | \$17,638.69 |
| 2021 | 6 | 4784 | 6754434 | No | 2021 PS Hispanic Federation | B21UC120003 | EN | 05H | LMC | \$3,388.55 |
| 2022 | 6 | 4978 | 6764374 | No | 2022 PS Embrace Families Solutions | B22UC120003 | EN | 05H | LMC | \$2,916.67 |
| 2022 | 6 | 4978 | 6765339 | No | 2022 PS Embrace Families Solutions | B22UC120003 | EN | 05H | LMC | \$2,916.67 |
| 2022 | 6 | 4978 | 6769618 | No | 2022 PS Embrace Families Solutions | B22UC120003 | EN | 05H | LMC | \$2,916.67 |
| 2022 | 6 | 4978 | 6780449 | No | 2022 PS Embrace Families Solutions | B22UC120003 | EN | 05H | LMC | \$2,916.67 |
| 2022 | 6 | 4978 | 6780532 | No | 2022 PS Embrace Families Solutions | B22UC120003 | EN | 05H | LMC | \$2,916.67 |
| 2022 | 6 | 4978 | 6791369 | No | 2022 PS Embrace Families Solutions | B22UC120003 | EN | 05H | LMC | \$2,916.67 |
| 2022 | 6 | 4978 | 6794615 | No | 2022 PS Embrace Families Solutions | B22UC120003 | EN | 05H | LMC | \$2,916.67 |
| 2022 | 6 | 4978 | 6794620 | No | 2022 PS Embrace Families Solutions | B22UC120003 | EN | 05H | LMC | \$2,916.67 |
| 2022 | 6 | 4978 | 6833018 | No | 2022 PS Embrace Families Solutions | B22UC120003 | EN | 05H | LMC | \$2,916.67 |
| 2022 | 6 | 4978 | 6833019 | No | 2022 PS Embrace Families Solutions | B22UC120003 | EN | 05H | LMC | \$2,916.65 |
| 2022 | 6 | 4979 | 6733976 | No | 2022 PS First Step Staffing | B22UC120003 | EN | 05H | LMC | \$2,887.50 |
| 2022 | 6 | 4979 | 6774746 | No | 2022 PS First Step Staffing | B22UC120003 | EN | 05H | LMC | \$2,887.50 |
| 2022 | 6 | 4979 | 6781600 | No | 2022 PS First Step Staffing | B22UC120003 | EN | 05H | LMC | \$2,550.47 |
| 2022 | 6 | 4979 | 6781601 | No | 2022 PS First Step Staffing | B22UC120003 | EN | 05H | LMC | \$2,933.05 |
| 2022 | 6 | 4979 | 6781701 | No | 2022 PS First Step Staffing | B22UC120003 | EN | 05H | LMC | \$3,060.58 |
| 2022 | 6 | 4979 | 6794787 | No | 2022 PS First Step Staffing | B22UC120003 | EN | 05H | LMC | \$2,902.93 |
| | 6 | | | No | | B22UC120003 | EN | | LMC | \$2,902.93 |
| 2022 2022 | 6 | 4979 4979 | 6833030 6833032 | No | 2022 PS First Step Staffing | B22UC120003 | EN | 05H 05H | LMC | \$2,902.93 |
| 2022 | U | オフ/ブ | 0033032 | 140 | 2022 PS First Step Staffing | D2200120003 | LIN | | _ | |
| 2024 | | 4771 | 6712405 | No | 2021 PC Para and Cida Club CC 151 1 | P04110400000 | DI | 05H | Matrix Code | \$82,684.17 |
| 2021 | 6 | 4771 | 6713485 | No No | 2021 PS Boys and Girls Club of Central Florida | B21UC120003 | PI | 05L | LMC | \$3,131.85 |
| 2021 | 6 | 4771 | 6713487 | No No | 2021 PS Boys and Girls Club of Central Florida | B21UC120003 | PI EN | 05L | LMC | \$5,247.18 \$31.353.65 |
| 2021 | 6 | 4774 | 6715800 | No | 2021 PS Community Coordinated Care for Children | B21UC120003 | EN | 05L | LMC | \$21,253.65 |
| | | | | | | | | | | |



DATE:

TIME:

PAGE:

11-30-23

10:54

10

26 - CDBG Financial Summary Program Year 2022 ORANGE COUNTY , FL

| | | | | Activity to | | | | | | |
|--------------|-----------------|------------------|--------------------|--|--|----------------------------|--------------|--------------------|-----------------------|---------------------------------|
| Plan Year | IDIS Project | IDIS Activity | Voucher Number | prevent, prepare for, and respon | d Activity Name | Grant Number | Fund Type | Matrix Code | National Objective | |
| | • | • | | to Coronavirus | ± | | | | - | Drawn Amount |
| 2021 | 6 | 4774 | 6717824 | No | 2021 PS Community Coordinated Care for Children | B21UC120003 | EN | 05L | LMC | \$21,246.36 |
| 2022 | 6 | 4975 | 6732632 | No | 2022 PS Boys and Girls Clubs of Central Florida | B22UC120003 | EN | 05L | LMC | \$2,431.84 |
| 2022 | 6 | 4975 | 6732633 | No | 2022 PS Boys and Girls Clubs of Central Florida | B22UC120003 | EN | 05L | LMC | \$3,246.14 |
| 2022 | 6 | 4975 | 6771110 | No | 2022 PS Boys and Girls Clubs of Central Florida | B22UC120003 | EN | 05L | LMC | \$3,044.70 |
| 2022 | 6 | 4975 | 6771113 | No | 2022 PS Boys and Girls Clubs of Central Florida | B22UC120003 | EN | 05L | LMC | \$3,299.34 |
| 2022 | 6 | 4975 | 6771115 | No | 2022 PS Boys and Girls Clubs of Central Florida | B22UC120003 | EN | 05L | LMC | \$3,150.09 |
| 2022 | 6 | 4975 | 6789698 | No | 2022 PS Boys and Girls Clubs of Central Florida | B22UC120003 | EN | 05L | LMC | \$4,798.22 |
| 2022 | 6 | 4975 | 6789701 | No | 2022 PS Boys and Girls Clubs of Central Florida | B22UC120003 | EN | 05L | LMC | \$2,866.02 |
| 2022 2022 | 6 6 | 4975 4075 | 6794705 6833006 | No No | 2022 PS Boys and Girls Clubs of Central Florida | B22UC120003 B22UC120003 | EN EN | 05L 05L | LMC LMC | \$3,190.93 \$3,338.93 |
| 2022 | 6 | 4975 4975 | 6833007 | No | 2022 PS Boys and Girls Clubs of Central Florida 2022 PS Boys and Girls Clubs of Central Florida | B22UC120003 | EN | 05L | LMC | \$3,064.56 |
| 2022 | 6 | 4977 | 6732634 | No | 2022 PS Community Coordinated Care for Children | B22UC120003 | EN | 05L | LMC | \$14,166.67 |
| 2022 | 6 | 4977 | 6733257 | No | 2022 PS Community Coordinated Care for Children | B22UC120003 | EN | 05L | LMC | \$12,291.67 |
| 2022 | 6 | 4977 | 6776014 | No | 2022 PS Community Coordinated Care for Children | B22UC120003 | EN | 05L | LMC | \$12,291.64 |
| 2022 | 6 | 4977 | 6776020 | No | 2022 PS Community Coordinated Care for Children | B22UC120003 | EN | 05L | LMC | \$12,291.66 |
| 2022 | 6 | 4977 | 6776021 | No | 2022 PS Community Coordinated Care for Children | B22UC120003 | EN | 05L | LMC | \$12,291.66 |
| 2022 | 6 | 4977 | 6790818 | No | 2022 PS Community Coordinated Care for Children | B22UC120003 | EN | 05L | LMC | \$12,291.68 |
| 2022 | 6 | 4977 | 6790824 | No | 2022 PS Community Coordinated Care for Children | B22UC120003 | EN | 05L | LMC | \$12,291.66 |
| 2022 | 6 | 4977 | 6794597 | No | 2022 PS Community Coordinated Care for Children | B22UC120003 | EN | 05L | LMC | \$12,291.67 |
| 2022 | 6 | 4977 | 6823609 | No | 2022 PS Community Coordinated Care for Children | B22UC120003 | EN | 05L | LMC | \$12,500.00 |
| 2022 | 6 | 4977 | 6823617 | No | 2022 PS Community Coordinated Care for Children | B22UC120003 | EN | 05L 05L | LMC Matrix Code | \$12,291.65 |
| 2021 | 6 | 4781 | 6714685 | No | 2021 PS Health Care Center for the Homeless | B21UC120003 | EN | 05L 05M | LMC | \$208,309.77 \$607.99 |
| 2021 | 6 | 4781 | 6714687 | No | 2021 PS Health Care Center for the Homeless | B21UC120003 | EN | 05M | LMC | \$259.78 |
| 2021 | 6 | 4781 | 6714691 | No | 2021 PS Health Care Center for the Homeless | B21UC120003 | EN | 05M | LMC | \$278.65 |
| 2021 | 6 | 4781 | 6714698 | No | 2021 PS Health Care Center for the Homeless | B21UC120003 | EN | 05M | LMC | \$243.47 |
| 2021 | 6 | 4781 | 6714703 | No | 2021 PS Health Care Center for the Homeless | B21UC120003 | EN | 05M | LMC | \$5,120.98 |
| 2022 | 6 | 4983 | 6735469 | No | 2022 PS Health Care Center for the Homeless | B22UC120003 | EN | 05M | LMA | \$4,227.35 |
| 2022 | 6 | 4983 | 6771121 | No | 2022 PS Health Care Center for the Homeless | B22UC120003 | EN | 05M | LMA | \$4,567.73 |
| 2022 | 6 | 4983 | 6771122 | No | 2022 PS Health Care Center for the Homeless | B22UC120003 | EN | 05M | LMA | \$4,527.69 |
| 2022 | 6 | 4983 | 6771123 | No | 2022 PS Health Care Center for the Homeless | B22UC120003 | EN | 05M | LMA | \$5,128.93 |
| 2022 | 6 | 4983 | 6781680 | No No | 2022 PS Health Care Center for the Homeless | B22UC120003 | EN | 05M | LMA | \$5,050.64 |
| 2022 2022 | 6 6 | 4983 4983 | 6793001 6793023 | No No | 2022 PS Health Care Center for the Homeless 2022 PS Health Care Center for the Homeless | B22UC120003 B22UC120003 | EN EN | 05M 05M | LMA LMA | \$7,316.78 \$7,490.23 |
| 2022 | 6 | 4983 | 6794648 | No | 2022 PS Health Care Center for the Homeless | B22UC120003 | EN | 05M | LMA | \$11,099.26 |
| 2022 | 6 | 4983 | 6794790 | No | 2022 PS Health Care Center for the Homeless | B22UC120003 | EN | 05M | LMA | \$3,781.73 |
| 2022 | Ü | 1505 | 0751750 | | 2022 13 Health care center for the Homeless | | | 05M | Matrix Code | \$59,701.21 |
| 2022 | 6 | 4981 | 6742555 | No | 2022 PS Grand Avenue - Pathways Drop-In Center | B22UC120003 | EN | 050 | LMA | \$3,217.34 |
| 2022 | 6 | 4981 | 6766356 | No | 2022 PS Grand Avenue - Pathways Drop-In Center | B22UC120003 | EN | 050 | LMA | \$2,198.96 |
| 2022 | 6 | 4981 | 6766404 | No | 2022 PS Grand Avenue - Pathways Drop-In Center | B22UC120003 | EN | 050 | LMA | \$3,272.56 |
| 2022 | 6 | 4981 | 6766896 | No | 2022 PS Grand Avenue - Pathways Drop-In Center | B22UC120003 | EN | 050 | LMA | \$3,272.56 |
| 2022 | 6 | 4981 | 6786051 | No | 2022 PS Grand Avenue - Pathways Drop-In Center | B22UC120003 | EN | 050 | LMA | \$4,919.07 |
| 2022 | 6 | 4981 | 6794563 | No | 2022 PS Grand Avenue - Pathways Drop-In Center | B22UC120003 | EN | 050 | LMA | \$2,290.79 |
| 2022 | 6 | 4981 | 6795029 | No | 2022 PS Grand Avenue - Pathways Drop-In Center | B22UC120003 | EN | 050 | LMA | \$3,498.63 |
| 2022 | 6 | 4981 | 6825035 | No No | 2022 PS Grand Avenue - Pathways Drop-In Center | B22UC120003 B22UC120003 | EN EN | 050 | LMA | \$3,425.96 \$3,628.56 |
| 2022 2022 | 6 6 | 4981 4987 | 6825037 6823211 | No | 2022 PS Grand Avenue - Pathways Drop-In Center 2022 PS JUMP Ministries | B22UC120003 | EN | 05O 05O | LMA LMC | \$3,396.14 |
| 2022 | 6 | 4987 | 6825029 | No | 2022 PS JUMP Ministries | B22UC120003 | EN | 050 | LMC | \$5,840.00 |
| 2022 | 6 | 4987 | 6825624 | No | 2022 PS JUMP Ministries | B22UC120003 | EN | 050 | LMC | \$4,745.70 |
| | | | | | | | | 050 | Matrix Code | \$43,706.27 |
| 2021 | 6 | 4785 | 6715031 | No | 2021 PS Jewish Family Services | B21UC120003 | EN | 05Q | LMC | \$2,210.95 |
| 2022 | 6 | 4986 | 6732688 | No | 2022 PS Jewish Family Services of Greater Orlando | B22UC120003 | EN | 05Q | LMC | \$1,850.94 |
| 2022 | 6 | 4986 | 6766384 | No | 2022 PS Jewish Family Services of Greater Orlando | B22UC120003 | EN | 05Q | LMC | \$4,934.89 |
| 2022 | 6 | 4986 | 6766390 | No | 2022 PS Jewish Family Services of Greater Orlando | B22UC120003 | EN | 05Q | LMC | \$3,816.66 |
| 2022 | 6 | 4986 | 6766397 | No | 2022 PS Jewish Family Services of Greater Orlando | B22UC120003 | EN | 05Q | LMC | \$4,512.77 |
| 2022 | 6 | 4986 | 6780597 | No | 2022 PS Jewish Family Services of Greater Orlando | B22UC120003 | EN | 05Q | LMC | \$4,502.44 |
| 2022 | 6 | 4986 | 6792001 | No | 2022 PS Jewish Family Services of Greater Orlando | B22UC120003 | EN | 05Q | LMC | \$5,457.35 |
| 2022 | 6 | 4986 | 6792002 | No No | 2022 PS Jewish Family Services of Greater Orlando | B22UC120003 | EN | 05Q | LMC | \$5,028.30 |
| 2022 2022 | 6 6 | 4986 4986 | 6794585 6830242 | No No | 2022 PS Jewish Family Services of Greater Orlando 2022 PS Jewish Family Services of Greater Orlando | B22UC120003 B22UC120003 | EN EN | 05Q 05Q | LMC LMC | \$4,613.82 \$5,970.73 |
| 2022 | 6 | 4986 | 6831025 | No | 2022 PS Jewish Family Services of Greater Orlando | B22UC120003 | EN | 05Q 05Q | LMC | \$4,661.71 |
| 2022 | O | 1500 | 0031023 | | 2022 1 3 Jewish Fulling Services of Greater Orlando | 22200120000 | | 05Q | Matrix Code | \$47,560.56 |
| 2021 | 6 | 4779 | 6751871 | No | 2021 PS Grand Avenue Economic Community Development | B21UC120003 | EN | 05 Q 05X | LMC | \$6,496.95 |
| 2021 | 6 | 4980 | 6732704 | No | 2022 PS Grand Avenue Economic Dev | B22UC120003 | EN | 05X 05X | LMC | \$1,342.71 |
| 2022 | 6 | 4980 | 6732711 | No | 2022 PS Grand Avenue Economic Dev | B22UC120003 | EN | 05X | LMC | \$717.65 |
| 2022 | 6 | 4980 | 6766513 | No | 2022 PS Grand Avenue Economic Dev | B22UC120003 | EN | 05X | LMC | \$1,170.15 |
| 2022 | 6 | 4980 | 6766519 | No | 2022 PS Grand Avenue Economic Dev | B22UC120003 | EN | 05X | LMC | \$3,053.97 |
| | | | | | | | | | | |



DATE: TIME: PAGE: 11-30-23 10:54 11

Program Year 2022 ORANGE COUNTY , FL

| Plan Year | IDIS Project | IDIS Activity | Voucher Number | Activity to prevent, prepare fo and response to Coronavir | or, and Activity Name | Grant Number | Fund Type | Matrix Code | National Objective | Drawn Amount |
|--------------|-----------------|------------------|-------------------|---|--|--------------|--------------|----------------|-----------------------|--------------|
| 2022 | 6 | 4980 | 6766958 | No | 2022 PS Grand Avenue Economic Dev | B22UC120003 | EN | 05X | LMC | \$4,114.59 |
| 2022 | 6 | 4980 | 6781595 | No | 2022 PS Grand Avenue Economic Dev | B22UC120003 | EN | 05X | LMC | \$5,942.81 |
| 2022 | 6 | 4980 | 6794579 | No | 2022 PS Grand Avenue Economic Dev | B22UC120003 | EN | 05X | LMC | \$4,195.99 |
| 2022 | 6 | 4980 | 6794581 | No | 2022 PS Grand Avenue Economic Dev | B22UC120003 | EN | 05X | LMC | \$4,155.27 |
| 2022 | 6 | 4980 | 6825040 | No | 2022 PS Grand Avenue Economic Dev | B22UC120003 | EN | 05X | LMC | \$4,008.33 |
| 2022 | 6 | 4980 | 6825042 | No | 2022 PS Grand Avenue Economic Dev | B22UC120003 | EN | 05X | LMC | \$3,911.13 |
| | | | | | | | | 05X | Matrix Code | \$39,109.55 |
| | | | | No | Activity to prevent, prepare for, and respond to Coronavirus | | | | _ | \$886,462.12 |
| | | | | Yes | Activity to prevent, prepare for, and respond to Coronavirus | | | | _ | \$33,063.86 |
| Total | | | | | | | | | _ | \$919,525.98 |

LINE 37 DETAIL: ACTIVITIES INCLUDED IN THE COMPUTATION OF LINE 37

| Year | IDIS Project | IDIS Activity | Voucher Number | Activity Name | Matrix Code | National Objective | Drawn Amount |
|------|-----------------|------------------|-------------------|--------------------------|----------------|-----------------------|--------------|
| 2021 | 7 | 4695 | 6692587 | 2021 CDBG Administration | 21A | | \$0.85 |
| 2021 | 7 | 4695 | 6722245 | 2021 CDBG Administration | 21A | | \$80.56 |
| 2022 | 7 | 4958 | 6714169 | 2022 CDBG Administration | 21A | | \$5,006.26 |
| 2022 | 7 | 4958 | 6714905 | 2022 CDBG Administration | 21A | | \$43,266.85 |
| 2022 | 7 | 4958 | 6715739 | 2022 CDBG Administration | 21A | | \$40,827.77 |
| 2022 | 7 | 4958 | 6716480 | 2022 CDBG Administration | 21A | | \$2.49 |
| 2022 | 7 | 4958 | 6716837 | 2022 CDBG Administration | 21A | | \$8,258.25 |
| 2022 | 7 | 4958 | 6717564 | 2022 CDBG Administration | 21A | | \$75.00 |
| 2022 | 7 | 4958 | 6717569 | 2022 CDBG Administration | 21A | | \$62.93 |
| 2022 | 7 | 4958 | 6718780 | 2022 CDBG Administration | 21A | | \$31.25 |
| 2022 | 7 | 4958 | 6719414 | 2022 CDBG Administration | 21A | | \$245.30 |
| 2022 | 7 | 4958 | 6719466 | 2022 CDBG Administration | 21A | | \$17.31 |
| 2022 | 7 | 4958 | 6719685 | 2022 CDBG Administration | 21A | | \$308.75 |
| 2022 | 7 | 4958 | 6720268 | 2022 CDBG Administration | 21A | | \$808.54 |
| 2022 | 7 | 4958 | 6721597 | 2022 CDBG Administration | 21A | | \$80.48 |
| 2022 | 7 | 4958 | 6721640 | 2022 CDBG Administration | 21A | | \$80.48 |
| 2022 | 7 | 4958 | 6722352 | 2022 CDBG Administration | 21A | | \$688.26 |
| 2022 | 7 | 4958 | 6722415 | 2022 CDBG Administration | 21A | | \$1.50 |
| 2022 | 7 | 4958 | 6722460 | 2022 CDBG Administration | 21A | | \$76.07 |
| 2022 | 7 | 4958 | 6723119 | 2022 CDBG Administration | 21A | | \$120.78 |
| 2022 | 7 | 4958 | 6723131 | 2022 CDBG Administration | 21A | | \$101.65 |
| 2022 | 7 | 4958 | 6723226 | 2022 CDBG Administration | 21A | | \$105.57 |
| 2022 | 7 | 4958 | 6723615 | 2022 CDBG Administration | 21A | | \$345.65 |
| 2022 | 7 | 4958 | 6723628 | 2022 CDBG Administration | 21A | | \$53.94 |
| 2022 | 7 | 4958 | 6723632 | 2022 CDBG Administration | 21A | | \$11.52 |
| 2022 | 7 | 4958 | 6723633 | 2022 CDBG Administration | 21A | | \$691.30 |
| 2022 | 7 | 4958 | 6724057 | 2022 CDBG Administration | 21A | | \$105.80 |
| 2022 | 7 | 4958 | 6724224 | 2022 CDBG Administration | 21A | | \$98.42 |
| 2022 | 7 | 4958 | 6724539 | 2022 CDBG Administration | 21A | | \$180.02 |
| 2022 | 7 | 4958 | 6724545 | 2022 CDBG Administration | 21A | | \$512.90 |
| 2022 | 7 | 4958 | 6724652 | 2022 CDBG Administration | 21A | | \$340.08 |
| 2022 | 7 | 4958 | 6724757 | 2022 CDBG Administration | 21A | | \$5,006.26 |
| 2022 | 7 | 4958 | 6724885 | 2022 CDBG Administration | 21A | | \$303.34 |
| 2022 | 7 | 4958 | 6724945 | 2022 CDBG Administration | 21A | | \$33.45 |
| 2022 | 7 | 4958 | 6725126 | 2022 CDBG Administration | 21A | | \$256.68 |
| 2022 | 7 | 4958 | 6725147 | 2022 CDBG Administration | 21A | | \$335.90 |
| 2022 | 7 | 4958 | 6725246 | 2022 CDBG Administration | 21A | | \$156.10 |
| 2022 | 7 | 4958 | 6725282 | 2022 CDBG Administration | 21A | | \$33.45 |
| 2022 | 7 | 4958 | 6725369 | 2022 CDBG Administration | 21A | | \$607.68 |
| 2022 | 7 | 4958 | 6725728 | 2022 CDBG Administration | 21A | | \$75.93 |
| 2022 | 7 | 4958 | 6726031 | 2022 CDBG Administration | 21A | | \$219.00 |
| 2022 | 7 | 4958 | 6726533 | 2022 CDBG Administration | 21A | | \$647.76 |
| 2022 | 7 | 4958 | 6727108 | 2022 CDBG Administration | 21A | | \$189.55 |
| 2022 | 7 | 4958 | 6727133 | 2022 CDBG Administration | 21A | | \$237.94 |
| 2022 | 7 | 4958 | 6727138 | 2022 CDBG Administration | 21A | | \$78.05 |
| 2022 | 7 | 4958 | 6727153 | 2022 CDBG Administration | 21A | | \$367.95 |
| 2022 | 7 | 4958 | 6727672 | 2022 CDBG Administration | 21A | | \$80.48 |
| 2022 | 7 | 4958 | 6727731 | 2022 CDBG Administration | 21A | | \$511.94 |
| 2022 | 7 | 4958 | 6727790 | 2022 CDBG Administration | 21A | | \$351.23 |
| 2022 | 7 | 4958 | 6727889 | 2022 CDBG Administration | 21A | | \$156.10 |
| 2022 | 7 | 4958 | 6727992 | 2022 CDBG Administration | 21A | | \$200.70 |
| | 7 | 4958 | 6728048 | 2022 CDBG Administration | 21A | | \$362.38 |
| 2022 | | | 0, 200 10 | 2022 0550 . ta | | | Ψ002.00 |



DATE: TIME: PAGE: 11-30-23 10:54 12

ORANGE COUNTY , FL

| 2022 2022 | _ | | Number | Activity Name | Code | Objective | Drawn Amount |
|--------------|-------------|----------------------|--------------------|---|-------------------|-----------|--|
| 2022 | 7 | 4958 | 6728143 | 2022 CDBG Administration | 21A | | \$156.10 |
| | 7 | 4958 | 6728865 | 2022 CDBG Administration | 21A | | \$191.33 |
| | 7 | 4958 | 6728983 | 2022 CDBG Administration | 21A | | \$444.43 |
| | 7 | 4958 | 6729007 | 2022 CDBG Administration | 21A | | \$111.80 |
| | 7 | 4958 | 6729774 | 2022 CDBG Administration | 21A | | \$530.06 |
| | 7 7 | 4958 4958 | 6730545 6731626 | 2022 CDBG Administration 2022 CDBG Administration | 21A 21A | | \$256.45 \$51,456.11 |
| | 7 | 4958 | 6732429 | 2022 CDBG Administration | 21A 21A | | \$71.22 |
| 2022 | 7 | 4958 | 6733056 | 2022 CDBG Administration | 21A | | \$278.54 |
| | 7 | 4958 | 6733358 | 2022 CDBG Administration | 21A | | \$13.59 |
| 2022 | 7 | 4958 | 6733682 | 2022 CDBG Administration | 21A | | \$344.49 |
| 2022 | 7 | 4958 | 6734568 | 2022 CDBG Administration | 21A | | \$66.89 |
| 2022 | 7 | 4958 | 6734593 | 2022 CDBG Administration | 21A | | \$877.41 |
| 2022 | 7 | 4958 | 6734603 | 2022 CDBG Administration | 21A | | \$248.60 |
| | 7 | 4958 | 6734608 | 2022 CDBG Administration | 21A | | \$719.85 |
| | 7 | 4958 | 6734624 | 2022 CDBG Administration | 21A | | \$5,006.26 |
| | 7 7 | 4958 4958 | 6735254 | 2022 CDBG Administration | 21A | | \$135.28 \$5,006.26 |
| 2022 2022 | 7 | 4958 | 6735443 6735648 | 2022 CDBG Administration 2022 CDBG Administration | 21A 21A | | \$11,000.00 |
| | 7 | 4958 | 6738267 | 2022 CDBG Administration | 21A 21A | | \$44,227.15 |
| | 7 | 4958 | 6738291 | 2022 CDBG Administration | 21A | | \$7.19 |
| | 7 | 4958 | 6738700 | 2022 CDBG Administration | 21A | | \$4,908.10 |
| 2022 | 7 | 4958 | 6738701 | 2022 CDBG Administration | 21A | | \$5,006.26 |
| 2022 | 7 | 4958 | 6738806 | 2022 CDBG Administration | 21A | | \$1,090.47 |
| 2022 | 7 | 4958 | 6739119 | 2022 CDBG Administration | 21A | | \$2,790.00 |
| | 7 | 4958 | 6739351 | 2022 CDBG Administration | 21A | | \$284.00 |
| | 7 | 4958 | 6740231 | 2022 CDBG Administration | 21A | | \$6.68 |
| | 7 | 4958 | 6740514 | 2022 CDBG Administration | 21A | | \$911.00 |
| | 7 7 | 4958 | 6740640 6740737 | 2022 CDBG Administration | 21A | | \$564.16 \$429.27 |
| | 7 | 4958 4958 | 6740761 | 2022 CDBG Administration 2022 CDBG Administration | 21A 21A | | \$345.65 |
| | 7 | 4958 | 6742863 | 2022 CDBG Administration | 21A | | \$117.08 |
| | 7 | 4958 | 6743013 | 2022 CDBG Administration | 21A | | \$404.97 |
| | 7 | 4958 | 6743238 | 2022 CDBG Administration | 21A | | \$172.88 |
| 2022 | 7 | 4958 | 6744136 | 2022 CDBG Administration | 21A | | \$315.59 |
| 2022 | 7 | 4958 | 6744951 | 2022 CDBG Administration | 21A | | \$211.60 |
| | 7 | 4958 | 6746031 | 2022 CDBG Administration | 21A | | \$53,361.96 |
| | 7 | 4958 | 6746450 | 2022 CDBG Administration | 21A | | \$651.72 |
| | 7 | 4958 | 6746841 | 2022 CDBG Administration | 21A | | \$5,006.26 |
| | 7 | 4958 | 6747656 | 2022 CDBG Administration | 21A | | \$80.54 |
| 2022 2022 | 7 7 | 4958 4958 | 6747724 6747804 | 2022 CDBG Administration 2022 CDBG Administration | 21A 21A | | \$39.02 \$172.82 |
| | 7 | 4958 | 6747919 | 2022 CDBG Administration | 21A 21A | | \$183.98 |
| | 7 | 4958 | 6748516 | 2022 CDBG Administration | 21A | | \$47,315.46 |
| | 7 | 4958 | 6748973 | 2022 CDBG Administration | 21A | | \$44,096.75 |
| | 7 | 4958 | 6749381 | 2022 CDBG Administration | 21A | | \$167.25 |
| 2022 | 7 | 4958 | 6749594 | 2022 CDBG Administration | 21A | | \$65.77 |
| 2022 | 7 | 4958 | 6751044 | 2022 CDBG Administration | 21A | | \$429.27 |
| | 7 | 4958 | 6751917 | 2022 CDBG Administration | 21A | | \$1,764.00 |
| | 7 | 4958 | 6752634 | 2022 CDBG Administration | 21A | | \$617.28 |
| | 7 | 4958 | 6754267 | 2022 CDBG Administration | 21A | | \$46,051.30 |
| | 7 | 4958 | 6755448 | 2022 CDBG Administration | 21A | | \$40,131.89 \$41,226.80 |
| | 7 7 | 4958 4958 | 6756930 6757328 | 2022 CDBG Administration 2022 CDBG Administration | 21A 21A | | \$1,152.60 |
| | 7 | 4958 | 6757329 | 2022 CDBG Administration | 21A 21A | | \$52.03 |
| | 7 | 4958 | 6757480 | 2022 CDBG Administration | 21A | | \$3,640.50 |
| | 7 | 4958 | 6757489 | 2022 CDBG Administration | 21A | | \$66.89 |
| | 7 | 4958 | 6758283 | 2022 CDBG Administration | 21A | | \$1,350.00 |
| 2022 | 7 | 4958 | 6758400 | 2022 CDBG Administration | 21A | | \$5,006.26 |
| 2022 | 7 | 4958 | 6759697 | 2022 CDBG Administration | 21A | | \$1,297.00 |
| | 7 | 4958 | 6762435 | 2022 CDBG Administration | 21A | | \$356.80 |
| | 7 | 4958 | 6762735 | 2022 CDBG Administration | 21A | | \$446.00 |
| | 7 | 4958 | 6762983 | 2022 CDBG Administration | 21A | | \$413.00 |
| | 7 | 4958 | 6764451 | 2022 CDBG Administration | 21A | | \$776.47 \$3,430.00 |
| | 7 7 | 4958 4958 | 6764579 6764606 | 2022 CDBG Administration | 21A 21A | | \$3,430.00 \$446.00 |
| 2022 | 7 | 4958 4958 | 6764606 6764641 | 2022 CDBG Administration 2022 CDBG Administration | 21A 21A | | \$356.80 |
| 2022 | , | | | 2022 CDBG Administration | | | |
| | 7 | 4958 | 0/05/104 | | | | יות חתונה |
| 2022 | 7 7 | 4958 4958 | 6765064 6765185 | | 21A 21A | | \$156.50 \$25,915.87 |
| 2022 2022 | 7 7 7 | 4958 4958 4958 | 6765185 6765210 | 2022 CDBG Administration 2022 CDBG Administration | 21A 21A 21A | | \$156.50 \$25,915.87 \$25,464.74 |



DATE: TIME: PAGE: 11-30-23 10:54 13

ORANGE COUNTY , FL

| Plan Year | IDIS Project | IDIS Activity | Voucher Number | Activity Name | Matrix Code | National Objective | Drawn Amount |
|--------------|-----------------|------------------|--------------------|---|----------------|-----------------------|---------------------|
| 2022 | 7 | 4958 | 6766266 | 2022 CDBG Administration | 21A | | \$139.38 |
| 2022 | 7 | 4958 | 6766278 | 2022 CDBG Administration | 21A | | \$16.60 |
| 2022 | 7 | 4958 | 6766617 | 2022 CDBG Administration | 21A | | \$78.05 |
| 2022 | 7 | 4958 | 6767319 | 2022 CDBG Administration | 21A | | \$529.83 |
| 2022 | 7 | 4958 | 6768928 | 2022 CDBG Administration | 21A | | \$58.09 |
| 2022 | 7 | 4958 | 6769477 | 2022 CDBG Administration | 21A | | \$267.60 |
| 2022 | 7 | 4958 | 6770562 | 2022 CDBG Administration | 21A | | \$1,699.79 |
| 2022 | 7 | 4958 | 6770592 | 2022 CDBG Administration | 21A | | \$305.68 |
| 2022 | 7 | 4958 | 6770883 | 2022 CDBG Administration | 21A | | \$3,825.00 |
| 2022 | 7 | 4958 | 6771232 | 2022 CDBG Administration | 21A | | \$5,006.26 |
| 2022 | 7 | 4958 | 6771494 | 2022 CDBG Administration | 21A | | \$247.80 |
| 2022 | 7 | 4958 | 6772648 | 2022 CDBG Administration | 21A | | \$262.02 |
| 2022 | 7 7 | 4958 | 6772682 | 2022 CDBG Administration | 21A | | \$446.00 \$80.50 |
| 2022 | , 7 | 4958 4958 | 6773522 | 2022 CDBG Administration | 21A | | \$356.80 |
| 2022 2022 | 7 | 4958 | 6773786 6774048 | 2022 CDBG Administration 2022 CDBG Administration | 21A 21A | | \$4,320.00 |
| 2022 | 7 | 4958 | 6774067 | 2022 CDBG Administration | 21A 21A | | \$450.00 |
| 2022 | 7 | 4958 | 6774069 | 2022 CDBG Administration | 21A 21A | | \$375.45 |
| 2022 | 7 | 4958 | 6776069 | 2022 CDBG Administration | 21A | | \$312.20 |
| 2022 | 7 | 4958 | 6776389 | 2022 CDBG Administration | 21A | | \$815.68 |
| 2022 | 7 | 4958 | 6776674 | 2022 CDBG Administration | 21A | | \$637.56 |
| 2022 | 7 | 4958 | 6776704 | 2022 CDBG Administration | 21A | | \$660.80 |
| 2022 | 7 | 4958 | 6778113 | 2022 CDBG Administration | 21A | | \$43,741.86 |
| 2022 | 7 | 4958 | 6779065 | 2022 CDBG Administration | 21A | | \$256.45 |
| 2022 | 7 | 4958 | 6779074 | 2022 CDBG Administration | 21A | | \$340.07 |
| 2022 | 7 | 4958 | 6779082 | 2022 CDBG Administration | 21A | | \$80.50 |
| 2022 | 7 | 4958 | 6780914 | 2022 CDBG Administration | 21A | | \$38,181.16 |
| 2022 | 7 | 4958 | 6781424 | 2022 CDBG Administration | 21A | | \$5.76 |
| 2022 | 7 | 4958 | 6781825 | 2022 CDBG Administration | 21A | | \$5,006.26 |
| 2022 | 7 | 4958 | 6784223 | 2022 CDBG Administration | 21A | | \$42,149.25 |
| 2022 | 7 | 4958 | 6784704 | 2022 CDBG Administration | 21A | | \$440.42 |
| 2022 | 7 | 4958 | 6784738 | 2022 CDBG Administration | 21A | | \$446.00 |
| 2022 | 7 | 4958 | 6784845 | 2022 CDBG Administration | 21A | | \$495.60 |
| 2022 | 7 | 4958 | 6785189 | 2022 CDBG Administration | 21A | | \$80.54 |
| 2022 | 7 | 4958 | 6785832 | 2022 CDBG Administration | 21A | | \$165.20 |
| 2022 | 7 | 4958 | 6785988 | 2022 CDBG Administration | 21A | | \$26.08 |
| 2022 | 7 | 4958 | 6787121 | 2022 CDBG Administration | 21A | | \$47.78 |
| 2022 | 7 | 4958 | 6787148 | 2022 CDBG Administration | 21A | | \$7,371.20 |
| 2022 | 7 | 4958 | 6787393 | 2022 CDBG Administration | 21A | | \$264.00 |
| 2022 | 7 | 4958 | 6787510 | 2022 CDBG Administration | 21A | | \$826.00 |
| 2022 | 7 | 4958 | 6788979 | 2022 CDBG Administration | 21A | | \$637.91 |
| 2022 | 7 | 4958 | 6788999 | 2022 CDBG Administration | 21A | | \$446.00 |
| 2022 | 7 | 4958 | 6789577 | 2022 CDBG Administration | 21A | | \$40,807.13 |
| 2022 | 7 | 4958 | 6789610 | 2022 CDBG Administration | 21A | | \$826.00 |
| 2022 | 7 | 4958 | 6789728 | 2022 CDBG Administration | 21A | | \$10.00 |
| 2022 | 7 | 4958 | 6790846 | 2022 CDBG Administration | 21A | | \$362.37 |
| 2022 | 7 | 4958 | 6791149 | 2022 CDBG Administration | 21A | | \$44,088.83 |
| 2022 | 7 | 4958 | 6791299 | 2022 CDBG Administration | 21A | | \$495.60 |
| 2022 | 7 | 4958 | 6792007 | 2022 CDBG Administration | 21A | | \$43,206.97 |
| 2022 | 7 | 4958 | 6792147 | 2022 CDBG Administration | 21A | | \$63.29 |
| 2022 | 7 | 4958 | 6792600 | 2022 CDBG Administration | 21A | | \$40,910.04 |
| 2022 | 7 | 4958 | 6792987 | 2022 CDBG Administration | 21A | | \$297.11 |
| 2022 | 7 | 4958 | 6793878 | 2022 CDBG Administration | 21A | | \$5,006.26 |
| 2022 | 7 | 4958 | 6793897 | 2022 CDBG Administration | 21A | | \$40,605.59 |
| 2022 | 7 | 4958 | 6793956 | 2022 CDBG Administration | 21A | | \$356.80 |
| 2022 | 7 | 4958 | 6793994 | 2022 CDBG Administration | 21A | | \$356.80 |
| 2022 | 7 | 4958 | 6794175 | 2022 CDBG Administration | 21A | | \$80.50 |
| 2022 | 7 | 4958 | 6796018 | 2022 CDBG Administration | 21A | | \$68.94 |
| 2022 | 7 | 4958 | 6796044 | 2022 CDBG Administration | 21A | | \$40,423.41 |
| 2022 | 7 | 4958 | 6797038 | 2022 CDBG Administration | 21A | | \$15.00 |
| 2022 | 7 | 4958 | 6797041 | 2022 CDBG Administration | 21A | | \$44.76 |
| 2022 | 7 | 4958 | 6797044 | 2022 CDBG Administration | 21A | | \$45.00 |
| 2022 | 7 | 4958 | 6797191 | 2022 CDBG Administration | 21A | | \$356.80 |
| 2022 | 7 | 4958 | 6797205 | 2022 CDBG Administration | 21A | | \$349.23 |
| 2022 | 7 | 4958 | 6797229 | 2022 CDBG Administration | 21A | | \$55.75 |
| 2022 | 7 | 4958 | 6797247 | 2022 CDBG Administration | 21A | | \$80.68 |
| 2022 | 7 | 4958 | 6797550 | 2022 CDBG Administration | 21A | | \$1,889.95 |
| 2022 | 7 | 4958 | 6797625 | 2022 CDBG Administration | 21A | | \$401.40 |
| 2022 | 7 | 4958 | 6797652 | 2022 CDBG Administration | 21A | | \$392.35 |
| 2022 | 7 | 4958 | 6799162 | 2022 CDBG Administration | 21A | | \$3,520.75 |
| 2022 | 7 | 4958 | 6799281 | 2022 CDBG Administration | 21A | | \$330.40 |



DATE: TIME: PAGE: 11-30-23 10:54 14

Program Year 2022 ORANGE COUNTY , FL

| Plan Year | IDIS Project | IDIS Activity | Voucher Number | Activity Name | Matrix Code | National Objective | Drawn Amount |
|--------------|-----------------|------------------|--------------------|---|----------------|-----------------------|--------------------------------------|
| 2022 | 7 | 4958 | 6799953 | 2022 CDBG Administration | 21A | | \$3,993.89 |
| 2022 | 7 | 4958 | 6799991 | 2022 CDBG Administration | 21A | | \$78.05 |
| 2022 | 7 | 4958 | 6800452 | 2022 CDBG Administration | 21A | | \$156.10 |
| 2022 | 7 | 4958 | 6800494 | 2022 CDBG Administration | 21A | | \$289.90 |
| 2022 | 7 | 4958 | 6801126 | 2022 CDBG Administration | 21A | | \$887.02 |
| 2022 | 7 | 4958 | 6801454 | 2022 CDBG Administration | 21A | | \$648.64 |
| 2022 | 7 | 4958 | 6802128 | 2022 CDBG Administration | 21A | | \$39,269.95 |
| 2022 | 7 | 4958 | 6802321 | 2022 CDBG Administration | 21A | | \$390.25 |
| 2022 | 7 | 4958 | 6802354 | 2022 CDBG Administration | 21A | | \$413.00 |
| 2022 | 7 | 4958 | 6802784 | 2022 CDBG Administration | 21A | | \$80.48 |
| 2022 | 7 | 4958 | 6803192 | 2022 CDBG Administration | 21A | | \$3,619.39 |
| 2022 | 7 | 4958 | 6803851 | 2022 CDBG Administration | 21A | | \$5,006.26 |
| 2022 | 7 | 4958 | 6803983 | 2022 CDBG Administration | 21A | | \$323.13 |
| 2022 | 7 | 4958 | 6807059 | 2022 CDBG Administration | 21A | | \$43,353.75 |
| 2022 | 7 | 4958 | 6809469 | 2022 CDBG Administration | 21A | | \$789.99 |
| 2022 | 7 | 4958 | 6810007 | 2022 CDBG Administration | 21A | | \$152.13 |
| 2022 | 7 | 4958 | 6810294 | 2022 CDBG Administration | 21A | | \$68.92 |
| 2022 | 7 | 4958 | 6812120 | 2022 CDBG Administration | 21A | | \$284.63 |
| 2022 | 7 | 4958 | 6812969 | 2022 CDBG Administration | 21A | | \$38,573.53 |
| 2022 | 7 | 4958 | 6813217 | 2022 CDBG Administration | 21A | | \$1,542.80 |
| 2022 | 7 | 4958 | 6813374 | 2022 CDBG Administration | 21A | | \$391.72 |
| 2022 | 7 | 4958 | 6813802 | 2022 CDBG Administration | 21A | | \$1,650.00 |
| 2022 | 7 | 4958 | 6815709 | 2022 CDBG Administration | 21A | | \$100.25 |
| 2022 | 7 | 4958 | 6816498 | 2022 CDBG Administration | 21A | | \$8,128.97 |
| 2022 | 7 | 4958 | 6816594 | 2022 CDBG Administration | 21A | | \$394.25 |
| 2022 | 7 | 4958 | 6816597 | 2022 CDBG Administration | 21A | | \$272.25 |
| 2022 | 7 | 4958 | 6819991 | 2022 CDBG Administration | 21A | | \$37,919.04 |
| 2022 | 7 | 4958 | 6820415 | 2022 CDBG Administration | 21A | | \$34,243.72 \$507.60 |
| 2022 | 7 7 | 4958 | 6820909 | 2022 CDBG Administration | 21A | | \$235.00 |
| 2022 2022 | 7 | 4958 4958 | 6821207 6821221 | 2022 CDBG Administration 2022 CDBG Administration | 21A 21A | | \$235.00 \$241.11 |
| 2022 | 7 | 4958 | 6821486 | 2022 CDBG Administration | 21A 21A | | \$289.51 |
| 2022 | 7 | 4958 | 6822014 | 2022 CDBG Administration | 21A 21A | | \$791.50 |
| 2022 | 7 | 4958 | 6823520 | 2022 CDBG Administration | 21A 21A | | \$621.61 |
| 2022 | 7 | 4958 | 6824086 | 2022 CDBG Administration | 21A 21A | | \$507.60 |
| 2022 | 7 | 4958 | 6824148 | 2022 CDBG Administration | 21A 21A | | \$1,193.96 |
| 2022 | 7 | 4958 | 6824163 | 2022 CDBG Administration | 21A 21A | | \$47.95 |
| 2022 | 7 | 4958 | 6824637 | 2022 CDBG Administration | 21A 21A | | \$195.70 |
| 2022 | 7 | 4958 | 6824947 | 2022 CDBG Administration | 21A 21A | | \$2,962.10 |
| 2022 | 7 | 4958 | 6825284 | 2022 CDBG Administration | 21A 21A | | \$31.20 |
| 2022 | 7 | 4958 | 6826752 | 2022 CDBG Administration | 21A 21A | | \$0.61 |
| 2022 | 7 | 4958 | 6827722 | 2022 CDBG Administration | 21A 21A | | \$685.51 |
| 2022 | 7 | 4958 | 6834482 | 2022 CDBG Administration | 21A 21A | | \$235.00 |
| 2022 | , | 1550 | 0031102 | 2022 CDDG Administration | 21A | Matrix Code | \$1,262,522.01 |
| 2022 | 7 | 4959 | 6774223 | 2022 CDBG Fair Housing Activities and Training | 21A 21D | riati ix code | \$1,2 62,522.01 \$1,860.00 |
| 2022 | 7 | 4959 | 6809469 | 2022 CDBG Fair Housing Activities and Training 2022 CDBG Fair Housing Activities and Training | 21D 21D | | \$1,500.00 |
| 2022 | , | 1333 | 3009-109 | 2022 CDDO Full Flouring Activities and Hamming | 21D 21D | Matrix Code | \$3,360.00 |
| Total | | | | | | _ | \$1,265,882.01 |



21 PERCENT OF FUNDS DISBURSED FOR PA ACTIVITIES (LINE 19/LINE 20)

Office of Community Planning and Development U.S. Department of Housing and Urban Development Integrated Disbursement and Information System PR26 - CDBG-CV Financial Summary Report

DATE: 11-30-23 TIME: 10:56 PAGE: 1

5.50%

PR26 - CDBG-CV Financial Summary
ORANGE COUNTY , FL

| PART I: SUMMARY OF CDBG-CV RESOURCES | |
|--|---------------|
| 01 CDBG-CV GRANT | 12,303,808.00 |
| 02 FUNDS RETURNED TO THE LINE-OF-CREDIT | 0.00 |
| 03 FUNDS RETURNED TO THE LOCAL CDBG ACCOUNT | 0.00 |
| 04 TOTAL CDBG-CV FUNDS AWARDED | 12,303,808.00 |
| PART II: SUMMARY OF CDBG-CV EXPENDITURES | |
| 05 DISBURSEMENTS OTHER THAN SECTION 108 REPAYMENTS AND PLANNING/ADMINISTRATION | 8,800,447.23 |
| 06 DISBURSED IN IDIS FOR PLANNING/ADMINISTRATION | 667,115.52 |
| 07 DISBURSED IN IDIS FOR SECTION 108 REPAYMENTS | 0.00 |
| 08 TOTAL EXPENDITURES (SUM, LINES 05 - 07) | 9,467,562.75 |
| 09 UNEXPENDED BALANCE (LINE 04 - LINE8) | 2,836,245.25 |
| PART III: LOWMOD BENEFIT FOR THE CDBG-CV GRANT | |
| 10 EXPENDED FOR LOW/MOD HOUSING IN SPECIAL AREAS | 0.00 |
| 11 EXPENDED FOR LOW/MOD MULTI-UNIT HOUSING | 0.00 |
| 12 DISBURSED FOR OTHER LOW/MOD ACTIVITIES | 8,750,447.23 |
| 13 TOTAL LOW/MOD CREDIT (SUM, LINES 10 - 12) | 8,750,447.23 |
| 14 AMOUNT SUBJECT TO LOW/MOD BENEFIT (LINE 05) | 8,800,447.23 |
| 15 PERCENT LOW/MOD CREDIT (LINE 13/LINE 14) | 99.43% |
| PART IV: PUBLIC SERVICE (PS) CALCULATIONS | |
| 16 DISBURSED IN IDIS FOR PUBLIC SERVICES | 5,869,495.07 |
| 17 CDBG-CV GRANT | 12,303,808.00 |
| 18 PERCENT OF FUNDS DISBURSED FOR PS ACTIVITIES (LINE 16/LINE 17) | 47.70% |
| PART V: PLANNING AND ADMINISTRATION (PA) CAP | |
| 19 DISBURSED IN IDIS FOR PLANNING/ADMINISTRATION | 677,135.40 |
| 20 CDBG-CV GRANT | 12,303,808.00 |

DATE: 11-30-23 TIME: 10:56 PAGE: 2

LINE 10 DETAIL: ACTIVITIES TO CONSIDER IN DETERMINING THE AMOUNT TO ENTER ON LINE 10

No data returned for this view. This might be because the applied filter excludes all data.

LINE 11 DETAIL: ACTIVITIES TO CONSIDER IN DETERMINING THE AMOUNT TO ENTER ON LINE 11

| Plan Year | IDIS Project | IDIS Activity | Activity Name | Matrix Code | National Objective | Drawn Amount |
|-----------|--------------|------------------|---|----------------|-----------------------|--------------|
| 2020 | 18 | 4752 | 2020 CV3 CIP Housing Authority of Winter Park | 14B | LMH | \$50,000.00 |
| Total | | | | | | \$50,000,00 |

LINE 12 DETAIL: ACTIVITIES INCLUDED IN THE COMPUTATION OF LINE 12

| Plan Year | IDIS Project | IDIS Activity | Voucher Number | Activity Name | Matrix Code | National Objective | Drawn Amount |
|-----------|--------------|------------------|-------------------|--|----------------|-----------------------|--------------|
| 2020 | 2 | 4399 | 6418788 | 2020 CV CIP Winter Park Housing Authority (Tuscany) | 05Z | LMC | \$7,500.00 |
| | | | 6511509 | 2020 CV CIP Winter Park Housing Authority (Tuscany) | 05Z | LMC | \$8,500.00 |
| | | 5023 | 6800636 | 2020 CV CDBG CIP The Salvation Army | 03C | LMC | \$292,472.02 |
| | | | 6820419 | 2020 CV CDBG CIP The Salvation Army | 03C | LMC | \$120,598.71 |
| | | | 6824943 | 2020 CV CDBG CIP The Salvation Army | 03C | LMC | \$162,807.83 |
| | 3 | 4380 | 6457621 | 2020 CV PS Center for Independent Living | 05B | LMC | \$4,875.79 |
| | | | 6458995 | 2020 CV PS Center for Independent Living | 05B | LMC | \$5,009.92 |
| | | | 6459030 | 2020 CV PS Center for Independent Living | 05B | LMC | \$5,752.15 |
| | | | 6479727 | 2020 CV PS Center for Independent Living | 05B | LMC | \$8,014.88 |
| | | | 6479764 | 2020 CV PS Center for Independent Living | 05B | LMC | \$5,516.21 |
| | | | 6486202 | 2020 CV PS Center for Independent Living | 05B | LMC | \$4,469.20 |
| | | | 6486312 | 2020 CV PS Center for Independent Living | 05B | LMC | \$5,096.68 |
| | | | 6512767 | 2020 CV PS Center for Independent Living | 05B | LMC | \$400.00 |
| | | | 6512780 | 2020 CV PS Center for Independent Living | 05B | LMC | \$400.00 |
| | | | 6512799 | 2020 CV PS Center for Independent Living | 05B | LMC | \$400.00 |
| | | | 6512808 | 2020 CV PS Center for Independent Living | 05B | LMC | \$400.00 |
| | | | 6512830 | 2020 CV PS Center for Independent Living | 05B | LMC | \$400.00 |
| | | | 6542091 | 2020 CV PS Center for Independent Living | 05B | LMC | \$2,099.61 |
| | | | 6546360 | 2020 CV PS Center for Independent Living | 05B | LMC | \$4,512.75 |
| | | | 6546372 | 2020 CV PS Center for Independent Living | 05B | LMC | \$1,117.98 |
| | | | 6547223 | 2020 CV PS Center for Independent Living | 05B | LMC | \$1,134.84 |
| | | 4381 | 6435037 | 2020 CV PS Coalition for the Homeless | 03T | LMC | \$1,189.18 |
| | | | 6449378 | 2020 CV PS Coalition for the Homeless | 03T | LMC | \$8,663.72 |
| | | | 6461017 | 2020 CV PS Coalition for the Homeless | 03T | LMC | \$2,444.80 |
| | | | 6462315 | 2020 CV PS Coalition for the Homeless | 03T | LMC | \$17,925.84 |
| | | | 6462655 | 2020 CV PS Coalition for the Homeless | 03T | LMC | \$5,713.73 |
| | | | 6465853 | 2020 CV PS Coalition for the Homeless | 03T | LMC | \$8,074.64 |
| | | | 6469302 | 2020 CV PS Coalition for the Homeless | 03T | LMC | \$31,422.80 |
| | | | 6472924 | 2020 CV PS Coalition for the Homeless | 03T | LMC | \$19,703.33 |
| | | | 6491099 | 2020 CV PS Coalition for the Homeless | 03T | LMC | \$27,621.07 |
| | | | 6507696 | 2020 CV PS Coalition for the Homeless | 03T | LMC | \$23,711.63 |
| | | | 6519329 | 2020 CV PS Coalition for the Homeless | 03T | LMC | \$31,706.55 |
| | | | 6519945 | 2020 CV PS Coalition for the Homeless | 03T | LMC | \$31,591.75 |
| | | | 6546590 | 2020 CV PS Coalition for the Homeless | 03T | LMC | \$1,833.31 |
| | | | 6552247 | 2020 CV PS Coalition for the Homeless | 03T | LMC | \$64,542.86 |
| | | | 6552270 | 2020 CV PS Coalition for the Homeless | 03T | LMC | \$55,118.92 |
| | | | 6558131 | 2020 CV PS Coalition for the Homeless | 03T | LMC | \$55,379.20 |
| | | 4382 | 6454713 | 2020 CV PS Community Coordinated Care for the Children | 05L | LMC | \$3,798.44 |
| | | | 6457063 | 2020 CV PS Community Coordinated Care for the Children | 05L | LMC | \$9,731.99 |
| | | | 6457452 | 2020 CV PS Community Coordinated Care for the Children | 05L | LMC | \$10,934.24 |
| | | | | | | | |



ORANGE COUNTY , FL

DATE: TIME:

PAGE:

11-30-23

10:56

3

| Plan Year | IDIS Project | IDIS Activity | Voucher Number | Activity Name | Matrix Code | National Objective | Drawn Amount |
|-----------|--------------|------------------|--------------------|---|----------------|-----------------------|----------------------------|
| 2020 | 3 | 4382 | 6475338 | 2020 CV PS Community Coordinated Care for the Children | 05L | LMC | \$9,258.86 |
| | | | 6475340 | 2020 CV PS Community Coordinated Care for the Children | 05L | LMC | \$4,674.74 |
| | | | 6482818 | 2020 CV PS Community Coordinated Care for the Children | 05L | LMC | \$9,702.44 |
| | | | 6483034 | 2020 CV PS Community Coordinated Care for the Children | 05L | LMC | \$7,962.02 |
| | | | 6509325 6520060 | 2020 CV PS Community Coordinated Care for the Children | 05L 05L | LMC LMC | \$6,318.83 |
| | | | 6543810 | 2020 CV PS Community Coordinated Care for the Children 2020 CV PS Community Coordinated Care for the Children | 05L | LMC | \$52,905.32 \$10,848.57 |
| | | | 6544017 | 2020 CV PS Community Coordinated Care for the Children | 05L | LMC | \$8,346.43 |
| | | | 6544025 | 2020 CV PS Community Coordinated Care for the Children | 05L | LMC | \$9,239.79 |
| | | 4383 | 6446695 | 2020 CV PS Community Legal Service | 05C | LMC | \$7,242.34 |
| | | .000 | 6449480 | 2020 CV PS Community Legal Service | 05C | LMC | \$17,772.08 |
| | | | 6459078 | 2020 CV PS Community Legal Service | 05C | LMC | \$13,885.83 |
| | | | 6479410 | 2020 CV PS Community Legal Service | 05C | LMC | \$52,382.01 |
| | | | 6496433 | 2020 CV PS Community Legal Service | 05C | LMC | \$13,143.22 |
| | | | 6497149 | 2020 CV PS Community Legal Service | 05C | LMC | \$10,847.82 |
| | | | 6498356 | 2020 CV PS Community Legal Service | 05C | LMC | \$43,647.22 |
| | | | 6502683 | 2020 CV PS Community Legal Service | 05C | LMC | \$18,010.75 |
| | | | 6547024 | 2020 CV PS Community Legal Service | 05C | LMC | \$14,712.52 |
| | | | 6547182 | 2020 CV PS Community Legal Service | 05C | LMC | \$25,194.94 |
| | | | 6547205 | 2020 CV PS Community Legal Service | 05C | LMC | \$13,762.59 |
| | | | 6551169 | 2020 CV PS Community Legal Service | 05C | LMC | \$9,991.01 |
| | | | 6564730 | 2020 CV PS Community Legal Service | 05C | LMC | \$21.93 |
| | | | 6564734 | 2020 CV PS Community Legal Service | 05C | LMC | \$115.94 |
| | | | 6566462 | 2020 CV PS Community Legal Service | 05C | LMC | \$318.35 |
| | | | 6567846 6568963 | 2020 CV PS Community Legal Service | 05C 05C | LMC LMC | \$401.63 \$164.00 |
| | | 4384 | 6455380 | 2020 CV PS Community Legal Service 2020 CV PS Covenant House Florida | 03T | LMC | \$164.90 \$3,360.88 |
| | | 4304 | 6461321 | 2020 CV PS Covenant House Florida | 03T | LMC | \$3,885.14 |
| | | | 6467626 | 2020 CV PS Covenant House Florida | 03T | LMC | \$4,197.08 |
| | | | 6472256 | 2020 CV PS Covenant House Florida | 03T | LMC | \$10,719.36 |
| | | | 6478002 | 2020 CV PS Covenant House Florida | 03T | LMC | \$8,034.54 |
| | | | 6480082 | 2020 CV PS Covenant House Florida | 03T | LMC | \$6,240.63 |
| | | | 6505578 | 2020 CV PS Covenant House Florida | 03T | LMC | \$5,322.11 |
| | | | 6505679 | 2020 CV PS Covenant House Florida | 03T | LMC | \$6,211.99 |
| | | | 6507627 | 2020 CV PS Covenant House Florida | 03T | LMC | \$5,314.03 |
| | | | 6552920 | 2020 CV PS Covenant House Florida | 03T | LMC | \$6,397.81 |
| | | | 6552987 | 2020 CV PS Covenant House Florida | 03T | LMC | \$3,257.43 |
| | | 4385 | 6485748 | 2020 CV PS Hispanic Federation | 05X | LMH | \$1,878.31 |
| | | | 6498281 | 2020 CV PS Hispanic Federation | 05X | LMH | \$10,167.85 |
| | | | 6498631 | 2020 CV PS Hispanic Federation | 05X | LMH | \$9,805.98 |
| | | | 6549877 | 2020 CV PS Hispanic Federation | 05X | LMH | \$43,970.08 |
| | | | 6549878 | 2020 CV PS Hispanic Federation | 05X | LMH | \$51,633.80 |
| | | | 6550152 6550231 | 2020 CV PS Hispanic Federation | 05X 05X | LMH LMH | \$22,049.82 |
| | | | 6551765 | 2020 CV PS Hispanic Federation 2020 CV PS Hispanic Federation | 05X | LMH | \$24,278.29 \$3,792.93 |
| | | | 6551922 | 2020 CV PS Hispanic Federation | 05X | LMH | \$48,041.74 |
| | | 4387 | 6457067 | 2020 CV PS Jewish Family Services (Rental Assistance) | 05Q | LMC | \$693.91 |
| | | 4001 | 6457072 | 2020 CV PS Jewish Family Services (Rental Assistance) | 05Q | LMC | \$2,827.89 |
| | | | 6457076 | 2020 CV PS Jewish Family Services (Rental Assistance) | 05Q | LMC | \$143,402.05 |
| | | | 6468997 | 2020 CV PS Jewish Family Services (Rental Assistance) | 05Q | LMC | \$551.57 |
| | | | 6469586 | 2020 CV PS Jewish Family Services (Rental Assistance) | 05Q | LMC | \$120,131.41 |
| | | | 6472986 | 2020 CV PS Jewish Family Services (Rental Assistance) | 05Q | LMC | \$160,928.16 |
| | | | 6473354 | 2020 CV PS Jewish Family Services (Rental Assistance) | 05Q | LMC | \$144,121.81 |
| | | | 6492215 | 2020 CV PS Jewish Family Services (Rental Assistance) | 05Q | LMC | \$4,466.62 |
| | | | 6519884 | 2020 CV PS Jewish Family Services (Rental Assistance) | 05Q | LMC | \$463.51 |
| | | | 6543994 | 2020 CV PS Jewish Family Services (Rental Assistance) | 05Q | LMC | \$59,224.73 |
| | | | 6544028 | 2020 CV PS Jewish Family Services (Rental Assistance) | 05Q | LMC | \$102,537.68 |
| | | | 6546409 | 2020 CV PS Jewish Family Services (Rental Assistance) | 05Q | LMC | \$276,500.66 |
| | | 4388 | 6461314 | 2020 CV PS Jewish Family Services (Food Pantry staff) | 05W | LMC | \$3,635.94 |
| | | | 6461315 | 2020 CV PS Jewish Family Services (Food Pantry staff) | 05W | LMC | \$3,945.84 |
| | | | 6461316 | 2020 CV PS Jewish Family Services (Food Pantry staff) | 05W | LMC | \$3,839.09 |



DATE: TIME: PAGE:

| ORANGE (| COUNTY | , FL |
|----------|--------|------|
|----------|--------|------|

| Plan Year | IDIS Project | IDIS Activity | Voucher Number | Activity Name | Matrix Code | National Objective | Drawn Amount |
|-----------|--------------|------------------|--------------------|--|----------------|-----------------------|----------------------------|
| 2020 | 3 | 4388 | 6470236 | 2020 CV PS Jewish Family Services (Food Pantry staff) | 05W | LMC | \$4,241.38 |
| | | | 6470242 | 2020 CV PS Jewish Family Services (Food Pantry staff) | 05W | LMC | \$3,555.20 |
| | | | 6470381 | 2020 CV PS Jewish Family Services (Food Pantry staff) | 05W | LMC | \$4,242.99 |
| | | | 6479860 | 2020 CV PS Jewish Family Services (Food Pantry staff) | 05W | LMC | \$3,752.96 |
| | | | 6492053 | 2020 CV PS Jewish Family Services (Food Pantry staff) | 05W | LMC | \$3,752.96 |
| | | 4000 | 6513577 | 2020 CV PS Jewish Family Services (Food Pantry staff) | 05W | LMC | \$4,033.64 |
| | | 4389 | 6494330 | 2020 CV PS LifeStream Behavioral Center | 03T | LMC | \$4,824.84 |
| | | | 6498686 | 2020 CV PS LifeStream Behavioral Center | 03T | LMC | \$8,887.82 |
| | | | 6498687 | 2020 CV PS LifeStream Behavioral Center | 03T | LMC | \$11,342.07 |
| | | | 6515945 | 2020 CV PS LifeStream Behavioral Center | 03T | LMC | \$140.50 |
| | | | 6530323 | 2020 CV PS LifeStream Behavioral Center | 03T | LMC | \$2,254.18 |
| | | | 6546663 | 2020 CV PS LifeStream Behavioral Center | 03T | LMC | \$3,589.84 |
| | | | 6546664 6579301 | 2020 CV PS LifeStream Behavioral Center 2020 CV PS LifeStream Behavioral Center | 03T 03T | LMC LMC | \$1,700.00 \$2,510.75 |
| | | 4200 | | | | | \$3,510.75 |
| | | 4390 | 6459079 6459081 | 2020 CV PS Seniors First 2020 CV PS Seniors First | 05A 05A | LMC LMC | \$2,899.23 |
| | | | 6460464 | 2020 CV PS Seniors First | 05A 05A | LMC | \$12,451.34 \$1,811.28 |
| | | | 6460469 | 2020 CV PS Seniors First | 05A 05A | LMC | \$1,710.09 |
| | | | 6466539 | 2020 CV PS Seniors First | 05A 05A | LMC | \$1,710.09 |
| | | | 6500879 | 2020 CV PS Seniors First | 05A | LMC | \$16,734.60 |
| | | | 6529166 | 2020 CV PS Seniors First | 05A | LMC | \$2,654.01 |
| | | | 6529182 | 2020 CV PS Seniors First | 05A | LMC | \$1,268.28 |
| | | | 6547387 | 2020 CV PS Seniors First | 05A | LMC | \$31,638.17 |
| | | | 6551545 | 2020 CV PS Seniors First | 05A | LMC | \$31,168.20 |
| | | | 6551689 | 2020 CV PS Seniors First | 05A | LMC | \$32,806.72 |
| | | | 6552886 | 2020 CV PS Seniors First | 05A | LMC | \$23,006.43 |
| | | 4391 | 6416548 | 2020 CV PS SOS by Urbander | 05H | LMA | \$3,000.00 |
| | | | 6461317 | 2020 CV PS SOS by Urbander | 05H | LMA | \$1,500.00 |
| | | | 6461319 | 2020 CV PS SOS by Urbander | 05H | LMA | \$1,500.00 |
| | | | 6496418 | 2020 CV PS SOS by Urbander | 05H | LMA | \$750.00 |
| | | | 6508604 | 2020 CV PS SOS by Urbander | 05H | LMA | \$750.00 |
| | | | 6515084 | 2020 CV PS SOS by Urbander | 05H | LMA | \$4,750.00 |
| | | | 6551623 | 2020 CV PS SOS by Urbander | 05H | LMA | \$4,950.00 |
| | | | 6551673 | 2020 CV PS SOS by Urbander | 05H | LMA | \$4,000.00 |
| | | | 6551851 | 2020 CV PS SOS by Urbander | 05H | LMA | \$1,500.00 |
| | | | 6551853 | 2020 CV PS SOS by Urbander | 05H | LMA | \$750.00 |
| | | | 6551854 | 2020 CV PS SOS by Urbander | 05H | LMA | \$750.00 |
| | | 4392 | 6500198 | 2020 CV PS The Jobs Partnership | 05H | LMC | \$5,832.66 |
| | | | | 2020 CV PS The Jobs Partnership | 05H | LMC | \$5,068.30 |
| | | | 6510877 | 2020 CV PS The Jobs Partnership | 05H | LMC | \$5,398.90 |
| | | | 6518392 | 2020 CV PS The Jobs Partnership | 05H | LMC | \$5,148.82 |
| | | | 6521276 | 2020 CV PS The Jobs Partnership | 05H | LMC | \$3,755.51 |
| | | | 6521281 | 2020 CV PS The Jobs Partnership | 05H | LMC | \$4,399.80 |
| | | | 6545413 | 2020 CV PS The Jobs Partnership | 05H | LMC | \$6,205.46 |
| | | | 6593132 | 2020 CV PS The Jobs Partnership | 05H | LMC | \$4,546.82 |
| | | | 6593135 | 2020 CV PS The Jobs Partnership | 05H | LMC | \$4,690.25 |
| | | | 6593138 | 2020 CV PS The Jobs Partnership | 05H | LMC | \$4,655.55 |
| | | 4393 | 6489520 | 2020 CV PS United Against Poverty | 05Z | LMC | \$8,210.06 |
| | | | 6489522 | 2020 CV PS United Against Poverty | 05Z | LMC | \$7,873.87 |
| | | | 6489801 | 2020 CV PS United Against Poverty | 05Z | LMC | \$9,972.36 |
| | | | 6491171 | 2020 CV PS United Against Poverty | 05Z | LMC | \$22,455.42 |
| | | | 6491181 | 2020 CV PS United Against Poverty | 05Z | LMC | \$16,340.56 |
| | | | 6491509 | 2020 CV PS United Against Poverty | 05Z | LMC | \$16,497.07 |
| | | | 6491512 | 2020 CV PS United Against Poverty | 05Z | LMC | \$16,492.94 |
| | | | 6491514 | 2020 CV PS United Against Poverty | 05Z | LMC | \$17,058.24 |
| | | | 6494370 | 2020 CV PS United Against Poverty | 05Z | LMC | \$23,335.62 |
| | | | 6494384 | 2020 CV PS United Against Poverty | 05Z | LMC | \$13,435.26 \$13,265.33 |
| | | | 6500830 | 2020 CV PS United Against Poverty | 05Z | LMC | \$13,365.22 \$18,065.50 |
| | | 4204 | 6523107 | 2020 CV PS United Against Poverty | 05Z | LMC | \$18,965.50 |
| | | 4394 | 6499684 | 2020 CV PS Grand Avenue (Pathlight Home for Covid) | 05Z | LMC | \$435.75 \$2,421.16 |
| | | | 6499738 | 2020 CV PS Grand Avenue (Pathlight Home for Covid) | 05Z | LMC | \$2,421.16 |
| | | | | | | | |



DATE: TIME: PAGE: 11-30-23 10:56

5

ORANGE COUNTY , FL

| Plan Year | IDIS Project | IDIS Activity | Voucher Number | Activity Name | Matrix Code | National Objective | Drawn Amount |
|-----------|--------------|------------------|--------------------|---|----------------|-----------------------|--------------------------|
| 2020 | 3 | 4394 | 6499783 | 2020 CV PS Grand Avenue (Pathlight Home for Covid) | 05Z | LMC | \$2,837.88 |
| | | | 6508491 | 2020 CV PS Grand Avenue (Pathlight Home for Covid) | 05Z | LMC | \$7,427.98 |
| | | | 6508582 | 2020 CV PS Grand Avenue (Pathlight Home for Covid) | 05Z | LMC | \$4,840.88 |
| | | | 6508594 | 2020 CV PS Grand Avenue (Pathlight Home for Covid) | 05Z | LMC | \$6,621.79 |
| | | | 6531581 | 2020 CV PS Grand Avenue (Pathlight Home for Covid) | 05Z | LMC | \$4,179.68 |
| | | | 6534482 | 2020 CV PS Grand Avenue (Pathlight Home for Covid) | 05Z | LMC | \$1,642.64 |
| | | | 6534640 | 2020 CV PS Grand Avenue (Pathlight Home for Covid) | 05Z | LMC | \$3,610.24 |
| | 18 | 4750 | 6644330 | 2020 CV3 CIP Aspire Health partners (MAT Clinic) | 03P | LMC | \$98,788.04 |
| | | | 6666476 | 2020 CV3 CIP Aspire Health partners (MAT Clinic) | 03P | LMC | \$34,973.96 |
| | | 4751 | 6665580 | 2020 CV3 CIP Jewish Family Sercices (Food Pantry) | 05W | LMC | \$41,711.03 |
| | | 4884 | 6664960 | 2020 CV3 CIP Grand Avenue Eco Dev Acquisition 3240 W Colonial | 01 | LMA | \$1,540,000.00 |
| | | 4971 | 6767329 | 2022 CDBG CV3 CIP Primrose Center | 03B | LMC | \$72,450.00 |
| | | 4070 | 6767387 | 2022 CDBG CV3 CIP Primrose Center | 03B | LMC | \$205,275.00 |
| | | 4972 | 6765768 | 2022 CDBG CV3 CIP United Against Poverty | 03E | LMC | \$353,586.60 |
| | 19 | 4650 | 6610964 | 2020 CV3 PS Aspire (Detox Program) | 05F | LMC | \$8,947.75 |
| | | | 6610965 | 2020 CV3 PS Aspire (Detox Program) | 05F | LMC | \$11,811.03 |
| | | | 6611230 | 2020 CV3 PS Aspire (Detox Program) | 05F | LMC | \$10,379.39 |
| | | | 6628797 | 2020 CV3 PS Aspire (Detox Program) | 05F | LMC | \$18,611.32 |
| | | | 6634566 | 2020 CV3 PS Aspire (Detox Program) | 05F | LMC | \$22,906.24 |
| | | | 6634584 | 2020 CV3 PS Aspire (Detox Program) | 05F | LMC | \$18,611.32 |
| | | | 6654874 | 2020 CV3 PS Aspire (Detox Program) | 05F | LMC | \$17,179.68 |
| | | | 6676281 | 2020 CV3 PS Aspire (Detox Program) | 05F | LMC | \$21,474.60 |
| | | | 6676282 | 2020 CV3 PS Aspire (Detox Program) | 05F | LMC | \$3,221.19 |
| | | | 6676285 | 2020 CV3 PS Aspire (Detox Program) | 05F | LMC | \$3,937.01 |
| | | | 6676323 | 2020 CV3 PS Aspire (Detox Program) | 05F | LMC | \$3,221.19 |
| | | | 6676325 | 2020 CV3 PS Aspire (Detox Program) | 05F | LMC | \$1,431.64 |
| | | | 6676327 | 2020 CV3 PS Aspire (Detox Program) | 05F | LMC | \$3,579.10 |
| | | | 6678610 | 2020 CV3 PS Aspire (Detox Program) | 05F | LMC | \$21,832.51 |
| | | 4651 | 6623159 | 2020 CV3 PS Catholic Charities (food Pantry) | 05W | LMA | \$1,508.61 |
| | | | 6623164 | 2020 CV3 PS Catholic Charities (food Pantry) | 05W | LMA | \$2,524.61 |
| | | | 6623169 | 2020 CV3 PS Catholic Charities (food Pantry) | 05W | LMA | \$2,532.50 |
| | | | 6623180 | 2020 CV3 PS Catholic Charities (food Pantry) | 05W | LMA | \$3,799.61 |
| | | | 6623205 | 2020 CV3 PS Catholic Charities (food Pantry) | 05W | LMA | \$2,535.96 |
| | | | 6623211 | 2020 CV3 PS Catholic Charities (food Pantry) | 05W | LMA | \$2,535.96 |
| | | | 6623218 | 2020 CV3 PS Catholic Charities (food Pantry) | 05W | LMA | \$2,540.78 |
| | | | 6623223 | 2020 CV3 PS Catholic Charities (food Pantry) | 05W | LMA | \$2,524.61 |
| | | | 6641990 | 2020 CV3 PS Catholic Charities (food Pantry) 2020 CV3 PS Catholic Charities (food Pantry) | 05W | LMA | \$3,047.80 |
| | | | 6655699 | , ,,, | 05W | LMA | \$4,377.81 |
| | | 4650 | | 2020 CV3 PS Catholic Charities (food Pantry) | 05W | LMA | \$2,071.75 |
| | | 4652 | 6614625 6614647 | (3 , | 05U 05U | LMC LMC | \$3,272.38 \$4,959.43 |
| | | | 6614651 | 2020 CV3 PS Catholic Charities (housing stability) | 05U | | |
| | | | 6614655 | 2020 CV3 PS Catholic Charities (housing stability) | 05U | LMC LMC | \$3,295.47 \$699.38 |
| | | | 6614700 | 2020 CV3 PS Catholic Charities (housing stability) 2020 CV3 PS Catholic Charities (housing stability) | 05U | LMC | \$3,389.80 |
| | | | 6614714 | 2020 CV3 PS Catholic Charities (housing stability) 2020 CV3 PS Catholic Charities (housing stability) | 05U | LMC | \$3,270.93 |
| | | | 6614718 | 2020 CV3 PS Catholic Charities (housing stability) 2020 CV3 PS Catholic Charities (housing stability) | 05U | LMC | \$3,270.93 |
| | | | 6614724 | 2020 CV3 PS Catholic Charities (housing stability) | 05U | | |
| | | | 6656767 | 2020 CV3 PS Catholic Charities (housing stability) 2020 CV3 PS Catholic Charities (housing stability) | 05U | LMC LMC | \$2,774.09 \$7,606.60 |
| | | | 6656817 | 2020 CV3 PS Catholic Charities (housing stability) 2020 CV3 PS Catholic Charities (housing stability) | 05U | LMC | \$5,558.66 |
| | | | 6666459 | 2020 CV3 PS Catholic Charities (housing stability) | 05U | LMC | \$4,656.65 |
| | | | 6684964 | 2020 CV3 PS Catholic Charities (housing stability) | 05U | LMC | \$1,094.94 |
| | | | 6684968 | 2020 CV3 PS Catholic Charities (housing stability) | 05U | LMC | \$1,639.82 |
| | | | 6684973 | 2020 CV3 PS Catholic Charities (housing stability) 2020 CV3 PS Catholic Charities (housing stability) | 05U | LMC | \$1,258.85 |
| | | | 6684976 | 2020 CV3 PS Catholic Charities (housing stability) | 05U | LMC | \$974.17 |
| | | | 6684980 | 2020 CV3 PS Catholic Charities (housing stability) | 05U | LMC | \$1,222.21 |
| | | | 6684984 | 2020 CV3 PS Catholic Charities (housing stability) 2020 CV3 PS Catholic Charities (housing stability) | 05U | LMC | \$1,055.29 |
| | | 4653 | 6604603 | 2020 CV3 PS Coalition for the Homeless | 05H | LMC | \$2,832.85 |
| | | -1000 | 6610067 | 2020 CV3 PS Coalition for the Homeless | 05H | LMC | \$11,605.47 |
| | | | 6610070 | 2020 CV3 PS Coalition for the Homeless | 05H | LMC | \$8,413.41 |
| | | | 6612028 | 2020 CV3 PS Coalition for the Homeless | 05H | LMC | \$10,992.54 |
| | | | 6612038 | 2020 CV3 PS Coalition for the Homeless 2020 CV3 PS Coalition for the Homeless | 05H | LMC | \$5,091.72 |
| | | | 0012000 | 2020 CVOT C Codmitton for the Homeless | 0011 | LIVIO | ψυ,υσ1.72 |
| | | | | | | | |



DATE: TIME: PAGE:

| ARAN DEVELOR | ORANGE COUNTY , FL |
|--------------|--------------------|
| | |

| Plan Year | IDIS Project | IDIS Activity | Voucher Number | Activity Name | Matrix Code | National Objective | Drawn Amount |
|-----------|--------------|------------------|--------------------|--|----------------|-----------------------|----------------------------|
| 2020 | 19 | 4653 | 6612053 | 2020 CV3 PS Coalition for the Homeless | 05H | LMC | \$8,714.71 |
| | | | 6624505 | 2020 CV3 PS Coalition for the Homeless | 05H | LMC | \$12,723.71 |
| | | | 6653767 | 2020 CV3 PS Coalition for the Homeless | 05H | LMC | \$12,831.37 |
| | | | 6655013 | 2020 CV3 PS Coalition for the Homeless | 05H | LMC | \$9,072.82 |
| | | | 6728302 | 2020 CV3 PS Coalition for the Homeless | 05H | LMC | \$8,326.85 |
| | | | 6732631 | 2020 CV3 PS Coalition for the Homeless | 05H | LMC | \$7,101.63 |
| | | 4654 | 6571046 | 2020 CV3 PS Community Coordinated Care for Children | 05L | LMC | \$39,719.02 |
| | | | 6571057 | 2020 CV3 PS Community Coordinated Care for Children | 05L | LMC | \$4,924.05 |
| | | | 6571060 | 2020 CV3 PS Community Coordinated Care for Children | 05L | LMC | \$23,947.12 |
| | | | 6603154 | 2020 CV3 PS Community Coordinated Care for Children | 05L | LMC | \$35,770.98 |
| | | | 6607799 | 2020 CV3 PS Community Coordinated Care for Children | 05L | LMC | \$21,569.81 |
| | | | 6608221 | 2020 CV3 PS Community Coordinated Care for Children | 05L | LMC | \$12,753.17 |
| | | | 6621746 | 2020 CV3 PS Community Coordinated Care for Children | 05L | LMC | \$12,535.12 |
| | | | 6634678 | 2020 CV3 PS Community Coordinated Care for Children | 05L | LMC | \$13,554.15 |
| | | | 6643103 | 2020 CV3 PS Community Coordinated Care for Children | 05L | LMC | \$14,999.64 |
| | | | 6647012 | 2020 CV3 PS Community Coordinated Care for Children | 05L | LMC | \$11,125.96 |
| | | | 6665631 | 2020 CV3 PS Community Coordinated Care for Children | 05L | LMC | \$11,657.05 |
| | | 4655 | 6678944 | 2020 CV3 PS Community Logal Services of Mid Florida | 05L | LMC | \$4,759.42 |
| | | 4655 | 6604523 | 2020 CV3 PS Community Legal Services of Mid Florida | 05C | LMC | \$13,424.96 |
| | | | 6605927 | 2020 CV3 PS Community Legal Services of Mid Florida | 05C | LMC | \$12,910.30 |
| | | | 6609318 6612114 | 2020 CV3 PS Community Legal Services of Mid Florida | 05C 05C | LMC | \$11,215.47 \$10,476.54 |
| | | | 6626987 | 2020 CV3 PS Community Legal Services of Mid Florida 2020 CV3 PS Community Legal Services of Mid Florida | 05C | LMC LMC | \$10,476.54 \$12,250.22 |
| | | | 6636238 | 2020 CV3 PS Community Legal Services of Mid Florida | 05C | LMC | \$13,350.32 \$20,484.27 |
| | | | 6637608 | 2020 CV3 PS Community Legal Services of Mid Florida | 05C | LMC | \$13,291.46 |
| | | | 6655706 | 2020 CV3 PS Community Legal Services of Mid Florida | 05C | LMC | \$25,035.20 |
| | | | 6662604 | 2020 CV3 PS Community Legal Services of Mid Florida | 05C | LMC | \$17,416.23 |
| | | | 6679280 | 2020 CV3 PS Community Legal Services of Mid Florida | 05C | LMC | \$33,936.05 |
| | | | 6682018 | 2020 CV3 PS Community Legal Services of Mid Florida | 05C | LMC | \$54,493.25 |
| | | | 6683456 | 2020 CV3 PS Community Legal Services of Mid Florida | 05C | LMC | \$1,387.34 |
| | | | 6684770 | 2020 CV3 PS Community Legal Services of Mid Florida | 05C | LMC | \$1,710.71 |
| | | | 6687534 | 2020 CV3 PS Community Legal Services of Mid Florida | 05C | LMC | \$2,974.70 |
| | | | 6689523 | 2020 CV3 PS Community Legal Services of Mid Florida | 05C | LMC | \$4,400.00 |
| | | | 6697919 | 2020 CV3 PS Community Legal Services of Mid Florida | 05C | LMC | \$47,046.50 |
| | | 4656 | 6603128 | 2020 CV3 PS Covenant House Florida | 05D | LMC | \$2,472.51 |
| | | | 6605536 | 2020 CV3 PS Covenant House Florida | 05D | LMC | \$6,020.78 |
| | | | 6605547 | 2020 CV3 PS Covenant House Florida | 05D | LMC | \$4,287.61 |
| | | | 6608264 | 2020 CV3 PS Covenant House Florida | 05D | LMC | \$3,992.19 |
| | | | 6609322 | 2020 CV3 PS Covenant House Florida | 05D | LMC | \$4,328.08 |
| | | | 6609329 | 2020 CV3 PS Covenant House Florida | 05D | LMC | \$3,345.62 |
| | | | 6634688 | 2020 CV3 PS Covenant House Florida | 05D | LMC | \$2,377.79 |
| | | | 6637592 | 2020 CV3 PS Covenant House Florida | 05D | LMC | \$3,963.58 |
| | | | 6661635 | 2020 CV3 PS Covenant House Florida | 05D | LMC | \$5,303.69 |
| | | | 6662587 | 2020 CV3 PS Covenant House Florida | 05D | LMC | \$4,053.65 |
| | | | 6676520 | 2020 CV3 PS Covenant House Florida | 05D | LMC | \$4,060.84 |
| | | | 6688731 | 2020 CV3 PS Covenant House Florida | 05D | LMC | \$4,212.50 |
| | | | 6717831 | 2020 CV3 PS Covenant House Florida | 05D | LMC | \$3,854.68 |
| | | | 6735785 | 2020 CV3 PS Covenant House Florida | 05D | LMC | \$4,089.82 |
| | | 4657 | 6568959 | 2020 CV3 PS Grand Ave (job readiness) | 05H | LMA | \$3,580.00 |
| | | | 6574697 | 2020 CV3 PS Grand Ave (job readiness) | 05H | LMA | \$4,907.62 |
| | | | 6612632 | 2020 CV3 PS Grand Ave (job readiness) | 05H | LMA | \$8,621.47 |
| | | | 6612656 | 2020 CV3 PS Grand Ave (job readiness) | 05H | LMA | \$8,603.09 |
| | | | 6619456 | 2020 CV3 PS Grand Ave (job readiness) | 05H | LMA | \$11,071.71 |
| | | | 6621694 | 2020 CV3 PS Grand Ave (job readiness) | 05H | LMA | \$8,635.79 |
| | | | 6628135 | 2020 CV3 PS Grand Ave (job readiness) | 05H | LMA | \$8,526.18 |
| | | | 6634669 | 2020 CV3 PS Grand Ave (job readiness) | 05H | LMA | \$8,644.44 |
| | | | 6637850 | 2020 CV3 PS Grand Ave (job readiness) | 05H | LMA | \$7,209.84 |
| | | | 6655109 | 2020 CV3 PS Grand Ave (job readiness) | 05H | LMA | \$11,369.56 |
| | | | 6666965 | 2020 CV3 PS Grand Ave (job readiness) | 05H | LMA | \$7,051.33 |
| | | | 6680539 | 2020 CV3 PS Grand Ave (job readiness) | 05H | LMA | \$7,972.35 |
| | | 4658 | 6591182 | 2020 CV3 PS Health Care Center for the Homeless | 05M | LMA | \$34,277.60 |
| | | | | | | | |



DATE: 11-30-23 TIME: 10:56 PAGE: 7

| ORANGE | COUNTY | , FL |
|--------|--------|------|
|--------|--------|------|

| Plan Year | IDIS Project | IDIS Activity | Voucher Number | Activity Name | Matrix Code | National Objective | Drawn Amount |
|-----------|--------------|------------------|-------------------|---|----------------|-----------------------|--------------|
| 2020 | 19 | 4658 | 6591183 | 2020 CV3 PS Health Care Center for the Homeless | 05M | LMA | \$59,805.76 |
| | | | 6593250 | 2020 CV3 PS Health Care Center for the Homeless | 05M | LMA | \$36,869.72 |
| | | | 6593543 | 2020 CV3 PS Health Care Center for the Homeless | 05M | LMA | \$51,315.85 |
| | | | 6610958 | 2020 CV3 PS Health Care Center for the Homeless | 05M | LMA | \$44,649.49 |
| | | | 6618063 | 2020 CV3 PS Health Care Center for the Homeless | 05M | LMA | \$35,806.75 |
| | | | 6618108 | 2020 CV3 PS Health Care Center for the Homeless | 05M | LMA | \$33,381.96 |
| | | | 6633046 | 2020 CV3 PS Health Care Center for the Homeless | 05M | LMA | \$34,047.30 |
| | | | 6647090 | 2020 CV3 PS Health Care Center for the Homeless | 05M | LMA | \$22,491.04 |
| | | | 6654229 | 2020 CV3 PS Health Care Center for the Homeless | 05M | LMA | \$22,448.99 |
| | | | 6676525 | 2020 CV3 PS Health Care Center for the Homeless | 05M | LMA | \$16,589.51 |
| | | | 6680543 | 2020 CV3 PS Health Care Center for the Homeless | 05M | LMA | \$1,393.98 |
| | | | 6681880 | 2020 CV3 PS Health Care Center for the Homeless | 05M | LMA | \$25,523.18 |
| | | | 6688368 | 2020 CV3 PS Health Care Center for the Homeless | 05M | LMA | \$41,961.71 |
| | | 4659 | 6569983 | 2020 CV3 PS Hispanic Federation (housing stability) | 05X | LMC | \$3,400.02 |
| | | | 6569984 | 2020 CV3 PS Hispanic Federation (housing stability) | 05X | LMC | \$3,847.64 |
| | | | 6569985 | 2020 CV3 PS Hispanic Federation (housing stability) | 05X | LMC | \$3,847.64 |
| | | | 6592467 | 2020 CV3 PS Hispanic Federation (housing stability) | 05X | LMC | \$3,847.64 |
| | | | 6603064 | 2020 CV3 PS Hispanic Federation (housing stability) | 05X | LMC | \$3,847.64 |
| | | | 6605681 | 2020 CV3 PS Hispanic Federation (housing stability) | 05X | LMC | \$5,771.45 |
| | | | 6635333 | 2020 CV3 PS Hispanic Federation (housing stability) | 05X | LMC | \$3,959.86 |
| | | | 6635511 | 2020 CV3 PS Hispanic Federation (housing stability) | 05X | LMC | \$4,097.42 |
| | | | 6653389 | 2020 CV3 PS Hispanic Federation (housing stability) | 05X | LMC | \$4,097.42 |
| | | | 6653462 | 2020 CV3 PS Hispanic Federation (housing stability) | 05X | LMC | \$4,097.42 |
| | | | 6665593 | 2020 CV3 PS Hispanic Federation (housing stability) | 05X | LMC | \$4,097.42 |
| | | | 6680532 | 2020 CV3 PS Hispanic Federation (housing stability) | 05X | LMC | \$4,097.42 |
| | | | 6688150 | 2020 CV3 PS Hispanic Federation (housing stability) | 05X | LMC | \$991.00 |
| | | 4660 | 6560512 | 2020 CV3 PS Hispanic Federation (CV19 education and outreach) | 05M | LMC | \$3,942.81 |
| | | | 6560951 | 2020 CV3 PS Hispanic Federation (CV19 education and outreach) | 05M | LMC | \$1,831.40 |
| | | | 6561217 | 2020 CV3 PS Hispanic Federation (CV19 education and outreach) | 05M | LMC | \$5,040.38 |
| | | | 6569982 | 2020 CV3 PS Hispanic Federation (CV19 education and outreach) | 05M | LMC | \$8,075.25 |
| | | | 6571568 | 2020 CV3 PS Hispanic Federation (CV19 education and outreach) | 05M | LMC | \$8,780.10 |
| | | | 6593660 | 2020 CV3 PS Hispanic Federation (CV19 education and outreach) | 05M | LMC | \$11,973.43 |
| | | | 6603076 | 2020 CV3 PS Hispanic Federation (CV19 education and outreach) | 05M | LMC | \$4,061.31 |
| | | | 6605567 | 2020 CV3 PS Hispanic Federation (CV19 education and outreach) | 05M | LMC | \$9,610.03 |
| | | | 6605574 | 2020 CV3 PS Hispanic Federation (CV19 education and outreach) | 05M | LMC | \$6,235.85 |
| | | | 6636222 | 2020 CV3 PS Hispanic Federation (CV19 education and outreach) | 05M | LMC | \$4,085.98 |
| | | | 6636227 | 2020 CV3 PS Hispanic Federation (CV19 education and outreach) | 05M | LMC | \$5,483.04 |
| | | | | 2020 CV3 PS Hispanic Federation (CV19 education and outreach) | 05M | LMC | \$4,635.21 |
| | | | | 2020 CV3 PS Hispanic Federation (CV19 education and outreach) | 05M | LMC | \$1,242.77 |
| | | 4661 | | 2020 CV3 PS Hope Community Center | 05X | LMC | \$4,782.13 |
| | | | 6623097 | 2020 CV3 PS Hope Community Center | 05X | LMC | \$3,188.09 |
| | | | 6623111 | 2020 CV3 PS Hope Community Center | 05X | LMC | \$3,252.46 |
| | | | 6623121 | 2020 CV3 PS Hope Community Center | 05X | LMC | \$1,912.86 |
| | | | 6623127 | 2020 CV3 PS Hope Community Center | 05X | LMC | \$3,188.09 |
| | | | 6623131 | 2020 CV3 PS Hope Community Center | 05X | LMC | \$3,188.09 |
| | | | 6623144 | 2020 CV3 PS Hope Community Center | 05X | LMC | \$3,252.46 |
| | | | 6625278 | 2020 CV3 PS Hope Community Center | 05X | LMC | \$3,478.10 |
| | | | 6627144 | 2020 CV3 PS Hope Community Center | 05X | LMC | \$5,036.55 |
| | | | 6648125 | 2020 CV3 PS Hope Community Center | 05X | LMC | \$1,149.89 |
| | | | 6648128 | 2020 CV3 PS Hope Community Center | 05X | LMC | \$456.53 |
| | | | 6648142 | 2020 CV3 PS Hope Community Center | 05X | LMC | \$526.28 |
| | | | 6648154 | 2020 CV3 PS Hope Community Center | 05X | LMC | \$7,767.86 |
| | | | 6653939 | 2020 CV3 PS Hope Community Center | 05X | LMC | \$5,632.52 |
| | | 4000 | 6659594 | 2020 CV3 PS Hope Community Center | 05X | LMC | \$3,188.09 |
| | | 4662 | 6674263 | 2020 CV3 PS HANDS | 05X | LMC | \$24,880.00 |
| | | | 6674276 | 2020 CV3 PS HANDS | 05X | LMC | \$15,938.18 |
| | | | 6674281 | 2020 CV3 PS HANDS | 05X | LMC | \$21,976.90 |
| | | | 6674386 | 2020 CV3 PS HANDS | 05X | LMC | \$14,419.90 |
| | | | 6674464 | 2020 CV3 PS HANDS | 05X | LMC | \$28,778.55 |
| | | | 6674469 | 2020 CV3 PS HANDS | 05X | LMC | \$19,641.49 |
| | | | 6674504 | 2020 CV3 PS HANDS | 05X | LMC | \$14,089.85 |
| | | | | | | | |



DATE: TIME: PAGE:

| ORANGE COUNTY | FI |
|-----------------|-------|
| CIVAINGE COUNTY | , , _ |

| Plan Year | IDIS Project | IDIS Activity | Voucher Number | Activity Name | Matrix Code | National Objective | Drawn Amount |
|-----------|--------------|------------------|--------------------|--|----------------|-----------------------|---------------------------|
| 2020 | 19 | 4662 | 6674512 | 2020 CV3 PS HANDS | 05X | LMC | \$18,195.99 |
| | | | 6676369 | 2020 CV3 PS HANDS | 05X | LMC | \$16,278.35 |
| | | | 6676372 | 2020 CV3 PS HANDS | 05X | LMC | \$14,231.48 |
| | | | 6678340 | 2020 CV3 PS HANDS | 05X | LMC | \$5,569.32 |
| | | | 6680496 | 2020 CV3 PS HANDS | 05X | LMC | \$5,999.99 |
| | | 4663 | 6574696 | 2020 CV3 PS IDIGNITY | 05C | LMC | \$5,428.83 |
| | | | 6574698 | 2020 CV3 PS IDIGNITY | 05C | LMC | \$5,237.10 |
| | | | 6592873 | 2020 CV3 PS IDIGNITY | 05C | LMC | \$5,160.52 |
| | | | 6597060 | 2020 CV3 PS IDIGNITY | 05C | LMC | \$5,414.90 |
| | | | 6610058 | 2020 CV3 PS IDIGNITY | 05C | LMC | \$6,553.60 |
| | | | 6621250 | 2020 CV3 PS IDIGNITY | 05C | LMC | \$8,987.28 |
| | | | 6621303 | 2020 CV3 PS IDIGNITY | 05C | LMC | \$3,166.13 |
| | | | 6638033 6641969 | 2020 CV3 PS IDIGNITY | 05C 05C | LMC LMC | \$2,578.31 \$11,091.20 |
| | | | 6653958 | 2020 CV3 PS IDIGNITY 2020 CV3 PS IDIGNITY | 05C | LMC | |
| | | | 6665468 | 2020 CV3 PS IDIGNITY | 05C | LMC | \$476.87 \$7,716.21 |
| | | | 6678901 | 2020 CV3 PS IDIGNITY | 05C | LMC | \$2,369.05 |
| | | 4664 | 6560728 | 2020 CV3 PS Jewish Family Service (housing stability) | 05X | LMC | \$1,261.23 |
| | | 4004 | 6567414 | 2020 CV3 PS Jewish Family Service (housing stability) | 05X | LMC | \$4,760.66 |
| | | | 6594735 | 2020 CV3 PS Jewish Family Service (housing stability) | 05X 05X | LMC | \$3,982.12 |
| | | | 6594736 | 2020 CV3 PS Jewish Family Service (housing stability) | 05X | LMC | \$4,092.21 |
| | | | 6624389 | 2020 CV3 PS Jewish Family Service (housing stability) | 05X | LMC | \$4,817.02 |
| | | | 6624398 | 2020 CV3 PS Jewish Family Service (housing stability) | 05X | LMC | \$4,099.06 |
| | | | 6638020 | 2020 CV3 PS Jewish Family Service (housing stability) | 05X | LMC | \$5,063.64 |
| | | | 6638027 | 2020 CV3 PS Jewish Family Service (housing stability) | 05X | LMC | \$4,161.71 |
| | | | 6653954 | 2020 CV3 PS Jewish Family Service (housing stability) | 05X | LMC | \$4,178.20 |
| | | | 6666446 | 2020 CV3 PS Jewish Family Service (housing stability) | 05X | LMC | \$2,353.47 |
| | | 4665 | 6559339 | 2020 CV3 PS Jewish Family Service (Food Pantry staffing needs) | 05W | LMC | \$3,278.98 |
| | | | 6559382 | 2020 CV3 PS Jewish Family Service (Food Pantry staffing needs) | 05W | LMC | \$3,582.39 |
| | | | 6559444 | 2020 CV3 PS Jewish Family Service (Food Pantry staffing needs) | 05W | LMC | \$4,298.26 |
| | | | 6559722 | 2020 CV3 PS Jewish Family Service (Food Pantry staffing needs) | 05W | LMC | \$3,510.89 |
| | | | 6567401 | 2020 CV3 PS Jewish Family Service (Food Pantry staffing needs) | 05W | LMC | \$3,661.06 |
| | | | 6592351 | 2020 CV3 PS Jewish Family Service (Food Pantry staffing needs) | 05W | LMC | \$3,747.85 |
| | | | 6594634 | 2020 CV3 PS Jewish Family Service (Food Pantry staffing needs) | 05W | LMC | \$3,826.54 |
| | | | 6624368 | 2020 CV3 PS Jewish Family Service (Food Pantry staffing needs) | 05W | LMC | \$4,422.62 |
| | | | 6624375 | 2020 CV3 PS Jewish Family Service (Food Pantry staffing needs) | 05W | LMC | \$3,549.72 |
| | | | 6636226 | 2020 CV3 PS Jewish Family Service (Food Pantry staffing needs) | 05W | LMC | \$3,152.81 |
| | | | 6636233 | 2020 CV3 PS Jewish Family Service (Food Pantry staffing needs) | 05W | LMC | \$4,546.30 |
| | | | 6637305 | 2020 CV3 PS Jewish Family Service (Food Pantry staffing needs) | 05W | LMC | \$5,337.58 |
| | | 4666 | 6582347 | , , , | 05C | LMC | \$19,229.65 |
| | | | 6582364 | 2020 CV3 PS Legal Aid Society of Orange County Bar Assoc | 05C | LMC | \$4,840.92 |
| | | | 6582371 | 2020 CV3 PS Legal Aid Society of Orange County Bar Assoc | 05C | LMC | \$10,949.86 |
| | | | 6605560 | 2020 CV3 PS Legal Aid Society of Orange County Bar Assoc | 05C | LMC | \$13,549.34 |
| | | | 6608255 | 2020 CV3 PS Legal Aid Society of Orange County Bar Assoc | 05C | LMC | \$15,318.07 |
| | | | 6611739 | 2020 CV3 PS Legal Aid Society of Orange County Bar Assoc | 05C | LMC | \$13,188.22 |
| | | | 6635883 | 2020 CV3 PS Legal Aid Society of Orange County Bar Assoc | 05C | LMC | \$14,795.35 |
| | | | 6644466 | 2020 CV3 PS Legal Aid Society of Orange County Bar Assoc | 05C | LMC | \$19,770.26 |
| | | | 6661209 | 2020 CV3 PS Legal Aid Society of Orange County Bar Assoc | 05C | LMC | \$34,475.05 |
| | | | 6661216 | 2020 CV3 PS Legal Aid Society of Orange County Bar Assoc | 05C | LMC | \$23,312.96 |
| | | | 6666958 | 2020 CV3 PS Legal Aid Society of Orange County Bar Assoc | 05C | LMC | \$22,783.29 |
| | | | 6681195 | 2020 CV3 PS Legal Aid Society of Orange County Bar Assoc | 05C | LMC | \$32,843.48 |
| | | | 6809215 | 2020 CV3 PS Legal Aid Society of Orange County Bar Assoc | 05C | LMC | \$16,341.71 |
| | | | 6826321 | 2020 CV3 PS Legal Aid Society of Orange County Bar Assoc | 05C | LMC | \$20,297.92 |
| | | 1667 | 6827878 | 2020 CV3 PS Legal Aid Society of Orange County Bar Assoc | 05C | LMC | \$8,335.10 |
| | | 4667 | 6569362 6569371 | 2020 CV3 PS LGBT+ Center Orlando 2020 CV3 PS LGBT+ Center Orlando | 05X 05X | LMC | \$2,097.19 \$3,360.20 |
| | | | 6569377 | | 05X 05X | LMC LMC | \$3,369.20 \$3,006.12 |
| | | | 6569895 | 2020 CV3 PS LGBT+ Center Orlando 2020 CV3 PS LGBT+ Center Orlando | 05X 05X | LMC | \$3,996.12 \$3,455.60 |
| | | | 6601481 | 2020 CV3 PS LGBT+ Center Orlando 2020 CV3 PS LGBT+ Center Orlando | 05X 05X | LMC | \$3,487.00 |
| | | | 6601491 | 2020 CV3 PS LGBT+ Center Orlando 2020 CV3 PS LGBT+ Center Orlando | 05X 05X | LMC | \$5,467.00 \$5,289.83 |
| | | | 6603100 | 2020 CV3 PS LGBT+ Center Orlando | 05X 05X | LMC | \$3,731.12 |
| | | | 0000100 | 2020 570 FO LODFF OCHREI CHAIRGO | 00/ | LIVIO | ψυ, τυ 1.12 |
| | | | | | | | |



DATE: TIME: PAGE:

| ORANGE CO | DUNTY , FL |
|-----------|------------|
|-----------|------------|

| Plan Year | IDIS Project | IDIS Activity | Voucher Number | Activity Name | Matrix Code | National Objective | Drawn Amount |
|-----------|--------------|------------------|--------------------|---|----------------|-----------------------|--------------------------|
| 2020 | 19 | 4667 | 6603122 | 2020 CV3 PS LGBT+ Center Orlando | 05X | LMC | \$3,622.27 |
| | | | 6628966 | 2020 CV3 PS LGBT+ Center Orlando | 05X | LMC | \$3,791.25 |
| | | | 6653696 | 2020 CV3 PS LGBT+ Center Orlando | 05X | LMC | \$3,622.27 |
| | | | 6653708 | 2020 CV3 PS LGBT+ Center Orlando | 05X | LMC | \$3,755.09 |
| | | | 6653711 | 2020 CV3 PS LGBT+ Center Orlando | 05X | LMC | \$7,287.58 |
| | | 4668 | 6568960 | 2020 CV3 PS Life Concepts (Quest) | 05B | LMC | \$3,761.11 |
| | | | 6568961 | 2020 CV3 PS Life Concepts (Quest) | 05B | LMC | \$631.33 |
| | | | 6594477 | 2020 CV3 PS Life Concepts (Quest) | 05B | LMC | \$8,599.67 |
| | | | 6601494 | 2020 CV3 PS Life Concepts (Quest) | 05B | LMC | \$8,052.66 |
| | | | 6601816 | 2020 CV3 PS Life Concepts (Quest) | 05B | LMC | \$105.78 |
| | | | 6604591 | 2020 CV3 PS Life Concepts (Quest) | 05B | LMC | \$455.42 |
| | | 4660 | 6604597 | 2020 CV3 PS Lighthouse Control Florida | 05B | LMC | \$12,394.03 |
| | | 4669 | 6585679 6587310 | 2020 CV3 PS Lighthouse Central Florida | 05B 05B | LMC LMC | \$4,061.38 |
| | | | | 2020 CV3 PS Lighthouse Central Florida | | | \$5,288.09 \$1,704.76 |
| | | | 6591180 6605907 | 2020 CV3 PS Lighthouse Central Florida | 05B 05B | LMC LMC | \$1,704.76 \$5,919.71 |
| | | | 6606972 | 2020 CV3 PS Lighthouse Central Florida 2020 CV3 PS Lighthouse Central Florida | 05B | LMC | \$5,818.71 \$8,841.12 |
| | | | 6614554 | 2020 CV3 PS Lighthouse Central Florida | 05B | LMC | \$6,448.79 |
| | | | 6645778 | 2020 CV3 PS Lighthouse Central Florida | 05B | LMC | \$3,606.26 |
| | | | 6645787 | 2020 CV3 PS Lighthouse Central Florida | 05B | LMC | \$5,888.29 |
| | | | 6648147 | 2020 CV3 PS Lighthouse Central Florida | 05B | LMC | \$3,342.60 |
| | | 4670 | 6621602 | • | 03D | LMC | \$2,806.14 |
| | | 4070 | 6621613 | 2020 CV3 PS Pathways Drop-In Center | 03T | LMC | \$3,707.74 |
| | | | 6621622 | 2020 CV3 PS Pathways Drop-In Center | 03T | LMC | \$3,601.44 |
| | | | 6625594 | 2020 CV3 PS Pathways Drop-In Center | 03T | LMC | \$3,728.99 |
| | | | 6647816 | 2020 CV3 PS Pathways Drop-In Center | 03T | LMC | \$9,825.18 |
| | | | 6654453 | 2020 CV3 PS Pathways Drop-In Center | 03T | LMC | \$14,927.84 |
| | | | 6676276 | 2020 CV3 PS Pathways Drop-In Center | 03T | LMC | \$3,736.38 |
| | | | 6676294 | 2020 CV3 PS Pathways Drop-In Center | 03T | LMC | \$15,492.10 |
| | | | 6676298 | 2020 CV3 PS Pathways Drop-In Center | 03T | LMC | \$10,755.13 |
| | | | 6688768 | 2020 CV3 PS Pathways Drop-In Center | 03T | LMC | \$7,099.21 |
| | | | 6723521 | 2020 CV3 PS Pathways Drop-In Center | 03T | LMC | \$5,719.67 |
| | | | 6740349 | 2020 CV3 PS Pathways Drop-In Center | 03T | LMC | \$12,074.65 |
| | | | 6742551 | 2020 CV3 PS Pathways Drop-In Center | 03T | LMC | \$5,681.28 |
| | | | 6751852 | 2020 CV3 PS Pathways Drop-In Center | 03T | LMC | \$14,614.38 |
| | | 4671 | 6600287 | 2020 CV3 PS Primrose Center | 05B | LMC | \$21,539.36 |
| | | | 6623240 | 2020 CV3 PS Primrose Center | 05B | LMC | \$36,998.56 |
| | | | 6644372 | 2020 CV3 PS Primrose Center | 05B | LMC | \$31,379.29 |
| | | | 6647159 | 2020 CV3 PS Primrose Center | 05B | LMC | \$33,103.56 |
| | | | 6648438 | 2020 CV3 PS Primrose Center | 05B | LMC | \$49,076.71 |
| | | | 6649840 | 2020 CV3 PS Primrose Center | 05B | LMC | \$32,551.61 |
| | | | 6650122 | 2020 CV3 PS Primrose Center | 05B | LMC | \$34,045.85 |
| | | | 6654186 | 2020 CV3 PS Primrose Center | 05B | LMC | \$35,227.87 |
| | | | | 2020 CV3 PS Primrose Center | 05B | LMC | \$35,271.27 |
| | | | | 2020 CV3 PS Primrose Center | 05B | LMC | \$31,212.35 |
| | | | 6678865 | | 05B | LMC | \$9,593.57 |
| | | 4672 | | 2020 CV3 PS United Against Poverty | 05O | LMC | \$9,350.63 |
| | | | 6571520 | , | 05O | LMC | \$18,172.64 |
| | | | 6571530 | S , | 050 | LMC | \$17,293.80 |
| | | | 6571537 | S , | 050 | LMC | \$26,157.79 |
| | | | 6571550 | 2020 CV3 PS United Against Poverty | 050 | LMC | \$17,548.54 |
| | | | 6571553 | S , | 050 | LMC | \$16,893.76 |
| | | | 6611890 | 2020 CV3 PS United Against Poverty | 050 | LMC | \$15,237.57 |
| | | | 6612350 | 2020 CV3 PS United Against Poverty | 05O | LMC | \$18,044.20 |
| | | | 6613558 | 9 | 05O | LMC | \$25,970.80 |
| | | | 6635507 | , | 05O | LMC | \$425.93 |
| | | | 6635642 | 9 | 05O | LMC | \$21,279.62 |
| | | 4070 | 6636195 | S , | 05O | LMC | \$3,624.71 |
| | | 4673 | 6612611 | 2020 CV3 PS Zebra Coalition | 05X | LMC | \$4,693.79 |
| | | | 6612736 | 2020 CV3 PS Zebra Coalition | 05X | LMC | \$4,699.34 |
| | | | 0012/42 | 2020 CV3 PS Zebra Coalition | 05X | LMC | \$4,693.76 |
| | | | | | | | |



DATE: 11-30-23 TIME: 10:56 PAGE: 10

| Plan Year | IDIS Project | IDIS Activity | Voucher Number | Activity Name | Matrix Code | National Objective | Drawn Amount |
|-----------|--------------|------------------|-------------------|--|----------------|-----------------------|----------------|
| 2020 | 19 | 4673 | 6627155 | 2020 CV3 PS Zebra Coalition | 05X | LMC | \$4,693.76 |
| | | | 6627541 | 2020 CV3 PS Zebra Coalition | 05X | LMC | \$4,832.68 |
| | | | 6629445 | 2020 CV3 PS Zebra Coalition | 05X | LMC | \$5,206.67 |
| | | | 6647046 | 2020 CV3 PS Zebra Coalition | 05X | LMC | \$5,115.09 |
| | | | 6653965 | 2020 CV3 PS Zebra Coalition | 05X | LMC | \$4,711.28 |
| | | | 6665431 | 2020 CV3 PS Zebra Coalition | 05X | LMC | \$4,711.28 |
| | | | 6688183 | 2020 CV3 PS Zebra Coalition | 05X | LMC | \$5,257.71 |
| | | 4810 | 6616943 | 2020 CV3 PS Hair in Motion Apprenticeship Training Program | 05H | LMCSV | \$7,062.00 |
| | | | 6625361 | 2020 CV3 PS Hair in Motion Apprenticeship Training Program | 05H | LMCSV | \$11,220.00 |
| | | | 6642337 | 2020 CV3 PS Hair in Motion Apprenticeship Training Program | 05H | LMCSV | \$12,408.00 |
| | | | 6642342 | 2020 CV3 PS Hair in Motion Apprenticeship Training Program | 05H | LMCSV | \$15,510.00 |
| | | | 6642358 | 2020 CV3 PS Hair in Motion Apprenticeship Training Program | 05H | LMCSV | \$12,408.00 |
| | | | 6661196 | 2020 CV3 PS Hair in Motion Apprenticeship Training Program | 05H | LMCSV | \$12,408.00 |
| | | | 6677606 | 2020 CV3 PS Hair in Motion Apprenticeship Training Program | 05H | LMCSV | \$12,848.00 |
| | | | 6683794 | 2020 CV3 PS Hair in Motion Apprenticeship Training Program | 05H | LMCSV | \$12,518.00 |
| | | | 6683931 | 2020 CV3 PS Hair in Motion Apprenticeship Training Program | 05H | LMCSV | \$3,618.00 |
| Total | | | | | | | \$8,750,447.23 |

LINE 16 DETAIL: ACTIVITIES INCLUDED IN THE COMPUTATION OF LINE 16

| Plan Year | IDIS Project | IDIS Activity | Voucher Number | Activity Name | Matrix Code | National Objective | Drawn Amount |
|-----------|--------------|------------------|-------------------|--|----------------|-----------------------|--------------|
| 2020 | 2 | 4399 | 6418788 | 2020 CV CIP Winter Park Housing Authority (Tuscany) | 05Z | LMC | \$7,500.00 |
| | | | 6511509 | 2020 CV CIP Winter Park Housing Authority (Tuscany) | 05Z | LMC | \$8,500.00 |
| | 3 | 4380 | 6457621 | 2020 CV PS Center for Independent Living | 05B | LMC | \$4,875.79 |
| | | | 6458995 | 2020 CV PS Center for Independent Living | 05B | LMC | \$5,009.92 |
| | | | 6459030 | 2020 CV PS Center for Independent Living | 05B | LMC | \$5,752.15 |
| | | | 6479727 | 2020 CV PS Center for Independent Living | 05B | LMC | \$8,014.88 |
| | | | 6479764 | 2020 CV PS Center for Independent Living | 05B | LMC | \$5,516.21 |
| | | | 6486202 | 2020 CV PS Center for Independent Living | 05B | LMC | \$4,469.20 |
| | | | 6486312 | 2020 CV PS Center for Independent Living | 05B | LMC | \$5,096.68 |
| | | | 6512767 | 2020 CV PS Center for Independent Living | 05B | LMC | \$400.00 |
| | | | 6512780 | 2020 CV PS Center for Independent Living | 05B | LMC | \$400.00 |
| | | | 6512799 | 2020 CV PS Center for Independent Living | 05B | LMC | \$400.00 |
| | | | 6512808 | 2020 CV PS Center for Independent Living | 05B | LMC | \$400.00 |
| | | | 6512830 | 2020 CV PS Center for Independent Living | 05B | LMC | \$400.00 |
| | | | 6542091 | 2020 CV PS Center for Independent Living | 05B | LMC | \$2,099.61 |
| | | | 6546360 | 2020 CV PS Center for Independent Living | 05B | LMC | \$4,512.75 |
| | | | 6546372 | 2020 CV PS Center for Independent Living | 05B | LMC | \$1,117.98 |
| | | | 6547223 | 2020 CV PS Center for Independent Living | 05B | LMC | \$1,134.84 |
| | | 4381 | 6435037 | 2020 CV PS Coalition for the Homeless | 03T | LMC | \$1,189.18 |
| | | | 6449378 | 2020 CV PS Coalition for the Homeless | 03T | LMC | \$8,663.72 |
| | | | 6461017 | 2020 CV PS Coalition for the Homeless | 03T | LMC | \$2,444.80 |
| | | | 6462315 | 2020 CV PS Coalition for the Homeless | 03T | LMC | \$17,925.84 |
| | | | 6462655 | 2020 CV PS Coalition for the Homeless | 03T | LMC | \$5,713.73 |
| | | | 6465853 | 2020 CV PS Coalition for the Homeless | 03T | LMC | \$8,074.64 |
| | | | 6469302 | 2020 CV PS Coalition for the Homeless | 03T | LMC | \$31,422.80 |
| | | | 6472924 | 2020 CV PS Coalition for the Homeless | 03T | LMC | \$19,703.33 |
| | | | 6491099 | 2020 CV PS Coalition for the Homeless | 03T | LMC | \$27,621.07 |
| | | | 6507696 | 2020 CV PS Coalition for the Homeless | 03T | LMC | \$23,711.63 |
| | | | 6519329 | 2020 CV PS Coalition for the Homeless | 03T | LMC | \$31,706.55 |
| | | | 6519945 | 2020 CV PS Coalition for the Homeless | 03T | LMC | \$31,591.75 |
| | | | 6546590 | 2020 CV PS Coalition for the Homeless | 03T | LMC | \$1,833.31 |
| | | | 6552247 | 2020 CV PS Coalition for the Homeless | 03T | LMC | \$64,542.86 |
| | | | 6552270 | 2020 CV PS Coalition for the Homeless | 03T | LMC | \$55,118.92 |
| | | | 6558131 | 2020 CV PS Coalition for the Homeless | 03T | LMC | \$55,379.20 |
| | | 4382 | 6454713 | 2020 CV PS Community Coordinated Care for the Children | 05L | LMC | \$3,798.44 |
| | | | 6457063 | 2020 CV PS Community Coordinated Care for the Children | 05L | LMC | \$9,731.99 |
| | | | 6457452 | 2020 CV PS Community Coordinated Care for the Children | 05L | LMC | \$10,934.24 |
| | | | 6475338 | 2020 CV PS Community Coordinated Care for the Children | 05L | LMC | \$9,258.86 |
| | | | | | | | |



DATE: TIME: PAGE:

11-30-23

10:56

11

| Plan Year | IDIS Project | IDIS Activity | Voucher Number | Activity Name | Matrix Code | National Objective | Drawn Amount |
|-----------|--------------|------------------|--------------------|---|----------------|-----------------------|----------------------------|
| 2020 | 3 | 4382 | 6475340 | 2020 CV PS Community Coordinated Care for the Children | 05L | LMC | \$4,674.74 |
| | | | 6482818 | 2020 CV PS Community Coordinated Care for the Children | 05L | LMC | \$9,702.44 |
| | | | 6483034 | 2020 CV PS Community Coordinated Care for the Children | 05L | LMC | \$7,962.02 |
| | | | 6509325 | 2020 CV PS Community Coordinated Care for the Children | 05L | LMC | \$6,318.83 |
| | | | 6520060 | 2020 CV PS Community Coordinated Care for the Children | 05L | LMC | \$52,905.32 \$10,848,57 |
| | | | 6543810 6544017 | 2020 CV PS Community Coordinated Care for the Children 2020 CV PS Community Coordinated Care for the Children | 05L 05L | LMC LMC | \$10,848.57 \$8,346.43 |
| | | | 6544025 | 2020 CV PS Community Coordinated Care for the Children | 05L | LMC | \$9,239.79 |
| | | 4383 | 6446695 | 2020 CV PS Community Legal Service | 05C | LMC | \$7,242.34 |
| | | 1000 | 6449480 | 2020 CV PS Community Legal Service | 05C | LMC | \$17,772.08 |
| | | | 6459078 | 2020 CV PS Community Legal Service | 05C | LMC | \$13,885.83 |
| | | | 6479410 | 2020 CV PS Community Legal Service | 05C | LMC | \$52,382.01 |
| | | | 6496433 | 2020 CV PS Community Legal Service | 05C | LMC | \$13,143.22 |
| | | | 6497149 | 2020 CV PS Community Legal Service | 05C | LMC | \$10,847.82 |
| | | | 6498356 | 2020 CV PS Community Legal Service | 05C | LMC | \$43,647.22 |
| | | | 6502683 | 2020 CV PS Community Legal Service | 05C | LMC | \$18,010.75 |
| | | | 6547024 | 2020 CV PS Community Legal Service | 05C | LMC | \$14,712.52 |
| | | | 6547182 | 2020 CV PS Community Legal Service | 05C | LMC | \$25,194.94 |
| | | | 6547205 | 2020 CV PS Community Legal Service | 05C | LMC | \$13,762.59 |
| | | | 6551169 | 2020 CV PS Community Legal Service | 05C | LMC | \$9,991.01 |
| | | | 6564730 | 2020 CV PS Community Legal Service | 05C | LMC | \$21.93 |
| | | | 6564734 | 2020 CV PS Community Legal Service | 05C | LMC | \$115.94 |
| | | | 6566462 | 2020 CV PS Community Legal Service | 05C | LMC | \$318.35 |
| | | | 6567846 6568963 | 2020 CV PS Community Legal Service | 05C 05C | LMC LMC | \$401.63 |
| | | 4384 | 6455380 | 2020 CV PS Community Legal Service 2020 CV PS Covenant House Florida | 03T | LMC | \$164.90 \$3,360.88 |
| | | 4304 | 6461321 | 2020 CV PS Covenant House Florida | 03T | LMC | \$3,885.1 ₄ |
| | | | 6467626 | 2020 CV PS Covenant House Florida | 03T | LMC | \$4,197.08 |
| | | | 6472256 | 2020 CV PS Covenant House Florida | 03T | LMC | \$10,719.36 |
| | | | 6478002 | 2020 CV PS Covenant House Florida | 03T | LMC | \$8,034.54 |
| | | | 6480082 | | 03T | LMC | \$6,240.63 |
| | | | 6505578 | 2020 CV PS Covenant House Florida | 03T | LMC | \$5,322.1 |
| | | | 6505679 | 2020 CV PS Covenant House Florida | 03T | LMC | \$6,211.99 |
| | | | 6507627 | 2020 CV PS Covenant House Florida | 03T | LMC | \$5,314.03 |
| | | | 6552920 | 2020 CV PS Covenant House Florida | 03T | LMC | \$6,397.8 |
| | | | 6552987 | 2020 CV PS Covenant House Florida | 03T | LMC | \$3,257.43 |
| | | 4385 | 6485748 | 2020 CV PS Hispanic Federation | 05X | LMH | \$1,878.3 |
| | | | 6498281 | 2020 CV PS Hispanic Federation | 05X | LMH | \$10,167.85 |
| | | | 6498631 | • | 05X | LMH | \$9,805.98 |
| | | | 6549877 | • | 05X | LMH | \$43,970.08 |
| | | | 6549878 | 2020 CV PS Hispanic Federation | 05X | LMH | \$51,633.80 |
| | | | 6550152 | • | 05X | LMH | \$22,049.82 |
| | | | 6550231 6551765 | 2020 CV PS Hispanic Federation 2020 CV PS Hispanic Federation | 05X 05X | LMH LMH | \$24,278.29 \$3,792.93 |
| | | | 6551922 | 2020 CV PS Hispanic Federation | 05X | LMH | \$48,041.74 |
| | | 4387 | 6457067 | 2020 CV PS Jewish Family Services (Rental Assistance) | 05Q | LMC | \$693.9 |
| | | 4307 | 6457072 | 2020 CV PS Jewish Family Services (Rental Assistance) | 05Q | LMC | \$2,827.89 |
| | | | 6457076 | 2020 CV PS Jewish Family Services (Rental Assistance) | 05Q | LMC | \$143,402.05 |
| | | | 6468997 | 2020 CV PS Jewish Family Services (Rental Assistance) | 05Q | LMC | \$551.57 |
| | | | 6469586 | 2020 CV PS Jewish Family Services (Rental Assistance) | 05Q | LMC | \$120,131.4 |
| | | | 6472986 | 2020 CV PS Jewish Family Services (Rental Assistance) | 05Q | LMC | \$160,928.16 |
| | | | 6473354 | 2020 CV PS Jewish Family Services (Rental Assistance) | 05Q | LMC | \$144,121.8° |
| | | | 6492215 | 2020 CV PS Jewish Family Services (Rental Assistance) | 05Q | LMC | \$4,466.62 |
| | | | 6519884 | 2020 CV PS Jewish Family Services (Rental Assistance) | 05Q | LMC | \$463.5 |
| | | | 6543994 | 2020 CV PS Jewish Family Services (Rental Assistance) | 05Q | LMC | \$59,224.73 |
| | | | 6544028 | 2020 CV PS Jewish Family Services (Rental Assistance) | 05Q | LMC | \$102,537.6 |
| | | | 6546409 | 2020 CV PS Jewish Family Services (Rental Assistance) | 05Q | LMC | \$276,500.6 |
| | | 4388 | 6461314 | 2020 CV PS Jewish Family Services (Food Pantry staff) | 05W | LMC | \$3,635.94 |
| | | | 6461315 | 2020 CV PS Jewish Family Services (Food Pantry staff) | 05W | LMC | \$3,945.84 |
| | | | 6461316 | 2020 CV PS Jewish Family Services (Food Pantry staff) | 05W | LMC | \$3,839.09 |
| | | | 6470236 | 2020 CV PS Jewish Family Services (Food Pantry staff) | 05W | LMC | \$4,241.3 |



DATE: TIME: PAGE:

| ORANGE | COUNTY | , FL |
|--------|--------|------|
|--------|--------|------|

| Plan Year | IDIS Project | IDIS Activity | Voucher Number | Activity Name | Matrix Code | National Objective | Drawn Amount |
|-----------|--------------|------------------|-------------------|---|----------------|-----------------------|----------------------------|
| 2020 | 3 | 4388 | 6470242 | 2020 CV PS Jewish Family Services (Food Pantry staff) | 05W | LMC | \$3,555.20 |
| | | | 6470381 | 2020 CV PS Jewish Family Services (Food Pantry staff) | 05W | LMC | \$4,242.99 |
| | | | 6479860 | 2020 CV PS Jewish Family Services (Food Pantry staff) | 05W | LMC | \$3,752.96 |
| | | | 6492053 | 2020 CV PS Jewish Family Services (Food Pantry staff) | 05W | LMC | \$3,752.96 |
| | | | 6513577 | 2020 CV PS Jewish Family Services (Food Pantry staff) | 05W | LMC | \$4,033.64 |
| | | 4389 | 6494330 | 2020 CV PS LifeStream Behavioral Center | 03T | LMC | \$4,824.84 |
| | | | 6498686 | 2020 CV PS LifeStream Behavioral Center | 03T | LMC | \$8,887.82 |
| | | | 6498687 | 2020 CV PS LifeStream Behavioral Center | 03T | LMC | \$11,342.07 |
| | | | 6515945 | 2020 CV PS LifeStream Behavioral Center | 03T | LMC | \$140.50 |
| | | | 6530323 | 2020 CV PS LifeStream Behavioral Center | 03T | LMC | \$2,254.18 |
| | | | 6546663 | 2020 CV PS LifeStream Behavioral Center | 03T | LMC | \$3,589.84 |
| | | | 6546664 | 2020 CV PS LifeStream Behavioral Center | 03T | LMC | \$1,700.00 |
| | | | 6579301 | 2020 CV PS LifeStream Behavioral Center | 03T | LMC | \$3,510.75 |
| | | 4390 | 6459079 | 2020 CV PS Seniors First | 05A | LMC | \$2,899.23 |
| | | | 6459081 | 2020 CV PS Seniors First | 05A | LMC | \$12,451.34 |
| | | | 6460464 | 2020 CV PS Seniors First | 05A | LMC | \$1,811.28 |
| | | | 6460469 | 2020 CV PS Seniors First | 05A | LMC | \$1,710.09 |
| | | | 6466539 | 2020 CV PS Seniors First | 05A | LMC | \$1,851.16 |
| | | | 6500879 | 2020 CV PS Seniors First | 05A | LMC | \$16,734.60 |
| | | | 6529166 | 2020 CV PS Seniors First | 05A | LMC | \$2,654.01 |
| | | | 6529182 | 2020 CV PS Seniors First | 05A | LMC | \$1,268.28 |
| | | | 6547387 | 2020 CV PS Seniors First | 05A | LMC | \$31,638.17 |
| | | | 6551545 | 2020 CV PS Seniors First | 05A | LMC | \$31,168.20 |
| | | | 6551689 | 2020 CV PS Seniors First | 05A | LMC | \$32,806.72 |
| | | | 6552886 | 2020 CV PS Seniors First | 05A | LMC | \$23,006.43 |
| | | 4391 | 6416548 | 2020 CV PS SOS by Urbander | 05H | LMA | \$3,000.00 |
| | | | 6461317 | 2020 CV PS SOS by Urbander | 05H | LMA | \$1,500.00 |
| | | | 6461319 | 2020 CV PS SOS by Urbander | 05H | LMA | \$1,500.00 |
| | | | 6496418 | 2020 CV PS SOS by Urbander | 05H | LMA | \$750.00 |
| | | | 6508604 | 2020 CV PS SOS by Urbander | 05H | LMA | \$750.00 |
| | | | 6515084 | 2020 CV PS SOS by Urbander | 05H | LMA | \$4,750.00 |
| | | | 6551623 | 2020 CV PS SOS by Urbander | 05H | LMA | \$4,950.00 |
| | | | 6551673 | 2020 CV PS SOS by Urbander | 05H | LMA | \$4,000.00 |
| | | | 6551851 | 2020 CV PS SOS by Urbander | 05H | LMA | \$1,500.00 |
| | | | 6551853 | 2020 CV PS SOS by Urbander | 05H | LMA | \$750.00 |
| | | 4000 | 6551854 | 2020 CV PS SOS by Urbander | 05H | LMA | \$750.00 |
| | | 4392 | 6500198 | 2020 CV PS The Jobs Partnership | 05H | LMC | \$5,832.66 |
| | | | | 2020 CV PS The Jobs Partnership | 05H | LMC | \$5,068.30 |
| | | | | 2020 CV PS The Jobs Partnership | 05H | LMC | \$5,398.90 |
| | | | | 2020 CV PS The Jobs Partnership | 05H | LMC | \$5,148.82 |
| | | | | 2020 CV PS The Jobs Partnership | 05H | LMC | \$3,755.51 |
| | | | 6521281 | • | 05H | LMC | \$4,399.80 |
| | | | | 2020 CV PS The John Partnership | 05H | LMC | \$6,205.46 |
| | | | | 2020 CV PS The Jobs Partnership | 05H | LMC | \$4,546.82 |
| | | | 6593135 | • | 05H | LMC | \$4,690.25 |
| | | 4000 | 6593138 | 2020 CV PS The Jobs Partnership | 05H | LMC | \$4,655.55 |
| | | 4393 | 6489520 | 2020 CV PS United Against Poverty | 05Z | LMC | \$8,210.06 |
| | | | 6489522 | ů , | 05Z 05Z | LMC | \$7,873.87 |
| | | | 6489801 | , | | LMC | \$9,972.36 |
| | | | 6491171 | 2020 CV PS United Against Poverty | 05Z | LMC | \$22,455.42 |
| | | | 6491181 | 2020 CV PS United Against Poverty | 05Z | LMC | \$16,340.56 |
| | | | 6491509 | 2020 CV PS United Against Poverty | 05Z | LMC | \$16,497.07 |
| | | | 6491512 | ů , | 05Z 05Z | LMC | \$16,492.94 \$17,058,24 |
| | | | 6491514 | 2020 CV PS United Against Poverty | | LMC | \$17,058.24 \$23,335,63 |
| | | | 6494370 | ğ , | 05Z | LMC | \$23,335.62 \$13,435,26 |
| | | | 6494384 | , | 05Z | LMC | \$13,435.26 \$13,365,22 |
| | | | 6500830 | 2020 CV PS United Against Poverty | 05Z | LMC | \$13,365.22 \$18,065,50 |
| | | 4204 | 6523107 | 2020 CV PS United Against Poverty | 05Z | LMC | \$18,965.50 \$425.75 |
| | | 4394 | 6499684 | 2020 CV PS Grand Avenue (Pathlight Home for Covid) | 05Z | LMC | \$435.75 \$2,421.16 |
| | | | 6499738 | 2020 CV PS Grand Avenue (Pathlight Home for Covid) | 05Z | LMC LMC | \$2,421.16 \$2,837.88 |
| | | | 0499703 | 2020 CV PS Grand Avenue (Pathlight Home for Covid) | 05Z | LIVIO | \$2,837.88 |
| | | | | | | | |



DATE: TIME: PAGE:

| ORANGE | COUNTY | , FL |
|--------|--------|------|
|--------|--------|------|

| Plan Year | IDIS Project | IDIS Activity | Voucher Number | Activity Name | Matrix Code | National Objective | Drawn Amount |
|-----------|--------------|------------------|-------------------|---|----------------|-----------------------|--------------|
| 2020 | 3 | 4394 | 6508491 | 2020 CV PS Grand Avenue (Pathlight Home for Covid) | 05Z | LMC | \$7,427.98 |
| | | | 6508582 | 2020 CV PS Grand Avenue (Pathlight Home for Covid) | 05Z | LMC | \$4,840.88 |
| | | | 6508594 | 2020 CV PS Grand Avenue (Pathlight Home for Covid) | 05Z | LMC | \$6,621.79 |
| | | | 6531581 | 2020 CV PS Grand Avenue (Pathlight Home for Covid) | 05Z | LMC | \$4,179.68 |
| | | | 6534482 | 2020 CV PS Grand Avenue (Pathlight Home for Covid) | 05Z | LMC | \$1,642.64 |
| | | | 6534640 | 2020 CV PS Grand Avenue (Pathlight Home for Covid) | 05Z | LMC | \$3,610.24 |
| | 18 | 4751 | 6665580 | 2020 CV3 CIP Jewish Family Sercices (Food Pantry) | 05W | LMC | \$41,711.03 |
| | 19 | 4650 | 6610964 | 2020 CV3 PS Aspire (Detox Program) | 05F | LMC | \$8,947.75 |
| | | | 6610965 | 2020 CV3 PS Aspire (Detox Program) | 05F | LMC | \$11,811.03 |
| | | | 6611230 | 2020 CV3 PS Aspire (Detox Program) | 05F | LMC | \$10,379.39 |
| | | | 6628797 | 2020 CV3 PS Aspire (Detox Program) | 05F | LMC | \$18,611.32 |
| | | | 6634566 | 2020 CV3 PS Aspire (Detox Program) | 05F | LMC | \$22,906.24 |
| | | | 6634584 | 2020 CV3 PS Aspire (Detox Program) | 05F | LMC | \$18,611.32 |
| | | | 6654874 | 2020 CV3 PS Aspire (Detox Program) | 05F | LMC | \$17,179.68 |
| | | | 6676281 | 2020 CV3 PS Aspire (Detox Program) | 05F | LMC | \$21,474.60 |
| | | | 6676282 | 2020 CV3 PS Aspire (Detox Program) | 05F | LMC | \$3,221.19 |
| | | | 6676285 | 2020 CV3 PS Aspire (Detox Program) | 05F | LMC | \$3,937.01 |
| | | | 6676323 | 2020 CV3 PS Aspire (Detox Program) | 05F | LMC | \$3,221.19 |
| | | | 6676325 | 2020 CV3 PS Aspire (Detox Program) | 05F | LMC | \$1,431.64 |
| | | | 6676327 | 2020 CV3 PS Aspire (Detox Program) | 05F | LMC | \$3,579.10 |
| | | | 6678610 | 2020 CV3 PS Aspire (Detox Program) | 05F | LMC | \$21,832.51 |
| | | 4651 | 6623159 | 2020 CV3 PS Catholic Charities (food Pantry) | 05W | LMA | \$1,508.61 |
| | | | 6623164 | 2020 CV3 PS Catholic Charities (food Pantry) | 05W | LMA | \$2,524.61 |
| | | | 6623169 | 2020 CV3 PS Catholic Charities (food Pantry) | 05W | LMA | \$2,532.50 |
| | | | 6623180 | 2020 CV3 PS Catholic Charities (food Pantry) | 05W | LMA | \$3,799.61 |
| | | | 6623205 | 2020 CV3 PS Catholic Charities (food Pantry) | 05W | LMA | \$2,535.96 |
| | | | 6623211 | 2020 CV3 PS Catholic Charities (food Pantry) | 05W | LMA | \$2,535.96 |
| | | | 6623218 | 2020 CV3 PS Catholic Charities (food Pantry) | 05W | LMA | \$2,540.78 |
| | | | 6623223 | 2020 CV3 PS Catholic Charities (food Pantry) | 05W | LMA | \$2,524.61 |
| | | | 6641990 | 2020 CV3 PS Catholic Charities (food Pantry) | 05W | LMA | \$3,047.80 |
| | | | 6655699 | 2020 CV3 PS Catholic Charities (food Pantry) | 05W | LMA | \$4,377.81 |
| | | | 6669033 | 2020 CV3 PS Catholic Charities (food Pantry) | 05W | LMA | \$2,071.75 |
| | | 4652 | 6614625 | 2020 CV3 PS Catholic Charities (housing stability) | 05U | LMC | \$3,272.38 |
| | | | 6614647 | 2020 CV3 PS Catholic Charities (housing stability) | 05U | LMC | \$4,959.43 |
| | | | 6614651 | 2020 CV3 PS Catholic Charities (housing stability) | 05U | LMC | \$3,295.47 |
| | | | 6614655 | 2020 CV3 PS Catholic Charities (housing stability) | 05U | LMC | \$699.38 |
| | | | 6614700 | 2020 CV3 PS Catholic Charities (housing stability) | 05U | LMC | \$3,389.80 |
| | | | 6614714 | 2020 CV3 PS Catholic Charities (housing stability) | 05U | LMC | \$3,270.93 |
| | | | 6614718 | 2020 CV3 PS Catholic Charities (housing stability) | 05U | LMC | \$3,271.33 |
| | | | 6614724 | 2020 CV3 PS Catholic Charities (housing stability) | 05U | LMC | \$2,774.09 |
| | | | 6656767 | 2020 CV3 PS Catholic Charities (housing stability) | 05U | LMC | \$7,606.60 |
| | | | 6656817 | 2020 CV3 PS Catholic Charities (housing stability) | 05U | LMC | \$5,558.66 |
| | | | 6666459 | 2020 CV3 PS Catholic Charities (housing stability) | 05U | LMC | \$4,656.65 |
| | | | 6684964 | 2020 CV3 PS Catholic Charities (housing stability) | 05U | LMC | \$1,094.94 |
| | | | 6684968 | 2020 CV3 PS Catholic Charities (housing stability) | 05U | LMC | \$1,639.82 |
| | | | 6684973 | 2020 CV3 PS Catholic Charities (housing stability) | 05U | LMC | \$1,258.85 |
| | | | 6684976 | 2020 CV3 PS Catholic Charities (housing stability) | 05U | LMC | \$974.17 |
| | | | 6684980 | 2020 CV3 PS Catholic Charities (housing stability) | 05U | LMC | \$1,222.21 |
| | | | 6684984 | 2020 CV3 PS Catholic Charities (housing stability) | 05U | LMC | \$1,055.29 |
| | | 4653 | 6604603 | 2020 CV3 PS Coalition for the Homeless | 05H | LMC | \$2,832.85 |
| | | | 6610067 | 2020 CV3 PS Coalition for the Homeless | 05H | LMC | \$11,605.47 |
| | | | 6610070 | 2020 CV3 PS Coalition for the Homeless | 05H | LMC | \$8,413.41 |
| | | | 6612028 | 2020 CV3 PS Coalition for the Homeless | 05H | LMC | \$10,992.54 |
| | | | 6612038 | 2020 CV3 PS Coalition for the Homeless | 05H | LMC | \$5,091.72 |
| | | | 6612053 | 2020 CV3 PS Coalition for the Homeless | 05H | LMC | \$8,714.71 |
| | | | 6624505 | 2020 CV3 PS Coalition for the Homeless | 05H | LMC | \$12,723.71 |
| | | | 6653767 | 2020 CV3 PS Coalition for the Homeless | 05H | LMC | \$12,831.37 |
| | | | 6655013 | 2020 CV3 PS Coalition for the Homeless | 05H | LMC | \$9,072.82 |
| | | | 6728302 | | 05H | LMC | \$8,326.85 |
| | | | 6732631 | 2020 CV3 PS Coalition for the Homeless | 05H | LMC | \$7,101.63 |
| | | 4654 | 6571046 | 2020 CV3 PS Community Coordinated Care for Children | 05L | LMC | \$39,719.02 |
| | | - | | . 9 | | = | , , |



DATE: TIME: PAGE:

| Plan Year | IDIS Project | IDIS Activity | Voucher Number | Activity Name | Matrix Code | National Objective | Drawn Amount |
|-----------|--------------|------------------|--------------------|---|----------------|-----------------------|----------------------------|
| 2020 | 19 | 4654 | 6571057 | 2020 CV3 PS Community Coordinated Care for Children | 05L | LMC | \$4,924.05 |
| | | | 6571060 | 2020 CV3 PS Community Coordinated Care for Children | 05L | LMC | \$23,947.12 |
| | | | 6603154 | 2020 CV3 PS Community Coordinated Care for Children | 05L | LMC | \$35,770.98 |
| | | | 6607799 | 2020 CV3 PS Community Coordinated Care for Children | 05L | LMC | \$21,569.81 |
| | | | 6608221 | 2020 CV3 PS Community Coordinated Care for Children | 05L | LMC | \$12,753.17 |
| | | | 6621746 | 2020 CV3 PS Community Coordinated Care for Children | 05L | LMC | \$12,535.12 |
| | | | 6634678 | 2020 CV3 PS Community Coordinated Care for Children | 05L | LMC | \$13,554.15 |
| | | | 6643103 | 2020 CV3 PS Community Coordinated Care for Children | 05L | LMC | \$14,999.64 |
| | | | 6647012 | 2020 CV3 PS Community Coordinated Care for Children | 05L | LMC | \$11,125.96 |
| | | | 6665631 | 2020 CV3 PS Community Coordinated Care for Children | 05L | LMC | \$11,657.05 |
| | | 4055 | 6678944 | 2020 CV3 PS Community Coordinated Care for Children | 05L | LMC | \$4,759.42 |
| | | 4655 | 6604523 | 2020 CV3 PS Community Legal Services of Mid Florida | 05C | LMC | \$13,424.96 |
| | | | 6605927 | 2020 CV3 PS Community Legal Services of Mid Florida | 05C | LMC | \$12,910.30 |
| | | | 6609318 | 2020 CV3 PS Community Legal Services of Mid Florida | 05C | LMC | \$11,215.47 |
| | | | 6612114 | 2020 CV3 PS Community Legal Services of Mid Florida | 05C | LMC | \$10,476.54 |
| | | | 6626987 6636238 | 2020 CV3 PS Community Legal Services of Mid Florida 2020 CV3 PS Community Legal Services of Mid Florida | 05C 05C | LMC LMC | \$13,350.32 |
| | | | 6637608 | 2020 CV3 PS Community Legal Services of Mid Florida | 05C | LMC | \$20,484.27 \$13,201,46 |
| | | | 6655706 | , , | 05C | LMC | \$13,291.46 \$25,035,20 |
| | | | 6662604 | 2020 CV3 PS Community Legal Services of Mid Florida 2020 CV3 PS Community Legal Services of Mid Florida | 05C | LMC | \$25,035.20 \$17,416.23 |
| | | | 6679280 | 2020 CV3 PS Community Legal Services of Mid Florida | 05C | LMC | \$33,936.05 |
| | | | 6682018 | 2020 CV3 PS Community Legal Services of Mid Florida | 05C | LMC | \$54,493.25 |
| | | | 6683456 | 2020 CV3 PS Community Legal Services of Mid Florida | 05C | LMC | \$1,387.34 |
| | | | 6684770 | 2020 CV3 PS Community Legal Services of Mid Florida | 05C | LMC | \$1,710.71 |
| | | | 6687534 | 2020 CV3 PS Community Legal Services of Mid Florida | 05C | LMC | \$2,974.70 |
| | | | 6689523 | 2020 CV3 PS Community Legal Services of Mid Florida | 05C | LMC | \$4,400.00 |
| | | | 6697919 | 2020 CV3 PS Community Legal Services of Mid Florida | 05C | LMC | \$47,046.50 |
| | | 4656 | 6603128 | 2020 CV3 PS Covenant House Florida | 05D | LMC | \$2,472.51 |
| | | | 6605536 | 2020 CV3 PS Covenant House Florida | 05D | LMC | \$6,020.78 |
| | | | 6605547 | 2020 CV3 PS Covenant House Florida | 05D | LMC | \$4,287.61 |
| | | | 6608264 | 2020 CV3 PS Covenant House Florida | 05D | LMC | \$3,992.19 |
| | | | 6609322 | 2020 CV3 PS Covenant House Florida | 05D | LMC | \$4,328.08 |
| | | | 6609329 | 2020 CV3 PS Covenant House Florida | 05D | LMC | \$3,345.62 |
| | | | 6634688 | 2020 CV3 PS Covenant House Florida | 05D | LMC | \$2,377.79 |
| | | | 6637592 | 2020 CV3 PS Covenant House Florida | 05D | LMC | \$3,963.58 |
| | | | 6661635 | 2020 CV3 PS Covenant House Florida | 05D | LMC | \$5,303.69 |
| | | | 6662587 | 2020 CV3 PS Covenant House Florida | 05D | LMC | \$4,053.65 |
| | | | 6676520 | 2020 CV3 PS Covenant House Florida | 05D | LMC | \$4,060.84 |
| | | | 6688731 | 2020 CV3 PS Covenant House Florida | 05D | LMC | \$4,212.50 |
| | | | 6717831 | 2020 CV3 PS Covenant House Florida | 05D | LMC | \$3,854.68 |
| | | | 6735785 | 2020 CV3 PS Covenant House Florida | 05D | LMC | \$4,089.82 |
| | | 4657 | 6568959 | 2020 CV3 PS Grand Ave (job readiness) | 05H | LMA | \$3,580.00 |
| | | | 6574697 | 2020 CV3 PS Grand Ave (job readiness) | 05H | LMA | \$4,907.62 |
| | | | 6612632 | 2020 CV3 PS Grand Ave (job readiness) | 05H | LMA | \$8,621.47 |
| | | | 6612656 | 2020 CV3 PS Grand Ave (job readiness) | 05H | LMA | \$8,603.09 |
| | | | 6619456 | 2020 CV3 PS Grand Ave (job readiness) | 05H | LMA | \$11,071.71 |
| | | | 6621694 | 2020 CV3 PS Grand Ave (job readiness) | 05H | LMA | \$8,635.79 |
| | | | 6628135 | 2020 CV3 PS Grand Ave (job readiness) | 05H | LMA | \$8,526.18 |
| | | | 6634669 | 2020 CV3 PS Grand Ave (job readiness) | 05H | LMA | \$8,644.44 |
| | | | 6637850 | 2020 CV3 PS Grand Ave (job readiness) | 05H | LMA | \$7,209.84 |
| | | | 6655109 | 2020 CV3 PS Grand Ave (job readiness) | 05H | LMA | \$11,369.56 |
| | | | 6666965 | 2020 CV3 PS Grand Ave (job readiness) | 05H | LMA | \$7,051.33 |
| | | 4050 | 6680539 | 2020 CV3 PS Grand Ave (job readiness) | 05H | LMA | \$7,972.35 |
| | | 4658 | 6591182 | 2020 CV3 PS Health Care Center for the Homeless | 05M | LMA | \$34,277.60 |
| | | | 6591183 | 2020 CV3 PS Health Care Center for the Homeless | 05M | LMA | \$59,805.76 |
| | | | 6593250 | 2020 CV3 PS Health Care Center for the Homeless | 05M | LMA | \$36,869.72 |
| | | | 6593543 | 2020 CV3 PS Health Care Center for the Homeless | 05M | LMA | \$51,315.85 |
| | | | 6610958 | 2020 CV3 PS Health Care Center for the Homeless | 05M | LMA | \$44,649.49 |
| | | | 6618063 | 2020 CV3 PS Health Care Center for the Homeless | 05M | LMA | \$35,806.75 |
| | | | 6618108 | 2020 CV3 PS Health Care Center for the Homeless | 05M | LMA | \$33,381.96 |
| | | | 6633046 | 2020 CV3 PS Health Care Center for the Homeless | 05M | LMA | \$34,047.30 |
| | | | | | | | |



11-30-23 DATE: TIME: PAGE:

10:56

15

ORANGE COUNTY , FL

| | Plan Year | IDIS Project | IDIS Activity | Voucher Number | Activity Name | Matrix Code | National Objective | Drawn Amount |
|--|-----------|--------------|------------------|-------------------|---|----------------|-----------------------|--------------|
| 6676525 2020 CV3 PS Health Care Center for the Horndees | 2020 | 19 | 4658 | 6647090 | 2020 CV3 PS Health Care Center for the Homeless | 05M | LMA | \$22,491.04 |
| B86058.2 2020 CV3 PS Harbit Care Center for the Homeless | | | | | 2020 CV3 PS Health Care Center for the Homeless | 05M | LMA | \$22,448.99 |
| 6881980 2002 OV3 PS Health Care Center for the Horméless OSM LMA \$1,961.71 4659 6689688 2002 OV3 PS Health Care Center for the Horméless OSM LMA \$1,961.71 4659 6569968 2002 OV3 PS Halpsanie Federatino (housing stability) OSX LMC \$3,347.64 6569969 202 OV3 PS Halpsanie Federation (housing stability) OSX LMC \$3,447.64 660906 202 OV3 PS Halpsanie Federation (housing stability) OSX LMC \$3,447.64 660906 202 OV3 PS Halpsanie Federation (housing stability) OSX LMC \$3,447.64 6605051 202 OV3 PS Halpsanie Federation (housing stability) OSX LMC \$5,747.64 6605053 202 OV3 PS Halpsanie Federation (housing stability) OSX LMC \$3,495.64 6605053 202 OV3 PS Halpsanie Federation (housing stability) OSX LMC \$4,097.42 6605050 202 OV3 PS Halpsanie Federation (housing stability) OSX LMC \$4,097.42 6605050 202 OV3 PS Halpsanie Federation (housing stability) OSX LMC \$4,097.42 < | | | | | | | | |
| 4696 668988 2020 CV3 PS Heaght Care Centre for the Homeless OSM LMC \$3,040.00 650968 2020 CV3 PS Heighanic Federation (housing stability) OSX LMC \$3,047.64 650968 2020 CV3 PS Heighanic Federation (housing stability) OSX LMC \$3,347.64 6502467 2020 CV3 PS Heighanic Federation (housing stability) OSX LMC \$3,347.64 6603040 2020 CV3 PS Heighanic Federation (housing stability) OSX LMC \$3,347.64 6603041 2020 CV3 PS Heighanic Federation (housing stability) OSX LMC \$3,347.64 6603043 2020 CV3 PS Heighanic Federation (housing stability) OSX LMC \$3,407.42 6603031 2020 CV3 PS Heighanic Federation (housing stability) OSX LMC \$4,007.42 6603031 2020 CV3 PS Heighanic Federation (housing stability) OSX LMC \$4,007.42 6603032 2020 CV3 PS Heighanic Federation (housing stability) OSX LMC \$4,007.42 6603032 2020 CV3 PS Heighanic Federation (CV19 education and outreen) OSX LMC \$4,007.42 | | | | | | | | • • |
| 6669983 2020 CV3 PS Hispanic Federation (housing stability) | | | | | | | | |
| 6669694 202 CV SP S Hispanic Federation (housing stability) OSX LMC \$3,347.64 6692947 202 CV SP S Hispanic Federation (housing stability) OSX LMC \$3,347.64 6692947 202 CV SP S Hispanic Federation (housing stability) OSX LMC \$3,347.64 6606881 202 CV SP S Hispanic Federation (housing stability) OSX LMC \$5,771.46 66353831 202 CV SP S Hispanic Federation (housing stability) OSX LMC \$4,067.42 6635381 202 CV SP S Hispanic Federation (housing stability) OSX LMC \$4,067.42 6635381 202 CV SP S Hispanic Federation (housing stability) OSX LMC \$4,067.42 665382 202 CV SP S Hispanic Federation (housing stability) OSX LMC \$4,067.42 6660551 202 CV SP S Hispanic Federation (housing stability) OSX LMC \$4,067.42 6660512 202 CV SP S Hispanic Federation (housing stability) OSX LMC \$4,067.42 6660512 202 CV SP S Hispanic Federation (housing stability) OSX LMC \$4,067.42 6660512 | | | | | | | | • • |
| 6695965 2020 CV SP Hispanic Federation (housing stability) OSX LMC \$3,347.64 660064 2020 CV SP Hispanic Federation (housing stability) OSX LMC \$3,347.64 66006861 2020 CV SP SH Hispanic Federation (housing stability) OSX LMC \$3,347.64 66036871 2020 CV SP SH Hispanic Federation (housing stability) OSX LMC \$3,059.68 6633621 2020 CV SP SH Hispanic Federation (housing stability) OSX LMC \$4,097.42 6653642 2020 CV SP SH Hispanic Federation (housing stability) OSX LMC \$4,097.42 6665930 2020 CV SP SH Hispanic Federation (housing stability) OSX LMC \$4,097.42 66659402 2020 CV SP SH Hispanic Federation (housing stability) OSX LMC \$4,097.42 6680512 2020 CV SP SH Hispanic Federation (housing stability) OSX LMC \$4,097.42 668017 2020 CV SP SH Hispanic Federation (housing stability) OSX LMC \$8,409.74 668017 2020 CV SP SH Hispanic Federation (housing stability) OSX LMC \$8,409.73 67801 | | | 4659 | | , | | | • • |
| 6992467 2020 CV3 PS Hispanic Federation (housing stability) GSX LMC \$3,847.64 6009881 2020 CV3 PS Hispanic Federation (housing stability) GSX LMC \$5,771.45 6009881 2020 CV3 PS Hispanic Federation (housing stability) GSX LMC \$3,969.86 66353873 2020 CV3 PS Hispanic Federation (housing stability) GSX LMC \$4,097.42 6653487 2020 CV3 PS Hispanic Federation (housing stability) GSX LMC \$4,097.42 6654942 2020 CV3 PS Hispanic Federation (housing stability) GSX LMC \$4,097.42 6655953 2020 CV3 PS Hispanic Federation (housing stability) GSX LMC \$4,097.42 6688150 2020 CV3 PS Hispanic Federation (housing stability) GSX LMC \$4,097.42 668051 2020 CV3 PS Hispanic Federation (housing stability) GSX LMC \$4,097.42 668051 2020 CV3 PS Hispanic Federation (housing stability) GSX LMC \$4,097.42 669051 2020 CV3 PS Hispanic Federation (housing stability) GSX LMC \$3,497.52 66905 | | | | | | | | |
| 6803064 2020 CV3 PS Hispanic Federation (housing stability) 05X LMC \$3,847.64 68053531 2020 CV3 PS Hispanic Federation (housing stability) 05X LMC \$3,959.86 6853511 2020 CV3 PS Hispanic Federation (housing stability) 05X LMC \$4,969.42 6853421 2020 CV3 PS Hispanic Federation (housing stability) 05X LMC \$4,097.42 685342 2020 CV3 PS Hispanic Federation (housing stability) 05X LMC \$4,097.42 6865342 2020 CV3 PS Hispanic Federation (housing stability) 05X LMC \$4,097.42 68650523 2020 CV3 PS Hispanic Federation (housing stability) 05X LMC \$4,097.42 6860521 2020 CV3 PS Hispanic Federation (CV19 education and outreach) 05X LMC \$9,910 687076 2020 CV3 PS Hispanic Federation (CV19 education and outreach) 05M LMC \$1,314 687076 2020 CV3 PS Hispanic Federation (CV19 education and outreach) 05M LMC \$3,078.25 6871968 2020 CV3 PS Hispanic Federation (CV19 education and outreach) 05M LMC \$3,787.55 | | | | | | | | , , |
| 6605681 2020 CV3 PS Hispanic Federation (housing stability) | | | | | | | | • • |
| 6835331 2020 CV3 PS Hispanic Federation (housing stability) 05X LMC \$3,959.86 6833881 2020 CV3 PS Hispanic Federation (housing stability) 05X LMC \$4,007.42 6853842 2020 CV3 PS Hispanic Federation (housing stability) 05X LMC \$4,007.42 6853852 2020 CV3 PS Hispanic Federation (housing stability) 05X LMC \$4,007.42 6881953 2020 CV3 PS Hispanic Federation (housing stability) 05X LMC \$4,007.42 6881951 2020 CV3 PS Hispanic Federation (housing stability) 05X LMC \$4,007.42 6881952 2020 CV3 PS Hispanic Federation (housing stability) 05X LMC \$4,007.42 6881953 2020 CV3 PS Hispanic Federation (housing stability) 05X LMC \$4,007.42 6881951 2020 CV3 PS Hispanic Federation (housing stability) 05X LMC \$4,007.42 6881951 2020 CV3 PS Hispanic Federation (housing stability) 05X LMC \$4,007.42 688195 2020 CV3 PS Hispanic Federation (housing stability) 05X LMC \$4,007.42 688195 <t< td=""><td></td><td></td><td></td><td></td><td></td><td></td><td></td><td>• •</td></t<> | | | | | | | | • • |
| 6835511 2020 CV3 PS Hispanic Federation (housing stability) | | | | | | | | • • |
| 6653389 2020 CV3 PS Hispanic Federation (housing stability) 65X LMC \$4.097.42 6655402 2020 CV3 PS Hispanic Federation (housing stability) 65X LMC \$4.097.42 6685533 2020 CV3 PS Hispanic Federation (housing stability) 65X LMC \$4.097.42 6686512 2020 CV3 PS Hispanic Federation (housing stability) 65X LMC \$9.407.42 4660 658615 1 2020 CV3 PS Hispanic Federation (CV19 education and outreach) 05M LMC \$9.408.43 4660 658615 2 2020 CV3 PS Hispanic Federation (CV19 education and outreach) 05M LMC \$1.814.14 4661 8586127 2020 CV3 PS Hispanic Federation (CV19 education and outreach) 05M LMC \$3.042.81 4661 8586062 2020 CV3 PS Hispanic Federation (CV19 education and outreach) 05M LMC \$3.075.25 4661 8598660 2020 CV3 PS Hispanic Federation (CV19 education and outreach) 05M LMC \$3.075.25 4661 8598660 2020 CV3 PS Hispanic Federation (CV19 education and outreach) 05M LMC \$3.075.25 4661 | | | | | | | | • • |
| 6655462 2020 CV3 PS Hispanic Federation (housing stability) | | | | | , | | | |
| 6865592 2020 CV3 PS Hispanic Federation (housing stability) 05X LMC \$4,097.42 6860502 2020 CV3 PS Hispanic Federation (housing stability) 05X LMC \$9,097.42 6860510 2020 CV3 PS Hispanic Federation (hOV19 education and outreach) 05M LMC \$9,910 6861217 2020 CV3 PS Hispanic Federation (CV19 education and outreach) 05M LMC \$1,831.40 6851271 2020 CV3 PS Hispanic Federation (CV19 education and outreach) 05M LMC \$1,831.40 6851276 2020 CV3 PS Hispanic Federation (CV19 education and outreach) 05M LMC \$8,780.10 6851276 2020 CV3 PS Hispanic Federation (CV19 education and outreach) 05M LMC \$8,780.10 68503715 2020 CV3 PS Hispanic Federation (CV19 education and outreach) 05M LMC \$8,780.10 685027 2020 CV3 PS Hispanic Federation (CV19 education and outreach) 05M LMC \$8,013.33 685327 2020 CV3 PS Hispanic Federation (CV19 education and outreach) 05M LMC \$8,010.33 685327 2020 CV3 PS Hispanic Federation (CV19 education and outreach) 05M LM | | | | | | | | • • |
| 6880522 2020 CV3 PS Hispanic Federation (housing stability) 05X LMC \$4,097.42 4680 6560512 2020 CV3 PS Hispanic Federation (CV19 education and outreach) 05M LMC \$3,942.81 6580512 2020 CV3 PS Hispanic Federation (CV19 education and outreach) 05M LMC \$3,942.81 6581217 2020 CV3 PS Hispanic Federation (CV19 education and outreach) 05M LMC \$3,075.25 6581217 2020 CV3 PS Hispanic Federation (CV19 education and outreach) 05M LMC \$3,075.25 6571566 2020 CV3 PS Hispanic Federation (CV19 education and outreach) 05M LMC \$3,075.25 6633600 2020 CV3 PS Hispanic Federation (CV19 education and outreach) 05M LMC \$3,075.25 6605567 2020 CV3 PS Hispanic Federation (CV19 education and outreach) 05M LMC \$3,610.33 6605567 2020 CV3 PS Hispanic Federation (CV19 education and outreach) 05M LMC \$3,610.33 6635227 2020 CV3 PS Hispanic Federation (CV19 education and outreach) 05M LMC \$4,085.34 6630227 2020 CV3 PS Hispanic Federation (CV19 education and outreach) | | | | | | | | • • |
| 6688150 | | | | | | | | • • |
| 4660 6500512 2020 CV3 PS Hispanic Federation (CV19 education and outreach) | | | | | | | | |
| 6561951 2020 CV3 PS Hispanic Federation (CV19 education and outreach) 65M LMC \$1,813.40 6561217 2020 CV3 PS Hispanic Federation (CV19 education and outreach) 05M LMC \$5,040.38 6569982 2020 CV3 PS Hispanic Federation (CV19 education and outreach) 05M LMC \$8,075.25 6593660 2020 CV3 PS Hispanic Federation (CV19 education and outreach) 05M LMC \$3,780.10 6605376 2020 CV3 PS Hispanic Federation (CV19 education and outreach) 05M LMC \$4,061.31 6605576 2020 CV3 PS Hispanic Federation (CV19 education and outreach) 05M LMC \$4,061.31 6605576 2020 CV3 PS Hispanic Federation (CV19 education and outreach) 05M LMC \$6,061.31 6636222 2020 CV3 PS Hispanic Federation (CV19 education and outreach) 05M LMC \$4,085.98 6636227 2020 CV3 PS Hispanic Federation (CV19 education and outreach) 05M LMC \$4,085.24 66404570 2020 CV3 PS Hispanic Federation (CV19 education and outreach) 05M LMC \$4,835.24 6640516 6640570 2020 CV3 PS Hope Community Center 0 | | | 4000 | | | | | |
| 6861217 2020 CV3 PS Hispanic Federation (CV19 education and outreach) 65M LMC \$8,076.28 6859898 2020 CV3 PS Hispanic Federation (CV19 education and outreach) 05M LMC \$8,780.10 68593060 2020 CV3 PS Hispanic Federation (CV19 education and outreach) 05M LMC \$1,797.43 6805076 2020 CV3 PS Hispanic Federation (CV19 education and outreach) 05M LMC \$4,061.31 6805076 2020 CV3 PS Hispanic Federation (CV19 education and outreach) 05M LMC \$9,610.33 6805574 2020 CV3 PS Hispanic Federation (CV19 education and outreach) 05M LMC \$9,610.33 6805572 2020 CV3 PS Hispanic Federation (CV19 education and outreach) 05M LMC \$9,610.33 6805272 2020 CV3 PS Hispanic Federation (CV19 education and outreach) 05M LMC \$4,865.32 6804070 2020 CV3 PS Hispanic Federation (CV19 education and outreach) 05M LMC \$4,782.13 6804070 2020 CV3 PS Hispanic Federation (CV19 education and outreach) 05M LMC \$4,782.13 680418 68052092 2020 CV3 PS Hispanic Federation (CV19 education and | | | 4660 | | • | | | |
| 669982 202 CV3 PS Hispanic Federation (CV19 education and outreach) 05M LMC \$8,780.10 6571568 2020 CV3 PS Hispanic Federation (CV19 education and outreach) 05M LMC \$1,1973.43 6603676 2020 CV3 PS Hispanic Federation (CV19 education and outreach) 05M LMC \$4,061.31 6605676 2020 CV3 PS Hispanic Federation (CV19 education and outreach) 05M LMC \$9,610.03 6605674 2020 CV3 PS Hispanic Federation (CV19 education and outreach) 05M LMC \$6,253.68 6636227 2020 CV3 PS Hispanic Federation (CV19 education and outreach) 05M LMC \$6,253.68 6636227 2020 CV3 PS Hispanic Federation (CV19 education and outreach) 05M LMC \$5,483.04 6640422 2020 CV3 PS Hispanic Federation (CV19 education and outreach) 05M LMC \$4,655.21 6640422 2020 CV3 PS Hispanic Federation (CV19 education and outreach) 05M LMC \$4,655.21 6640422 2020 CV3 PS Hispanic Federation (CV19 education and outreach) 05M LMC \$1,422.77 4661 6623072 2020 CV3 PS Hope Community Center 05X <td></td> <td></td> <td></td> <td></td> <td>• • • • • • • • • • • • • • • • • • • •</td> <td></td> <td></td> <td></td> | | | | | • | | | |
| 6571688 2020 CV3 PS Hispanic Federation (CV19 education and outreach) 05M LMC \$8,780,10 6593660 2020 CV3 PS Hispanic Federation (CV19 education and outreach) 05M LMC \$4,061,31 6603677 2020 CV3 PS Hispanic Federation (CV19 education and outreach) 05M LMC \$9,610,33 6605677 2020 CV3 PS Hispanic Federation (CV19 education and outreach) 05M LMC \$9,610,33 6636222 2020 CV3 PS Hispanic Federation (CV19 education and outreach) 05M LMC \$4,085,98 6636222 2020 CV3 PS Hispanic Federation (CV19 education and outreach) 05M LMC \$4,085,98 6630222 2020 CV3 PS Hispanic Federation (CV19 education and outreach) 05M LMC \$4,685,21 6640770 2020 CV3 PS Hispanic Federation (CV19 education and outreach) 05M LMC \$4,635,21 4661 6623997 2020 CV3 PS Hispanic Federation (CV19 education and outreach) 05M LMC \$4,635,21 4662 6623997 2020 CV3 PS Hispanic Federation (CV19 education and outreach) 05M LMC \$4,622,77 4662 662314 2020 CV3 PS H | | | | | · | | | |
| 6593660 2020 CV3 PS Hispanic Federation (CV19 education and outreach) 05M LMC \$11,973.43 6603076 2020 CV3 PS Hispanic Federation (CV19 education and outreach) 05M LMC \$4,061.31 6605577 2020 CV3 PS Hispanic Federation (CV19 education and outreach) 05M LMC \$6,235.85 6636227 2020 CV3 PS Hispanic Federation (CV19 education and outreach) 05M LMC \$6,235.85 6640427 2020 CV3 PS Hispanic Federation (CV19 education and outreach) 05M LMC \$5,483.04 6640427 2020 CV3 PS Hispanic Federation (CV19 education and outreach) 05M LMC \$5,483.04 6640570 2020 CV3 PS Hispanic Federation (CV19 education and outreach) 05M LMC \$1,242.77 4661 6623097 2020 CV3 PS Hope Community Center 05X LMC \$1,242.77 4661 6623111 2020 CV3 PS Hope Community Center 05X LMC \$3,188.09 6623111 2020 CV3 PS Hope Community Center 05X LMC \$1,142.86 6623127 2020 CV3 PS Hope Community Center 05X LMC \$3,188.09 | | | | | | | | |
| 6603076 2020 CV3 PS Hispanic Federation (CV19 education and outreach) | | | | | • | | | • • |
| 6605567 2020 CV3 PS Hispanic Federation (CV19 education and outreach) | | | | | • | | | |
| 6605674 2020 CV3 PS Hispanic Federation (CV19 education and outreach) | | | | | • | | | |
| 6636222 (2020 CV3 PS Hispanic Federation (CV19 education and outreach) 05M LMC \$4,085.08 6640422 (2020 CV3 PS Hispanic Federation (CV19 education and outreach) 05M LMC \$5,483.04 6640422 (2020 CV3 PS Hispanic Federation (CV19 education and outreach) 05M LMC \$4,635.21 6640421 (2020 CV3 PS Hispanic Federation (CV19 education and outreach) 05M LMC \$1,242.77 4861 (2020 CV3 PS Hope Community Center 05X LMC \$3,188.09 6623017 (2020 CV3 PS Hope Community Center 05X LMC \$3,188.09 6623112 (2020 CV3 PS Hope Community Center 05X LMC \$3,188.09 662312 (2020 CV3 PS Hope Community Center 05X LMC \$3,188.09 662314 (2020 CV3 PS Hope Community Center 05X LMC \$3,188.09 662314 (2020 CV3 PS Hope Community Center 05X LMC \$3,188.09 662314 (2020 CV3 PS Hope Community Center 05X LMC \$3,478.10 662314 (2020 CV3 PS Hope Community Center 05X LMC \$3,478.10 662314 (2020 CV3 PS Hope Community Center 05X LMC \$3,486.53 | | | | | • | | | |
| 6636227 2020 CV3 PS Hispanic Federation (CV19 education and outreach) 05M LMC \$5.483.04 6640422 2020 CV3 PS Hispanic Federation (CV19 education and outreach) 05M LMC \$4.635.21 6640422 2020 CV3 PS Hispanic Federation (CV19 education and outreach) 05M LMC \$1.242.77 4661 6623097 2020 CV3 PS Hope Community Center 05X LMC \$3.188.09 6623111 2020 CV3 PS Hope Community Center 05X LMC \$3.252.46 6623121 2020 CV3 PS Hope Community Center 05X LMC \$3.252.46 6623121 2020 CV3 PS Hope Community Center 05X LMC \$3.188.09 6623131 2020 CV3 PS Hope Community Center 05X LMC \$3.188.09 6623131 2020 CV3 PS Hope Community Center 05X LMC \$3.188.09 6623131 2020 CV3 PS Hope Community Center 05X LMC \$3.188.09 6623141 2020 CV3 PS Hope Community Center 05X LMC \$3.188.09 6623142 2020 CV3 PS Hope Community Center 05X LMC \$3.252.46 662576 2020 CV3 PS Hope Community Center 05X LMC \$3.478.10 6627144 2020 CV3 PS Hope Community Center 05X LMC \$3.478.10 6627144 2020 CV3 PS Hope Community Center 05X LMC \$3.478.10 6627144 2020 CV3 PS Hope Community Center 05X LMC \$1.149.89 6648125 2020 CV3 PS Hope Community Center 05X LMC \$4.56.53 6648125 2020 CV3 PS Hope Community Center 05X LMC \$5.62.25 6648145 2020 CV3 PS Hope Community Center 05X LMC \$5.632.52 6659594 2020 CV3 PS Hope Community Center 05X LMC \$3.188.09 6674261 2020 CV3 PS HANDS 05X LMC \$3.188.09 6674262 2020 CV3 PS HANDS 05X LMC \$3.189.38 6674263 2020 CV3 PS HANDS 05X LMC \$3.189.38 6674264 2020 CV3 PS HANDS 05X LMC \$1.96.38 6674504 2020 CV3 PS HANDS 05X LMC \$1.96.39 6674504 2020 CV3 PS HANDS 05X LMC \$1.96.49 6674504 2020 CV3 PS HANDS 05X LMC \$1.96.69 66746504 2020 CV3 PS HANDS 05X LMC \$1.96.69 6674670 2020 CV3 PS HANDS 05X LMC \$1.96.69 6674670 2020 CV3 PS HANDS 05X LMC \$1.96.69 6674670 2020 CV3 PS | | | | | • | | | |
| 6640422 2020 CV3 PS Hispanic Federation (CV19 education and outreach) 05M LMC \$4,635.21 6640570 2020 CV3 PS Hispanic Federation (CV19 education and outreach) 05M LMC \$1,242.77 4661 6623097 2020 CV3 PS Hope Community Center 05X LMC \$3,188.09 6623111 2020 CV3 PS Hope Community Center 05X LMC \$3,188.09 6623121 2020 CV3 PS Hope Community Center 05X LMC \$3,188.09 6623121 2020 CV3 PS Hope Community Center 05X LMC \$3,188.09 6623131 2020 CV3 PS Hope Community Center 05X LMC \$3,188.09 6623141 2020 CV3 PS Hope Community Center 05X LMC \$3,188.09 6623142 2020 CV3 PS Hope Community Center 05X LMC \$3,188.09 6623143 2020 CV3 PS Hope Community Center 05X LMC \$3,188.09 6625278 2020 CV3 PS Hope Community Center 05X LMC \$3,478.10 6627144 2020 CV3 PS Hope Community Center 05X LMC \$3,478.10 6627144 2020 CV3 PS Hope Community Center 05X LMC \$3,478.10 6628125 2020 CV3 PS Hope Community Center 05X LMC \$3,478.10 6648125 2020 CV3 PS Hope Community Center 05X LMC \$456.53 6648125 2020 CV3 PS Hope Community Center 05X LMC \$456.53 6648126 2020 CV3 PS Hope Community Center 05X LMC \$456.53 6648125 2020 CV3 PS Hope Community Center 05X LMC \$456.53 6648126 2020 CV3 PS Hope Community Center 05X LMC \$5,632.62 665939 2020 CV3 PS Hope Community Center 05X LMC \$5,632.62 665939 2020 CV3 PS Hope Community Center 05X LMC \$5,632.62 665940 2020 CV3 PS HANDS 05X LMC \$1,938.09 6674261 2020 CV3 PS HANDS 05X LMC \$1,938.09 6674261 2020 CV3 PS HANDS 05X LMC \$1,938.18 6674261 2020 CV3 PS HANDS 05X LMC \$1,938.18 6674261 2020 CV3 PS HANDS 05X LMC \$1,938.18 6674469 2020 CV3 PS HANDS 05X LMC \$1,419.90 6674469 2020 CV3 PS HANDS 05X LMC \$1,419.90 6674469 2020 CV3 PS HANDS 05X LMC \$1,419.90 6676372 2020 CV3 PS HANDS 05X LMC \$1,4231.48 6676374 2020 CV3 PS HANDS 05X | | | | | • | | | |
| 6640570 2020 CV3 PS Hispanic Federation (CV19 education and outreach) 05M LMC \$1,242.77 | | | | | • | | | |
| 4661 6623092 2020 CV3 PS Hope Community Center 05X | | | | | • | | | |
| 6623097 2020 CV3 PS Hope Community Center 05X LMC \$3,188.09 6623111 2020 CV3 PS Hope Community Center 05X LMC \$3,252.46 6623121 2020 CV3 PS Hope Community Center 05X LMC \$1,912.86 6623137 2020 CV3 PS Hope Community Center 05X LMC \$3,188.09 6623141 2020 CV3 PS Hope Community Center 05X LMC \$3,188.09 6623142 2020 CV3 PS Hope Community Center 05X LMC \$3,252.46 6623142 2020 CV3 PS Hope Community Center 05X LMC \$3,252.46 662578 2020 CV3 PS Hope Community Center 05X LMC \$3,252.46 6627144 2020 CV3 PS Hope Community Center 05X LMC \$5,036.55 6648125 2020 CV3 PS Hope Community Center 05X LMC \$1,149.89 6648126 2020 CV3 PS Hope Community Center 05X LMC \$1,149.89 6648127 2020 CV3 PS Hope Community Center 05X LMC \$7,67.66 6653939 2020 CV3 PS HANDS < | | | 4664 | | • | | | |
| 6623111 2020 CV3 PS Hope Community Center 05X LMC \$3,252.46 6623127 2020 CV3 PS Hope Community Center 05X LMC \$1,912.66 6623127 2020 CV3 PS Hope Community Center 05X LMC \$3,188.09 6623131 2020 CV3 PS Hope Community Center 05X LMC \$3,188.09 6623144 2020 CV3 PS Hope Community Center 05X LMC \$3,188.09 6623144 2020 CV3 PS Hope Community Center 05X LMC \$3,478.10 6625144 2020 CV3 PS Hope Community Center 05X LMC \$3,478.10 6625144 2020 CV3 PS Hope Community Center 05X LMC \$3,478.10 6627144 2020 CV3 PS Hope Community Center 05X LMC \$5,036.55 6648125 2020 CV3 PS Hope Community Center 05X LMC \$1,149.89 6648128 2020 CV3 PS Hope Community Center 05X LMC \$1,149.89 6648124 2020 CV3 PS Hope Community Center 05X LMC \$5,62.28 6648142 2020 CV3 PS Hope Community Center 05X LMC \$5562.28 6648142 2020 CV3 PS Hope Community Center 05X LMC \$5,632.55 6648145 2020 CV3 PS Hope Community Center 05X LMC \$5,632.55 6659594 2020 CV3 PS Hope Community Center 05X LMC \$5,632.55 6659594 2020 CV3 PS Hope Community Center 05X LMC \$5,632.55 6659594 2020 CV3 PS Hope Community Center 05X LMC \$5,632.55 6659594 2020 CV3 PS HANDS 05X LMC \$3,188.09 6674261 2020 CV3 PS HANDS 05X LMC \$24,880.00 6674261 2020 CV3 PS HANDS 05X LMC \$1,938.18 69 6674261 2020 CV3 PS HANDS 05X LMC \$1,946.90 6674464 2020 CV3 PS HANDS 05X LMC \$1,946.90 6674464 2020 CV3 PS HANDS 05X LMC \$1,946.14 6674504 2020 CV3 PS HANDS 05X LMC \$1,946 | | | 4001 | | • | | | |
| 6623121 2020 CV3 PS Hope Community Center 05X LMC \$1,912.86 6623127 2020 CV3 PS Hope Community Center 05X LMC \$3,188.09 6623131 2020 CV3 PS Hope Community Center 05X LMC \$3,188.09 6623144 2020 CV3 PS Hope Community Center 05X LMC \$3,252.46 6625278 2020 CV3 PS Hope Community Center 05X LMC \$3,478.10 6627144 2020 CV3 PS Hope Community Center 05X LMC \$3,478.10 6627145 2020 CV3 PS Hope Community Center 05X LMC \$5,036.55 6648125 2020 CV3 PS Hope Community Center 05X LMC \$1,149.89 6648128 2020 CV3 PS Hope Community Center 05X LMC \$1,149.89 6648128 2020 CV3 PS Hope Community Center 05X LMC \$456.53 6648142 2020 CV3 PS Hope Community Center 05X LMC \$5,036.55 6648142 2020 CV3 PS Hope Community Center 05X LMC \$5,036.55 6648142 2020 CV3 PS Hope Community Center 05X LMC \$5,036.55 6648154 2020 CV3 PS Hope Community Center 05X LMC \$5,632.52 6659399 2020 CV3 PS Hope Community Center 05X LMC \$5,632.52 6659594 2020 CV3 PS Hope Community Center 05X LMC \$5,632.52 6659594 2020 CV3 PS Hope Community Center 05X LMC \$3,188.09 6674267 2020 CV3 PS HANDS 05X LMC \$3,188.09 6674261 2020 CV3 PS HANDS 05X LMC \$24,880.00 6674261 2020 CV3 PS HANDS 05X LMC \$15,938.18 6674271 2020 CV3 PS HANDS 05X LMC \$14,419.90 6674464 2020 CV3 PS HANDS 05X LMC \$14,419.90 6674504 2020 CV3 PS HANDS 05X LMC \$14,629.80 6676369 2020 CV3 PS HANDS 05X LMC \$14,629.80 6676369 2020 CV3 PS HANDS 05X LMC \$14,629.80 6676360 2020 CV3 PS HANDS 05X LMC \$14,629.80 6676360 2020 CV3 PS HANDS 05X LMC \$14,629.80 6676360 2020 CV3 PS HANDS 05X LMC \$1,629.90 99 4668 66546 66546 2020 CV3 PS HANDS 05 | | | | | , | | | • • |
| 6623127 2020 CV3 PS Hope Community Center 05X LMC \$3,188.09 6623131 2020 CV3 PS Hope Community Center 05X LMC \$3,188.09 6623144 2020 CV3 PS Hope Community Center 05X LMC \$3,478.10 6625278 2020 CV3 PS Hope Community Center 05X LMC \$3,478.10 6627144 2020 CV3 PS Hope Community Center 05X LMC \$1,149.89 6648125 2020 CV3 PS Hope Community Center 05X LMC \$1,149.89 6648128 2020 CV3 PS Hope Community Center 05X LMC \$456.53 6648124 2020 CV3 PS Hope Community Center 05X LMC \$5767.86 6648125 2020 CV3 PS Hope Community Center 05X LMC \$526.28 6648126 2020 CV3 PS Hope Community Center 05X LMC \$5,767.86 6653939 2020 CV3 PS Hope Community Center 05X LMC \$5,832.52 6655949 2020 CV3 PS HANDS 05X LMC \$3,188.09 4662 6674263 2020 CV3 PS HANDS 05X LMC \$15,938.18 6674276 2020 C | | | | | | | | • • |
| 6623131 2020 CV3 PS Hope Community Center 05X LMC \$3,188.09 6623144 2020 CV3 PS Hope Community Center 05X LMC \$3,252.46 6625278 2020 CV3 PS Hope Community Center 05X LMC \$3,478.10 6627144 2020 CV3 PS Hope Community Center 05X LMC \$5,036.55 6648125 2020 CV3 PS Hope Community Center 05X LMC \$1,149.89 6648128 2020 CV3 PS Hope Community Center 05X LMC \$456.53 6648128 2020 CV3 PS Hope Community Center 05X LMC \$526.28 6648124 2020 CV3 PS Hope Community Center 05X LMC \$526.28 6648154 2020 CV3 PS Hope Community Center 05X LMC \$5,632.52 66548154 2020 CV3 PS Hope Community Center 05X LMC \$5,632.52 66549594 2020 CV3 PS Hope Community Center 05X LMC \$3,188.09 4662 6674263 2020 CV3 PS HANDS 05X LMC \$24,880.00 6674261 2020 CV3 PS HANDS 05X LMC \$21,976.90 6674386 2020 | | | | | · · · · · · · · · · · · · · · · · · · | | | |
| 6623144 2020 CV3 PS Hope Community Center 05X LMC \$3,252.46 6625278 2020 CV3 PS Hope Community Center 05X LMC \$3,478.10 6627144 2020 CV3 PS Hope Community Center 05X LMC \$5,036.55 6648125 2020 CV3 PS Hope Community Center 05X LMC \$1,149.89 6648128 2020 CV3 PS Hope Community Center 05X LMC \$456.53 6648142 2020 CV3 PS Hope Community Center 05X LMC \$456.53 6648142 2020 CV3 PS Hope Community Center 05X LMC \$5,262.28 6648142 2020 CV3 PS Hope Community Center 05X LMC \$5,262.28 6648154 2020 CV3 PS Hope Community Center 05X LMC \$5,262.28 6659594 2020 CV3 PS Hope Community Center 05X LMC \$5,832.52 6659594 2020 CV3 PS Hope Community Center 05X LMC \$5,832.52 6659594 2020 CV3 PS HANDS 05X LMC \$3,188.09 6674261 2020 CV3 PS HANDS 05X LMC \$15,938.18 6674261 2020 CV3 PS HANDS 05X LMC \$15,938.18 6674261 2020 CV3 PS HANDS 05X LMC \$11,976.90 6674366 2020 CV3 PS HANDS 05X LMC \$14,419.90 6674464 2020 CV3 PS HANDS 05X LMC \$14,419.90 6674464 2020 CV3 PS HANDS 05X LMC \$14,419.90 6674504 2020 CV3 PS HANDS 05X LMC \$19,641.49 6676369 2020 CV3 PS HANDS 05X LMC \$19,641.49 6676369 2020 CV3 PS HANDS 05X LMC \$11,959.99 6676369 2020 CV3 PS HANDS 05X LMC \$11,959.99 6676369 2020 CV3 PS HANDS 05X LMC \$14,231.48 6678340 2020 CV3 PS HANDS 05X LMC \$5,569.32 50 50 50 50 50 50 50 50 50 50 50 50 50 | | | | | | | | |
| 6625278 2020 CV3 PS Hope Community Center 05X LMC \$3,478.10 6627144 2020 CV3 PS Hope Community Center 05X LMC \$5,036.55 6648125 2020 CV3 PS Hope Community Center 05X LMC \$1,149.89 6648128 2020 CV3 PS Hope Community Center 05X LMC \$456.53 6648142 2020 CV3 PS Hope Community Center 05X LMC \$526.28 6648145 2020 CV3 PS Hope Community Center 05X LMC \$7,767.86 6653939 2020 CV3 PS Hope Community Center 05X LMC \$5,632.52 6659594 2020 CV3 PS Hope Community Center 05X LMC \$3,188.09 4662 6674263 2020 CV3 PS HANDS 05X LMC \$1,938.18 6674276 2020 CV3 PS HANDS 05X LMC \$15,938.18 6674281 2020 CV3 PS HANDS 05X LMC \$14,419.90 6674386 2020 CV3 PS HANDS 05X LMC \$21,976.95 6674512 2020 CV3 PS HANDS 05X LMC \$14,089.85 6674512 2020 CV3 PS HANDS 05X <t< td=""><td></td><td></td><td></td><td></td><td>· · · · · · · · · · · · · · · · · · ·</td><td></td><td></td><td>·</td></t<> | | | | | · · · · · · · · · · · · · · · · · · · | | | · |
| 6627144 2020 CV3 PS Hope Community Center 05X LMC \$5,036.55 6648125 2020 CV3 PS Hope Community Center 05X LMC \$1,149.89 6648124 2020 CV3 PS Hope Community Center 05X LMC \$456.53 6648124 2020 CV3 PS Hope Community Center 05X LMC \$7,767.86 6648124 2020 CV3 PS Hope Community Center 05X LMC \$7,767.86 6648124 2020 CV3 PS Hope Community Center 05X LMC \$5,632.52 6648154 2020 CV3 PS Hope Community Center 05X LMC \$5,632.52 6659393 2020 CV3 PS HOPE Community Center 05X LMC \$3,188.09 4662 6674276 2020 CV3 PS HANDS 05X LMC \$24,880.00 46674261 2020 CV3 PS HANDS 05X LMC \$15,938.18 46674276 2020 CV3 PS HANDS 05X LMC \$14,419.90 46674464 2020 CV3 PS HANDS 05X LMC \$19,641.49 46674504 2020 CV3 PS HANDS 05X LMC \$19,641.49 46674504 2020 CV3 PS HANDS 05X | | | | | | | | |
| 6648125 2020 CV3 PS Hope Community Center 05X LMC \$1,149.89 6648128 2020 CV3 PS Hope Community Center 05X LMC \$456.53 6648142 2020 CV3 PS Hope Community Center 05X LMC \$526.28 6648142 2020 CV3 PS Hope Community Center 05X LMC \$7,767.86 6653939 2020 CV3 PS Hope Community Center 05X LMC \$5,632.52 6659594 2020 CV3 PS Hope Community Center 05X LMC \$5,632.52 6659594 2020 CV3 PS HANDS 05X LMC \$3,188.09 6674276 2020 CV3 PS HANDS 05X LMC \$15,938.18 6674276 2020 CV3 PS HANDS 05X LMC \$15,938.18 6674281 2020 CV3 PS HANDS 05X LMC \$1,976.90 6674366 2020 CV3 PS HANDS 05X LMC \$14,419.90 6674464 2020 CV3 PS HANDS 05X LMC \$14,419.90 6674464 2020 CV3 PS HANDS 05X LMC \$14,419.90 6674504 2020 CV3 PS HANDS 05X LMC \$14,089.85 6674512 2020 CV3 PS HANDS 05X LMC \$14,089.85 6674512 2020 CV3 PS HANDS 05X LMC \$14,089.85 6676372 2020 CV3 PS HANDS 05X LMC \$14,089.85 6676372 2020 CV3 PS HANDS 05X LMC \$14,231.48 6678340 2020 CV3 PS HANDS 05X LMC \$15,599.99 99 99 99 99 99 99 99 99 99 99 99 9 | | | | | · · · · · · · · · · · · · · · · · · · | | | |
| 6648128 2020 CV3 PS Hope Community Center 05X LMC \$456.53 6648142 2020 CV3 PS Hope Community Center 05X LMC \$526.28 6648144 2020 CV3 PS Hope Community Center 05X LMC \$7.767.86 665939 2020 CV3 PS Hope Community Center 05X LMC \$5,632.52 665959 2020 CV3 PS Hope Community Center 05X LMC \$5,632.52 6659594 2020 CV3 PS Hope Community Center 05X LMC \$3,188.09 6674263 2020 CV3 PS HANDS 05X LMC \$24,880.00 6674276 2020 CV3 PS HANDS 05X LMC \$15,938.18 6674276 2020 CV3 PS HANDS 05X LMC \$15,938.18 6674281 2020 CV3 PS HANDS 05X LMC \$21,976.90 6674386 2020 CV3 PS HANDS 05X LMC \$21,976.90 6674464 2020 CV3 PS HANDS 05X LMC \$14,419.90 6674464 2020 CV3 PS HANDS 05X LMC \$28,778.55 6674469 2020 CV3 PS HANDS 05X LMC \$19,641.49 6674504 2020 CV3 PS HANDS 05X LMC \$19,641.49 6674504 2020 CV3 PS HANDS 05X LMC \$14,089.85 6674512 2020 CV3 PS HANDS 05X LMC \$14,089.85 6674512 2020 CV3 PS HANDS 05X LMC \$14,089.85 6676372 2020 CV3 PS HANDS 05X LMC \$14,089.85 6676372 2020 CV3 PS HANDS 05X LMC \$14,089.85 6676372 2020 CV3 PS HANDS 05X LMC \$14,231.48 6678340 2020 CV3 PS HANDS 05X LMC \$5,569.39 | | | | | · | | | • • |
| 6648142 2020 CV3 PS Hope Community Center 05X LMC \$526.28 6648154 2020 CV3 PS Hope Community Center 05X LMC \$7,767.86 6653939 2020 CV3 PS Hope Community Center 05X LMC \$5,632.52 6659594 2020 CV3 PS Hope Community Center 05X LMC \$3,188.09 6674263 2020 CV3 PS HANDS 05X LMC \$24,880.00 6674276 2020 CV3 PS HANDS 05X LMC \$15,938.18 6674281 2020 CV3 PS HANDS 05X LMC \$21,976.90 6674281 2020 CV3 PS HANDS 05X LMC \$21,976.90 6674386 2020 CV3 PS HANDS 05X LMC \$14,419.90 6674464 2020 CV3 PS HANDS 05X LMC \$14,419.90 6674464 2020 CV3 PS HANDS 05X LMC \$19,641.49 6674504 2020 CV3 PS HANDS 05X LMC \$14,089.85 6674512 2020 CV3 PS HANDS 05X LMC \$18,195.99 6676369 2020 CV3 PS HANDS 05X LMC \$18,195.99 6676367 2020 CV3 PS HANDS 05X LMC \$18,278.35 6674512 2020 CV3 PS HANDS 05X LMC \$18,278.35 6676369 2020 CV3 PS HANDS 05X LMC \$18,278.35 6676369 2020 CV3 PS HANDS 05X LMC \$18,278.35 6676372 2020 CV3 PS HANDS 05X LMC \$18,278.35 6676369 2020 CV3 PS HANDS 05X LMC \$14,231.48 6678340 2020 CV3 PS HANDS 05X LMC \$15,278.35 6676340 2020 CV3 PS HANDS 05X LMC \$5,599.99 99 99 99 99 99 99 99 99 99 99 99 9 | | | | | , | | | |
| 6648154 2020 CV3 PS Hope Community Center 05X LMC \$7,767.86 6653939 2020 CV3 PS Hope Community Center 05X LMC \$5,632.52 6659594 2020 CV3 PS Hope Community Center 05X LMC \$3,188.09 4662 6674263 2020 CV3 PS HANDS 05X LMC \$24,880.00 6674276 2020 CV3 PS HANDS 05X LMC \$15,938.18 6674281 2020 CV3 PS HANDS 05X LMC \$21,976.90 6674386 2020 CV3 PS HANDS 05X LMC \$21,976.90 6674464 2020 CV3 PS HANDS 05X LMC \$14,419.90 6674469 2020 CV3 PS HANDS 05X LMC \$19,641.49 6674504 2020 CV3 PS HANDS 05X LMC \$14,089.85 6674512 2020 CV3 PS HANDS 05X LMC \$18,195.99 6676369 2020 CV3 PS HANDS 05X LMC \$14,231.48 6678340 2020 CV3 PS HANDS 05X LMC \$14,231.48 6678340 2020 CV3 PS HANDS 05X LMC \$5,599.32 66804 | | | | | | | | |
| 6653939 2020 CV3 PS Hope Community Center 05X LMC \$5,632.52 665954 2020 CV3 PS Hope Community Center 05X LMC \$3,188.09 4662 6674263 2020 CV3 PS HANDS 05X LMC \$24,880.00 6674276 2020 CV3 PS HANDS 05X LMC \$15,938.18 6674281 2020 CV3 PS HANDS 05X LMC \$21,976.90 6674386 2020 CV3 PS HANDS 05X LMC \$14,419.90 6674464 2020 CV3 PS HANDS 05X LMC \$28,778.55 6674469 2020 CV3 PS HANDS 05X LMC \$19,641.49 6674504 2020 CV3 PS HANDS 05X LMC \$19,641.49 6674504 2020 CV3 PS HANDS 05X LMC \$14,088.85 6674512 2020 CV3 PS HANDS 05X LMC \$14,088.85 6674512 2020 CV3 PS HANDS 05X LMC \$18,195.99 6676369 2020 CV3 PS HANDS 05X LMC \$18,195.99 6676369 2020 CV3 PS HANDS 05X LMC \$14,231.48 6678340 2020 CV3 PS HANDS 05X LMC \$14,231.48 6678340 2020 CV3 PS HANDS 05X LMC \$5,569.32 6680496 2020 CV3 | | | | | | | | |
| 4662 6659594 2020 CV3 PS Hope Community Center 05X LMC \$3,188.09 4662 6674263 2020 CV3 PS HANDS 05X LMC \$24,880.00 6674276 2020 CV3 PS HANDS 05X LMC \$15,938.18 6674281 2020 CV3 PS HANDS 05X LMC \$21,976.90 6674386 2020 CV3 PS HANDS 05X LMC \$14,419.90 6674464 2020 CV3 PS HANDS 05X LMC \$28,778.55 6674469 2020 CV3 PS HANDS 05X LMC \$14,089.85 6674504 2020 CV3 PS HANDS 05X LMC \$14,089.85 6674512 2020 CV3 PS HANDS 05X LMC \$18,195.99 6676369 2020 CV3 PS HANDS 05X LMC \$16,278.35 6676372 2020 CV3 PS HANDS 05X LMC \$14,231.48 6678340 2020 CV3 PS HANDS 05X LMC \$5,569.32 6680496 2020 CV3 PS HANDS 05X LMC \$5,999.99 4663 6574696 2020 CV3 PS IDIGNITY 05C LMC \$5,428.83 </td <td></td> <td></td> <td></td> <td>,</td> <td></td> <td></td> <td></td> | | | | | , | | | |
| 4662 6674263 2020 CV3 PS HANDS 05X LMC \$24,880.00 6674276 2020 CV3 PS HANDS 05X LMC \$15,938.18 6674281 2020 CV3 PS HANDS 05X LMC \$21,976.90 6674386 2020 CV3 PS HANDS 05X LMC \$14,419.90 6674464 2020 CV3 PS HANDS 05X LMC \$28,778.55 6674469 2020 CV3 PS HANDS 05X LMC \$19,641.49 6674504 2020 CV3 PS HANDS 05X LMC \$14,089.85 6674512 2020 CV3 PS HANDS 05X LMC \$18,195.99 6676369 2020 CV3 PS HANDS 05X LMC \$16,278.35 6676372 2020 CV3 PS HANDS 05X LMC \$14,231.48 6678340 2020 CV3 PS HANDS 05X LMC \$5,569.32 6680496 2020 CV3 PS HANDS 05X LMC \$5,999.99 4663 6574696 2020 CV3 PS IDIGNITY 05C LMC \$5,428.83 | | | | | | | | · · |
| 6674276 2020 CV3 PS HANDS 05X LMC \$15,938.18 6674281 2020 CV3 PS HANDS 05X LMC \$21,976.90 6674386 2020 CV3 PS HANDS 05X LMC \$14,419.90 6674464 2020 CV3 PS HANDS 05X LMC \$19,641.49 6674504 2020 CV3 PS HANDS 05X LMC \$14,089.85 6674512 2020 CV3 PS HANDS 05X LMC \$14,195.99 6676369 2020 CV3 PS HANDS 05X LMC \$18,195.99 6676372 2020 CV3 PS HANDS 05X LMC \$14,231.48 6678340 2020 CV3 PS HANDS 05X LMC \$5,569.32 6680496 2020 CV3 PS HANDS 05X LMC \$5,999.99 4663 6574696 2020 CV3 PS IDIGNITY 05C LMC \$5,428.83 | | | 4662 | | | | | |
| 6674281 2020 CV3 PS HANDS 05X LMC \$21,976.90 6674386 2020 CV3 PS HANDS 05X LMC \$14,419.90 6674464 2020 CV3 PS HANDS 05X LMC \$28,778.55 6674469 2020 CV3 PS HANDS 05X LMC \$19,641.49 6674504 2020 CV3 PS HANDS 05X LMC \$14,089.85 6674512 2020 CV3 PS HANDS 05X LMC \$18,195.99 6676369 2020 CV3 PS HANDS 05X LMC \$16,278.35 6676372 2020 CV3 PS HANDS 05X LMC \$14,231.48 6678340 2020 CV3 PS HANDS 05X LMC \$5,569.32 6680496 2020 CV3 PS HANDS 05X LMC \$5,999.99 4663 6574696 2020 CV3 PS IDIGNITY 05C LMC \$5,428.83 | | | 4002 | | | | | |
| 6674386 2020 CV3 PS HANDS 05X LMC \$14,419.90 6674464 2020 CV3 PS HANDS 05X LMC \$28,778.55 6674469 2020 CV3 PS HANDS 05X LMC \$19,641.49 6674504 2020 CV3 PS HANDS 05X LMC \$14,089.85 6674512 2020 CV3 PS HANDS 05X LMC \$18,195.99 6676369 2020 CV3 PS HANDS 05X LMC \$16,278.35 6676372 2020 CV3 PS HANDS 05X LMC \$14,231.48 6678340 2020 CV3 PS HANDS 05X LMC \$5,569.32 6680496 2020 CV3 PS HANDS 05X LMC \$5,999.99 4663 6574696 2020 CV3 PS IDIGNITY 05C LMC \$5,428.83 | | | | | | | | |
| 6674464 2020 CV3 PS HANDS 05X LMC \$28,778.55 6674469 2020 CV3 PS HANDS 05X LMC \$19,641.49 6674504 2020 CV3 PS HANDS 05X LMC \$14,089.85 6674512 2020 CV3 PS HANDS 05X LMC \$18,195.99 6676369 2020 CV3 PS HANDS 05X LMC \$16,278.35 6676372 2020 CV3 PS HANDS 05X LMC \$14,231.48 6678340 2020 CV3 PS HANDS 05X LMC \$5,569.32 6680496 2020 CV3 PS HANDS 05X LMC \$5,999.99 4663 6574696 2020 CV3 PS IDIGNITY 05C LMC \$5,428.83 | | | | | | | | |
| 6674469 2020 CV3 PS HANDS 05X LMC \$19,641.49 6674504 2020 CV3 PS HANDS 05X LMC \$14,089.85 6674512 2020 CV3 PS HANDS 05X LMC \$18,195.99 6676369 2020 CV3 PS HANDS 05X LMC \$16,278.35 6676372 2020 CV3 PS HANDS 05X LMC \$14,231.48 6678340 2020 CV3 PS HANDS 05X LMC \$5,569.32 6680496 2020 CV3 PS HANDS 05X LMC \$5,999.99 4663 6574696 2020 CV3 PS IDIGNITY 05C LMC \$5,428.83 | | | | | | | | |
| 6674504 2020 CV3 PS HANDS 05X LMC \$14,089.85 6674512 2020 CV3 PS HANDS 05X LMC \$18,195.99 6676369 2020 CV3 PS HANDS 05X LMC \$16,278.35 6676372 2020 CV3 PS HANDS 05X LMC \$14,231.48 6678340 2020 CV3 PS HANDS 05X LMC \$5,569.32 6680496 2020 CV3 PS HANDS 05X LMC \$5,999.99 4663 6574696 2020 CV3 PS IDIGNITY 05C LMC \$5,428.83 | | | | | | | | |
| 6674512 2020 CV3 PS HANDS 05X LMC \$18,195.99 6676369 2020 CV3 PS HANDS 05X LMC \$16,278.35 6676372 2020 CV3 PS HANDS 05X LMC \$14,231.48 6678340 2020 CV3 PS HANDS 05X LMC \$5,569.32 6680496 2020 CV3 PS HANDS 05X LMC \$5,999.99 4663 6574696 2020 CV3 PS IDIGNITY 05C LMC \$5,428.83 | | | | | | | | |
| 6676369 2020 CV3 PS HANDS 05X LMC \$16,278.35 6676372 2020 CV3 PS HANDS 05X LMC \$14,231.48 6678340 2020 CV3 PS HANDS 05X LMC \$5,569.32 6680496 2020 CV3 PS HANDS 05X LMC \$5,999.99 4663 6574696 2020 CV3 PS IDIGNITY 05C LMC \$5,428.83 | | | | | | | | |
| 6676372 2020 CV3 PS HANDS 05X LMC \$14,231.48 6678340 2020 CV3 PS HANDS 05X LMC \$5,569.32 6680496 2020 CV3 PS HANDS 05X LMC \$5,999.99 4663 6574696 2020 CV3 PS IDIGNITY 05C LMC \$5,428.83 | | | | | | | | |
| 6678340 2020 CV3 PS HANDS 05X LMC \$5,569.32 6680496 2020 CV3 PS HANDS 05X LMC \$5,999.99 4663 6574696 2020 CV3 PS IDIGNITY 05C LMC \$5,428.83 | | | | | | | | |
| 6680496 2020 CV3 PS HANDS 05X LMC \$5,999.99 4663 6574696 2020 CV3 PS IDIGNITY 05C LMC \$5,428.83 | | | | | | | | |
| 4663 6574696 2020 CV3 PS IDIGNITY 05C LMC \$5,428.83 | | | | | | | | |
| | | | 4663 | | | | | |
| 007-3000 2020 0 ¥0 1 0 1D101¥11 1 000 LIVIO ψ0,207.10 | | | -1000 | | | | | |
| | | | | 331 4000 | 2020 0707 0 10101111 | 300 | | ψο,201.10 |



Office of Community Planning and Development U.S. Department of Housing and Urban Development Integrated Disbursement and Information System

PR26 - CDBG-CV Financial Summary Report ORANGE COUNTY , FL

11-30-23

10:56

16

DATE:

TIME:

PAGE:

| Plan Year | IDIS Project | IDIS Activity | Voucher Number | Activity Name | Matrix Code | National Objective | Drawn Amount |
|-----------|--------------|------------------|--------------------|---|----------------|-----------------------|--------------------------|
| 2020 | 19 | 4663 | 6592873 | 2020 CV3 PS IDIGNITY | 05C | LMC | \$5,160.52 |
| | | | 6597060 | 2020 CV3 PS IDIGNITY | 05C | LMC | \$5,414.90 |
| | | | 6610058 | 2020 CV3 PS IDIGNITY | 05C | LMC | \$6,553.60 |
| | | | 6621250 | 2020 CV3 PS IDIGNITY | 05C | LMC | \$8,987.28 |
| | | | 6621303 | 2020 CV3 PS IDIGNITY | 05C | LMC | \$3,166.13 |
| | | | 6638033 | 2020 CV3 PS IDIGNITY | 05C | LMC | \$2,578.31 |
| | | | 6641969 | 2020 CV3 PS IDIGNITY | 05C | LMC | \$11,091.20 |
| | | | 6653958 | 2020 CV3 PS IDIGNITY | 05C | LMC | \$476.87 |
| | | | 6665468 | 2020 CV3 PS IDIGNITY | 05C | LMC | \$7,716.21 |
| | | 4004 | 6678901 | 2020 CV3 PS IDIGNITY | 05C | LMC | \$2,369.05 |
| | | 4664 | 6560728 | 2020 CV3 PS Jewish Family Service (housing stability) | 05X | LMC | \$1,261.23 |
| | | | 6567414 | 2020 CV3 PS Jewish Family Service (housing stability) | 05X | LMC | \$4,760.66 |
| | | | 6594735 | 2020 CV3 PS Jewish Family Service (housing stability) | 05X | LMC | \$3,982.12 |
| | | | 6594736 | 2020 CV3 PS Jewish Family Service (housing stability) | 05X | LMC | \$4,092.21 |
| | | | 6624389 | 2020 CV3 PS Jewish Family Service (housing stability) | 05X | LMC | \$4,817.02 |
| | | | 6624398 | 2020 CV3 PS Jewish Family Service (housing stability) | 05X | LMC | \$4,099.06 |
| | | | 6638020 | 2020 CV3 PS Jewish Family Service (housing stability) | 05X | LMC | \$5,063.64 \$4,464.74 |
| | | | 6638027 | 2020 CV3 PS Jewish Family Service (housing stability) | 05X | LMC | \$4,161.71 |
| | | | 6653954 | 2020 CV3 PS Jewish Family Service (housing stability) | 05X | LMC | \$4,178.20 \$2,252.47 |
| | | 466E | 6666446 6559339 | 2020 CV3 PS Jewish Family Service (housing stability) | 05X | LMC | \$2,353.47 |
| | | 4665 | 6559382 | 2020 CV3 PS Jewish Family Service (Food Pantry staffing needs) | 05W 05W | LMC LMC | \$3,278.98 |
| | | | 6559444 | 2020 CV3 PS Jewish Family Service (Food Pantry staffing needs) | 05W | LMC | \$3,582.39 \$4,298.26 |
| | | | 6559722 | 2020 CV3 PS Jewish Family Service (Food Pantry staffing needs) 2020 CV3 PS Jewish Family Service (Food Pantry staffing needs) | 05W | LMC | \$4,298.20 \$3,510.89 |
| | | | 6567401 | 2020 CV3 PS Jewish Family Service (Food Pantry staffing needs) | 05W | LMC | \$3,661.06 |
| | | | 6592351 | 2020 CV3 PS Jewish Family Service (Food Pantry staffing needs) | 05W | LMC | \$3,747.85 |
| | | | 6594634 | 2020 CV3 PS Jewish Family Service (Food Pantry staffing needs) | 05W | LMC | \$3,826.54 |
| | | | 6624368 | 2020 CV3 PS Jewish Family Service (Food Pantry staffing needs) | 05W | LMC | \$4,422.62 |
| | | | 6624375 | 2020 CV3 PS Jewish Family Service (Food Pantry staffing needs) | 05W | LMC | \$3,549.72 |
| | | | 6636226 | 2020 CV3 PS Jewish Family Service (Food Pantry staffing needs) | 05W | LMC | \$3,152.81 |
| | | | 6636233 | 2020 CV3 PS Jewish Family Service (Food Pantry staffing needs) | 05W | LMC | \$4,546.30 |
| | | | 6637305 | 2020 CV3 PS Jewish Family Service (Food Pantry staffing needs) | 05W | LMC | \$5,337.58 |
| | | 4666 | 6582347 | 2020 CV3 PS Legal Aid Society of Orange County Bar Assoc | 05C | LMC | \$19,229.65 |
| | | .000 | 6582364 | 2020 CV3 PS Legal Aid Society of Orange County Bar Assoc | 05C | LMC | \$4,840.92 |
| | | | 6582371 | 2020 CV3 PS Legal Aid Society of Orange County Bar Assoc | 05C | LMC | \$10,949.86 |
| | | | 6605560 | 2020 CV3 PS Legal Aid Society of Orange County Bar Assoc | 05C | LMC | \$13,549.34 |
| | | | 6608255 | 2020 CV3 PS Legal Aid Society of Orange County Bar Assoc | 05C | LMC | \$15,318.07 |
| | | | 6611739 | 2020 CV3 PS Legal Aid Society of Orange County Bar Assoc | 05C | LMC | \$13,188.22 |
| | | | 6635883 | 2020 CV3 PS Legal Aid Society of Orange County Bar Assoc | 05C | LMC | \$14,795.35 |
| | | | 6644466 | 2020 CV3 PS Legal Aid Society of Orange County Bar Assoc | 05C | LMC | \$19,770.26 |
| | | | 6661209 | 2020 CV3 PS Legal Aid Society of Orange County Bar Assoc | 05C | LMC | \$34,475.05 |
| | | | 6661216 | 2020 CV3 PS Legal Aid Society of Orange County Bar Assoc | 05C | LMC | \$23,312.96 |
| | | | 6666958 | 2020 CV3 PS Legal Aid Society of Orange County Bar Assoc | 05C | LMC | \$22,783.29 |
| | | | 6681195 | 2020 CV3 PS Legal Aid Society of Orange County Bar Assoc | 05C | LMC | \$32,843.48 |
| | | | 6809215 | 2020 CV3 PS Legal Aid Society of Orange County Bar Assoc | 05C | LMC | \$16,341.71 |
| | | | 6826321 | 2020 CV3 PS Legal Aid Society of Orange County Bar Assoc | 05C | LMC | \$20,297.92 |
| | | | 6827878 | 2020 CV3 PS Legal Aid Society of Orange County Bar Assoc | 05C | LMC | \$8,335.10 |
| | | 4667 | 6569362 | 2020 CV3 PS LGBT+ Center Orlando | 05X | LMC | \$2,097.19 |
| | | | 6569371 | 2020 CV3 PS LGBT+ Center Orlando | 05X | LMC | \$3,369.20 |
| | | | 6569377 | 2020 CV3 PS LGBT+ Center Orlando | 05X | LMC | \$3,996.12 |
| | | | 6569895 | 2020 CV3 PS LGBT+ Center Orlando | 05X | LMC | \$3,455.60 |
| | | | 6601481 | 2020 CV3 PS LGBT+ Center Orlando | 05X | LMC | \$3,487.00 |
| | | | 6601491 | 2020 CV3 PS LGBT+ Center Orlando | 05X | LMC | \$5,289.83 |
| | | | 6603100 | 2020 CV3 PS LGBT+ Center Orlando | 05X | LMC | \$3,731.12 |
| | | | 6603122 | | 05X | LMC | \$3,622.27 |
| | | | 6628966 | 2020 CV3 PS LGBT+ Center Orlando | 05X | LMC | \$3,791.25 |
| | | | 6653696 | 2020 CV3 PS LGBT+ Center Orlando | 05X | LMC | \$3,622.27 |
| | | | 6653708 | 2020 CV3 PS LGBT+ Center Orlando | 05X | LMC | \$3,755.09 |
| | | | 6653711 | 2020 CV3 PS LGBT+ Center Orlando | 05X | LMC | \$7,287.58 |
| | | 4668 | 6568960 6568961 | 2020 CV3 PS Life Concepts (Quest) | 05B | LMC | \$3,761.11 |
| | | | | 2020 CV3 PS Life Concepts (Quest) | 05B | LMC | \$631.33 |



DATE: TIME: PAGE: 11-30-23 10:56 17

| 2020 19 | Plan Year | IDIS Project | IDIS Activity | Voucher Number | Activity Name | Matrix Code | National Objective | Drawn Amount |
|---|-----------|--------------|------------------|-------------------|---------------------------------------|----------------|-----------------------|--------------|
| 6601916 2020 CV3 PS Life Concepts (Quest) 058 | 2020 | 19 | 4668 | 6594477 | 2020 CV3 PS Life Concepts (Quest) | 05B | | \$8,599.67 |
| 6604697 2020 CV3 PS Life Concepts (Quest) 658 | | | | | . , , | | | |
| 4669 6804979 2002 OV 3P S Lighthouse Central Florida 0.68 LMC \$4.04,13 686371 2020 CV 3P S Lighthouse Central Florida 0.68 LMC \$5.288,00 6801180 2020 CV 3P S Lighthouse Central Florida 0.68 LMC \$1.704,76 6809977 2020 CV 3P S Lighthouse Central Florida 0.68 LMC \$8.611,71 6809878 2020 CV 3P S Lighthouse Central Florida 0.68 LMC \$8.641,87 6809879 2020 CV 3P S Lighthouse Central Florida 0.68 LMC \$8.448,79 680979 2020 CV 3P S Lighthouse Central Florida 0.68 LMC \$8.448,79 6804767 2020 CV 3P S Lighthouse Central Florida 0.68 LMC \$8.488,79 6804767 2020 CV 3P S Flathways Drophan Center 0.37 LMC \$8.888,20 6804761 2020 CV 3P S Flathways Drophan Center 0.37 LMC \$8.388,20 6804762 2020 CV 3P S Flathways Drophan Center 0.37 LMC \$8.782,81 6804762 2020 CV 3P S Flathways Drophan Center 0.37 LMC \$8.492 | | | | | | | | |
| 68986779 2002 CV3 PS Lighthouse Central Florida 058 | | | | | | | | |
| 66873110 2020 CV3 PS Lighthouse Central Florida GSB LMC S1,704.76 6699197 2020 CV3 PS Lighthouse Central Florida GSB LMC S1,704.76 6606997 2020 CV3 PS Lighthouse Central Florida GSB LMC S8,841.71 6614594 2020 CV3 PS Lighthouse Central Florida GSB LMC S8,841.71 6614574 2020 CV3 PS Lighthouse Central Florida GSB LMC S8,648.77 664767 2020 CV3 PS Lighthouse Central Florida GSB LMC S8,648.77 664767 2020 CV3 PS Lighthouse Central Florida GSB LMC S8,666.26 664777 2020 CV3 PS Lighthouse Central Florida GSB LMC S8,848.79 6647147 2020 CV3 PS Lighthouse Central Florida GSB LMC S8,342.60 6647147 2020 CV3 PS Pathways Drop-In-Center G3T LMC S2,266.14 6621622 2020 CV3 PS Pathways Drop-In-Center G3T LMC S8,707.74 6621622 2020 CV3 PS Pathways Drop-In-Center G3T LMC S8,607.74 6621632 2020 CV3 PS Pathways Drop-In-Center G3T LMC S8,607.74 6621632 2020 CV3 PS Pathways Drop-In-Center G3T LMC S8,627.84 6647361 2020 CV3 PS Pathways Drop-In-Center G3T LMC S8,627.84 6647361 2020 CV3 PS Pathways Drop-In-Center G3T LMC S8,627.84 6647362 2020 CV3 PS Pathways Drop-In-Center G3T LMC S8,627.84 6647362 2020 CV3 PS Pathways Drop-In-Center G3T LMC S8,728.98 6647363 2020 CV3 PS Pathways Drop-In-Center G3T LMC S8,736.38 6767262 2020 CV3 PS Pathways Drop-In-Center G3T LMC S1,748.21 677626 2020 CV3 PS Pathways Drop-In-Center G3T LMC S1,748.21 677627 2020 CV3 PS Pathways Drop-In-Center G3T LMC S1,748.21 677627 2020 CV3 PS Pathways Drop-In-Center G3T LMC S1,748.21 677628 2020 CV3 PS Pathways Drop-In-Center G3T LMC S1,748.21 677628 2020 CV3 PS Pathways Drop-In-Center G3T LMC S1,748.21 677636 2020 CV3 PS Pathways Drop-In-Center G3T LMC S1,748.21 677636 2020 CV3 PS Pathways Drop-In-Center G3T LMC S1,748.21 677636 2020 CV3 PS Pathways Drop-In-Center G3T LMC S1,749.34 677647 20 | | | 4000 | | 1 () | | | |
| 6691180 2020 CV3 PS Lighthouse Central Florida G68 | | | 4669 | | | | | |
| 6000997 2020 CV3 PS Lighthouse Central Florida G68 | | | | | | | | |
| 8606972 2020 CV3 PS Lighthouse Central Florida 05B | | | | | | | | |
| 6814594 2020 CV3 PS Lighthouse Central Florida 05B LMC \$3,666.26 6845778 2020 CV3 PS Lighthouse Central Florida 05B LMC \$3,666.26 684147 2020 CV3 PS Lighthouse Central Florida 05B LMC \$3,842.60 6871612 2020 CV3 PS Pathways Drop-In-Center 03T LMC \$3,842.60 6871612 2020 CV3 PS Pathways Drop-In-Center 03T LMC \$3,606.14 6871612 2020 CV3 PS Pathways Drop-In-Center 03T LMC \$3,601.44 6872644 2020 CV3 PS Pathways Drop-In-Center 03T LMC \$3,782.80 6874515 2020 CV3 PS Pathways Drop-In-Center 03T LMC \$3,782.80 6874543 2020 CV3 PS Pathways Drop-In-Center 03T LMC \$3,732.83 6872674 2020 CV3 PS Pathways Drop-In-Center 03T LMC \$3,742.83 6872675 2020 CV3 PS Pathways Drop-In-Center 03T LMC \$3,742.64 6872676 2020 CV3 PS Pathways Drop-In-Center 03T LMC \$3,79.79 6725261 <td< td=""><td></td><td></td><td></td><td></td><td>•</td><td></td><td></td><td></td></td<> | | | | | • | | | |
| 6845778 2020 CVS PS Lighthouse Central Florida 058 LMC \$3,806,28 6848147 2020 CVS PS Lighthouse Central Florida 058 LMC \$3,342,60 4870 6821602 2020 CVS PS Pathways Drop-In Center 037 LMC \$3,342,60 6821612 2020 CVS PS Pathways Drop-In Center 037 LMC \$3,707,74 6825624 2020 CVS PS Pathways Drop-In Center 037 LMC \$3,707,74 682564 2020 CVS PS Pathways Drop-In Center 037 LMC \$3,707,74 682564 2020 CVS PS Pathways Drop-In Center 037 LMC \$3,728,98 6876276 2020 CVS PS Pathways Drop-In Center 037 LMC \$1,492,784 6876284 2020 CVS PS Pathways Drop-In Center 037 LMC \$1,492,784 6876285 2020 CVS PS Pathways Drop-In Center 037 LMC \$1,076,912 6876286 2020 CVS PS Pathways Drop-In Center 037 LMC \$1,076,912 6876287 2020 CVS PS Pathways Drop-In Center 037 LMC \$1,076,912 | | | | | • | | | |
| 8645787 2020 CV3 PS Lighthouse Central Florida 05B LMC \$3,342 60 864104 862102 2020 CV3 PS Lighthouse Central Florida 05B LMC \$3,342 60 862104 8621052 2020 CV3 PS Pathways Drop-In Center 03T LMC \$3,606 14 8621041 2020 CV3 PS Pathways Drop-In Center 03T LMC \$3,601 44 8626494 2020 CV3 PS Pathways Drop-In Center 03T LMC \$3,782.98 8678274 2020 CV3 PS Pathways Drop-In Center 03T LMC \$3,782.98 8678274 2020 CV3 PS Pathways Drop-In Center 03T LMC \$3,783.38 8678274 2020 CV3 PS Pathways Drop-In Center 03T LMC \$3,783.38 8678274 2020 CV3 PS Pathways Drop-In Center 03T LMC \$15,792.78 8678274 2020 CV3 PS Pathways Drop-In Center 03T LMC \$15,791.67 872525 2020 CV3 PS Pathways Drop-In Center 03T LMC \$15,791.67 872545 2020 CV3 PS Pathways Drop-In Center 03T LMC \$15,791.67 <td></td> <td></td> <td></td> <td></td> <td></td> <td></td> <td></td> <td></td> | | | | | | | | |
| 6848147 2020 CV3 PS Lighthouse Central Florida G88 LMC \$3,842,66 14 6821613 2020 CV3 PS Pathways Drop-In Center G31 LMC \$3,801,41 6821613 2020 CV3 PS Pathways Drop-In Center G31 LMC \$3,707,74 6821622 2020 CV3 PS Pathways Drop-In Center G31 LMC \$3,801,81 6824761 2020 CV3 PS Pathways Drop-In Center G31 LMC \$3,823,82 6847816 2020 CV3 PS Pathways Drop-In Center G31 LMC \$3,823,82 6864831 2020 CV3 PS Pathways Drop-In Center G31 LMC \$1,823,82 6876224 2020 CV3 PS Pathways Drop-In Center G31 LMC \$1,323,82 6876224 2020 CV3 PS Pathways Drop-In Center G31 LMC \$1,323,82 6876224 2020 CV3 PS Pathways Drop-In Center G31 LMC \$1,524,82 10 6876238 2020 CV3 PS Pathways Drop-In Center G31 LMC \$1,524,82 10 6876238 2020 CV3 PS Pathways Drop-In Center G31 LMC \$1,524,82 10 6876238 2020 CV3 PS Pathways Drop-In Center G31 LMC \$1,574,63 6886768 2020 CV3 PS Pathways Drop-In Center G31 LMC \$5,719,74 6740349 2020 CV3 PS Pathways Drop-In Center G31 LMC \$5,719,74 6740349 2020 CV3 PS Pathways Drop-In Center G31 LMC \$5,714,65 674585 2020 CV3 PS Pathways Drop-In Center G31 LMC \$5,814,43 4671 \$600327 2020 CV3 PS Pathways Drop-In Center G31 LMC \$5,844,43 4671 \$600327 2020 CV3 PS Pathways Drop-In Center G31 LMC \$5,844,43 4671 \$600327 2020 CV3 PS Pathways Drop-In Center G31 LMC \$5,844,43 4671 \$600327 2020 CV3 PS Pathways Drop-In Center G38 LMC \$5,844,43 4671 \$600327 2020 CV3 PS Pathways Drop-In Center G38 LMC \$5,844,43 4671 \$600327 2020 CV3 PS Pathways Drop-In Center G38 LMC \$5,844,43 4671 \$600327 2020 CV3 PS Pathways Drop-In Center G38 LMC \$5,844,64 5600327 2020 CV3 PS Pathways Drop-In Center G38 LMC \$5,844,64 5600327 5600327 5600327 5600327 5600327 5600327 5600327 5600327 5600327 5600327 5600327 5600327 5600327 5600327 5600327 5600327 5600327 560 | | | | | | | | |
| 4670 662/1602 2020 CV3 PS Pathways Drop-In Center 03T LMC \$3,707.14 662/1612 2020 CV3 PS Pathways Drop-In Center 03T LMC \$3,707.14 662/1622 2020 CV3 PS Pathways Drop-In Center 03T LMC \$3,707.14 672/1624 2020 CV3 PS Pathways Drop-In Center 03T LMC \$3,726.38 674.261 2020 CV3 PS Pathways Drop-In Center 03T LMC \$3,726.38 676/2673 2020 CV3 PS Pathways Drop-In Center 03T LMC \$3,726.38 676/2674 2020 CV3 PS Pathways Drop-In Center 03T LMC \$3,736.38 676/2674 2020 CV3 PS Pathways Drop-In Center 03T LMC \$3,736.38 676/2674 2020 CV3 PS Pathways Drop-In Center 03T LMC \$1,9275.13 676/2674 2020 CV3 PS Pathways Drop-In Center 03T LMC \$1,925.13 676/2674 2020 CV3 PS Pathways Drop-In Center 03T LMC \$1,925.13 676/2675 2020 CV3 PS Pathways Drop-In Center 03T LMC \$1,925.13 676/2675 2020 CV3 PS Pathways Drop-In Center 03T LMC \$1,925.13 676/2675 2020 CV3 PS Pathways Drop-In Center 03T LMC \$1,925.13 676/2675 2020 CV3 PS Pathways Drop-In Center 03T LMC \$1,614.34 677/2675 2020 CV3 PS Pathways Drop-In Center 03T LMC \$1,614.34 677/2675 2020 CV3 PS Pathways Drop-In Center 03T LMC \$1,614.34 677/2675 2020 CV3 PS Pathways Drop-In Center 03T LMC \$1,614.34 677/2675 2020 CV3 PS Pathways Drop-In Center 03T LMC \$1,614.34 677/2675 2020 CV3 PS Pathways Drop-In Center 03T LMC \$1,614.34 677/2675 2020 CV3 PS Pathways Drop-In Center 03T LMC \$1,614.34 677/2675 2020 CV3 PS Pathways Drop-In Center 03T LMC \$1,614.34 677/2675 2020 CV3 PS Pathways Drop-In Center 03T LMC \$1,614.34 677/2675 2020 CV3 PS Pathways Drop-In Center 03T LMC \$1,614.34 677/2675 2020 CV3 PS Pathways Drop-In Center 03T LMC \$1,614.34 677/2676 2020 CV3 PS Pathways Drop-In Center 03T LMC \$1,614.34 677/2677 2020 CV3 PS Pathways Drop-In Center 03T LMC \$1,614.34 677/2677 2020 CV3 PS Pathways Drop-In Center 03T LMC \$1,614.34 677/2677 2020 CV3 PS Pathways Drop-In Center | | | | | - | | | |
| 6821613 2020 CV3 PS Pathways Drop-In Center 03T LMC \$3,601.44 6821622 2020 CV3 PS Pathways Drop-In Center 03T LMC \$3,601.44 6826594 2020 CV3 PS Pathways Drop-In Center 03T LMC \$3,825.89 6847816 6954453 2020 CV3 PS Pathways Drop-In Center 03T LMC \$14,927.84 6876276 2020 CV3 PS Pathways Drop-In Center 03T LMC \$14,927.84 6876276 2020 CV3 PS Pathways Drop-In Center 03T LMC \$15,027.84 6876276 2020 CV3 PS Pathways Drop-In Center 03T LMC \$15,027.84 6876288 2020 CV3 PS Pathways Drop-In Center 03T LMC \$15,027.81 6876288 2020 CV3 PS Pathways Drop-In Center 03T LMC \$15,025.13 688768 2020 CV3 PS Pathways Drop-In Center 03T LMC \$5,719.67 6725521 2020 CV3 PS Pathways Drop-In Center 03T LMC \$5,719.67 6724049 2020 CV3 PS Pathways Drop-In Center 03T LMC \$5,719.67 6724049 2020 CV3 PS Pathways Drop-In Center 03T LMC \$5,819.83 686768 2020 CV3 PS Pathways Drop-In Center 03T LMC \$5,681.28 6751852 2020 CV3 PS Pathways Drop-In Center 03T LMC \$5,681.28 6867418 2020 CV3 PS Pathways Drop-In Center 03T LMC \$5,681.28 6867418 2020 CV3 PS Pathways Drop-In Center 03T LMC \$5,681.28 6867418 2020 CV3 PS Pathways Drop-In Center 03T LMC \$5,681.28 6867418 2020 CV3 PS Pathways Drop-In Center 03T LMC \$5,681.28 6867418 2020 CV3 PS Pathways Drop-In Center 03T LMC \$5,681.28 6867418 2020 CV3 PS Pathways Drop-In Center 03T LMC \$5,893.68 6867418 2020 CV3 PS Pathways Drop-In Center 03T LMC \$3,303.68 6867418 2020 CV3 PS Pathways Drop-In Center 03T LMC \$3,303.68 6867418 2020 CV3 PS Pathways Drop-In Center 03T LMC \$3,303.68 6867418 2020 CV3 PS Pathways Drop-In Center 03T LMC \$3,207.81 6867418 2020 CV3 PS Pathways Drop-In Center 03T LMC \$3,207.81 6867418 2020 CV3 PS Pathways Drop-In Center 03T LMC \$3,207.81 6867418 2020 CV3 PS Pathways Drop-In Center 03T LMC \$3,207.81 6867418 2020 CV3 PS Pathways Drop-In Center 03T LMC \$3,207.81 68 | | | 4670 | | · · · · · · · · · · · · · · · · · · · | | | |
| 6821692 2020 CV3 PS Pathways Drop-In Center 0.3T LMC \$3,601.44 682594 2020 CV3 PS Pathways Drop-In Center 0.3T LMC \$3,728.99 6847816 2020 CV3 PS Pathways Drop-In Center 0.3T LMC \$14,927.94 6876276 2020 CV3 PS Pathways Drop-In Center 0.3T LMC \$14,927.94 6876276 2020 CV3 PS Pathways Drop-In Center 0.3T LMC \$15,492.10 6876298 2020 CV3 PS Pathways Drop-In Center 0.3T LMC \$15,492.10 6876298 2020 CV3 PS Pathways Drop-In Center 0.3T LMC \$10,755.13 6888786 2020 CV3 PS Pathways Drop-In Center 0.3T LMC \$10,755.13 6888786 2020 CV3 PS Pathways Drop-In Center 0.3T LMC \$5,799.21 6723921 2020 CV3 PS Pathways Drop-In Center 0.3T LMC \$5,799.21 6733921 2020 CV3 PS Pathways Drop-In Center 0.3T LMC \$5,799.21 673393 2020 CV3 PS Pathways Drop-In Center 0.3T LMC \$5,799.21 67340349 2020 CV3 PS Pathways Drop-In Center 0.3T LMC \$5,799.61 6735182 2020 CV3 PS Pathways Drop-In Center 0.3T LMC \$14,614.38 6751852 2020 CV3 PS Pathways Drop-In Center 0.3T LMC \$14,614.38 6823240 2020 CV3 PS Pathways Drop-In Center 0.3T LMC \$31,698.86 6844372 2020 CV3 PS Pathways Drop-In Center 0.3T LMC \$33,098.86 6844373 2020 CV3 PS Pathways Drop-In Center 0.3T LMC \$33,103.66 684438 2020 CV3 PS Pirmrose Center 0.35 LMC \$33,103.66 684438 2020 CV3 PS Pirmrose Center 0.35 LMC \$33,103.66 684438 2020 CV3 PS Pirmrose Center 0.35 LMC \$33,103.66 684548 2020 CV3 PS Pirmrose Center 0.35 LMC \$34,045.85 6854186 2020 CV3 PS Pirmrose Center 0.35 LMC \$34,045.85 6854186 2020 CV3 PS Pirmrose Center 0.35 LMC \$34,045.85 6854186 2020 CV3 PS Pirmrose Center 0.35 LMC \$34,045.85 6854186 2020 CV3 PS Pirmrose Center 0.35 LMC \$34,045.85 6854186 2020 CV3 PS Pirmrose Center 0.35 LMC \$36,045.20 6854186 2020 CV3 PS Pirmrose Center 0.35 LMC \$36,045.20 6854186 2020 CV3 PS Pirmrose Center 0.35 LMC \$36,045.20 | | | | | | | | |
| 6625994 2020 CV3 PS Pathways Drop-In Center 0.3T LMC 58,278.99 6647516 2020 CV3 PS Pathways Drop-In Center 0.3T LMC 514,927,94 6656267 2020 CV3 PS Pathways Drop-In Center 0.3T LMC 33,768.38 6676294 2020 CV3 PS Pathways Drop-In Center 0.3T LMC 31,768.38 6676294 2020 CV3 PS Pathways Drop-In Center 0.3T LMC 516,492.10 6676298 2020 CV3 PS Pathways Drop-In Center 0.3T LMC 517,551.31 6682768 2020 CV3 PS Pathways Drop-In Center 0.3T LMC 57,099.21 6723521 2020 CV3 PS Pathways Drop-In Center 0.3T LMC 57,099.21 6724561 2020 CV3 PS Pathways Drop-In Center 0.3T LMC 58,719.67 6740549 2020 CV3 PS Pathways Drop-In Center 0.3T LMC 58,719.67 6740549 2020 CV3 PS Pathways Drop-In Center 0.3T LMC 58,681.28 6751852 2020 CV3 PS Pathways Drop-In Center 0.3T LMC 58,681.28 6751852 2020 CV3 PS Pathways Drop-In Center 0.3T LMC 58,681.28 664371 6600287 2020 CV3 PS Pathways Drop-In Center 0.3T LMC 514,641.38 664372 2020 CV3 PS Pithrose Center 0.55 LMC 531,379.29 6647159 2020 CV3 PS Pithrose Center 0.55 LMC 533,379.56 6644372 2020 CV3 PS Pithrose Center 0.55 LMC 533,379.56 6644372 2020 CV3 PS Pithrose Center 0.55 LMC 533,379.56 664438 2020 CV3 PS Pithrose Center 0.55 LMC 533,255.16 665912 2020 CV3 PS Pithrose Center 0.55 LMC 532,251.61 665912 2020 CV3 PS Pithrose Center 0.55 LMC 532,251.61 665912 2020 CV3 PS Pithrose Center 0.55 LMC 532,27.67 6651240 2020 CV3 PS Pithrose Center 0.55 LMC 532,27.67 6651240 2020 CV3 PS Pithrose Center 0.55 LMC 532,27.67 6651240 2020 CV3 PS Pithrose Center 0.55 LMC 532,27.67 6651240 2020 CV3 PS Pithrose Center 0.55 LMC 532,27.67 6651240 2020 CV3 PS Pithrose Center 0.55 LMC 532,27.67 6651240 2020 CV3 PS Pithrose Center 0.55 LMC 532,27.67 6671550 2020 CV3 PS Pithrose Center 0.55 LMC 532,27.67 6671560 2020 CV3 PS Pithrose C | | | | 6621622 | | 03T | | \$3,601.44 |
| 6664453 2020 CV3 PS Pathways Drop-In Centler 03T LMC \$3,756,38 6676294 2020 CV3 PS Pathways Drop-In Centler 03T LMC \$3,756,38 6676294 2020 CV3 PS Pathways Drop-In Centler 03T LMC \$15,492,10 66867689 2020 CV3 PS Pathways Drop-In Centler 03T LMC \$7,0952,11 6723521 2020 CV3 PS Pathways Drop-In Centler 03T LMC \$5,719,67 6740349 2020 CV3 PS Pathways Drop-In Centler 03T LMC \$5,719,67 6740349 2020 CV3 PS Pathways Drop-In Centler 03T LMC \$5,681,28 6751852 2020 CV3 PS Pathways Drop-In Centler 03T LMC \$5,681,28 6751852 2020 CV3 PS Pathways Drop-In Centler 03T LMC \$5,681,28 6751852 2020 CV3 PS Pathways Drop-In Centler 03T LMC \$1,614,31 687186 6604273 2020 CV3 PS Primrose Centler 05B LMC \$21,539,36 682420 2020 CV3 PS Primrose Centler 05B LMC \$31,035,68 6864418 | | | | 6625594 | 2020 CV3 PS Pathways Drop-In Center | 03T | LMC | \$3,728.99 |
| 6676276 2020 CV3 PS PS Rattways Drop-In Center 03T LMC \$15,492 LO 6676294 2020 CV3 PS PS Rattways Drop-In Center 03T LMC \$10,755,13 6887868 2020 CV3 PS Pathways Drop-In Center 03T LMC \$10,755,13 6887878 2020 CV3 PS Pathways Drop-In Center 03T LMC \$5,719,67 6742551 2020 CV3 PS Pathways Drop-In Center 03T LMC \$120,746,56 6742551 2020 CV3 PS Pathways Drop-In Center 03T LMC \$120,746,56 6742551 2020 CV3 PS Pathways Drop-In Center 03T LMC \$16,643,38 4671 6600237 2020 CV3 PS Pathways Drop-In Center 03T LMC \$14,641,38 4671 66023240 2020 CV3 PS Primrose Center 05B LMC \$33,036,98,56 6643737 2020 CV3 PS Primrose Center 05B LMC \$33,03,56 6644719 2020 CV3 PS Primrose Center 05B LMC \$33,03,56 6644780 2020 CV3 PS Primrose Center 05B LMC \$32,27,57 <td< td=""><td></td><td></td><td></td><td>6647816</td><td>2020 CV3 PS Pathways Drop-In Center</td><td>03T</td><td>LMC</td><td>\$9,825.18</td></td<> | | | | 6647816 | 2020 CV3 PS Pathways Drop-In Center | 03T | LMC | \$9,825.18 |
| 6678294 2020 CV3 PS PS Pathways Drop-In Centler 03T LMC \$15,492.10 6678298 2020 CV3 PS Pathways Drop-In Centler 03T LMC \$7,099.21 67823521 2020 CV3 PS Pathways Drop-In Centler 03T LMC \$5,799.67 6740349 2020 CV3 PS Pathways Drop-In Centler 03T LMC \$5,719.67 67412551 2020 CV3 PS Pathways Drop-In Centler 03T LMC \$5,681.28 6761852 2020 CV3 PS Pathways Drop-In Centler 03T LMC \$5,681.28 6761852 2020 CV3 PS Pathways Drop-In Centler 03T LMC \$14,614.38 4671 6600287 2020 CV3 PS Pathways Drop-In Centler 05B LMC \$21,593.56 6644719 2020 CV3 PS Primrose Centler 05B LMC \$31,379.29 664719 2020 CV3 PS Primrose Centler 05B LMC \$31,3103.56 664938 2020 CV3 PS Primrose Centler 05B LMC \$32,551.61 6650122 2020 CV3 PS Primrose Centler 05B LMC \$32,551.61 6651456 | | | | 6654453 | 2020 CV3 PS Pathways Drop-In Center | 03T | LMC | \$14,927.84 |
| 68876898 2020 CV3 PS Pathways Drop-In Center 03T LMC \$10,755,132 6888768 2020 CV3 PS Pathways Drop-In Center 03T LMC \$7,093,12 6723521 2020 CV3 PS Pathways Drop-In Center 03T LMC \$12,074,65 6742551 2020 CV3 PS Pathways Drop-In Center 03T LMC \$15,084,68 6742551 2020 CV3 PS Pathways Drop-In Center 03T LMC \$15,084,68 681,28 6751652 2020 CV3 PS Pathways Drop-In Center 03T LMC \$14,614,39 8 6751652 2020 CV3 PS Pathways Drop-In Center 03T LMC \$14,614,39 8 602847 2020 CV3 PS Pathways Drop-In Center 05B LMC \$15,43,39 8 6623420 2020 CV3 PS Primrose Center 05B LMC \$31,539,39 8 6623420 2020 CV3 PS Primrose Center 05B LMC \$31,379,29 8 6644372 2020 CV3 PS Primrose Center 05B LMC \$31,379,29 8 6644372 2020 CV3 PS Primrose Center 05B LMC \$31,379,29 8 6644375 2020 CV3 PS Primrose Center 05B LMC \$33,103,56 6648438 2020 CV3 PS Primrose Center 05B LMC \$33,103,56 6648438 2020 CV3 PS Primrose Center 05B LMC \$33,404,58 5 665468 2020 CV3 PS Primrose Center 05B LMC \$32,551,61 6659648 2020 CV3 PS Primrose Center 05B LMC \$33,251,61 665912 2020 CV3 PS Primrose Center 05B LMC \$35,227,87 6655206 2020 CV3 PS Primrose Center 05B LMC \$35,227,87 6655206 2020 CV3 PS Primrose Center 05B LMC \$35,227,87 6655206 2020 CV3 PS Primrose Center 05B LMC \$35,227,87 6655206 2020 CV3 PS Primrose Center 05B LMC \$35,227,87 6655206 2020 CV3 PS Primrose Center 05B LMC \$35,227,87 6655206 2020 CV3 PS Primrose Center 05B LMC \$35,227,87 6671650 2020 CV3 PS Pimrose Center 05B LMC \$35,227,87 6671650 2020 CV3 PS United Against Poverty 05C LMC \$17,203,80 6771650 2020 CV3 PS United Against Poverty 05C LMC \$17,203,80 6771650 2020 CV3 PS United Against Poverty 05C LMC \$17,203,80 6771650 2020 CV3 PS United Against Poverty 05C LMC \$16,893,76 6671550 2020 CV3 PS United Against Poverty 05C LMC \$15,237,57 6671560 2020 CV3 PS United Against Poverty 05C LMC \$15,237,57 6671560 2020 CV3 PS United Against Poverty 05C LMC \$16,893,76 6611250 2020 CV3 PS United Against Poverty 05C LMC \$16,893,76 6611250 2020 CV3 PS United Against Poverty 05C LMC \$16,803,76 6612736 2020 CV3 PS United Aga | | | | 6676276 | 2020 CV3 PS Pathways Drop-In Center | 03T | LMC | \$3,736.38 |
| 6688768 2020 CV3 PS Pathways Drop-In Center 0.37 | | | | 6676294 | 2020 CV3 PS Pathways Drop-In Center | | | \$15,492.10 |
| 6723521 2020 CV3 PS Pathways Drop-In Center 03T LMC \$12,074.55 6742551 2020 CV3 PS Pathways Drop-In Center 03T LMC \$12,074.55 6742551 2020 CV3 PS Pathways Drop-In Center 03T LMC \$12,074.55 6742551 2020 CV3 PS Pathways Drop-In Center 03T LMC \$14,614.38 4671 660027 2020 CV3 PS Pathways Drop-In Center 05B LMC \$14,614.38 6602340 2020 CV3 PS Primrose Center 05B LMC \$31,539.36 6623440 2020 CV3 PS Primrose Center 05B LMC \$31,379.29 6647159 2020 CV3 PS Primrose Center 05B LMC \$31,379.29 6647159 2020 CV3 PS Primrose Center 05B LMC \$33,103.56 6648484 2020 CV3 PS Primrose Center 05B LMC \$33,103.56 6648484 2020 CV3 PS Primrose Center 05B LMC \$33,103.56 6650122 2020 CV3 PS Primrose Center 05B LMC \$32,2551.61 6650122 2020 CV3 PS Primrose Center 05B LMC \$34,045.85 665148 2020 CV3 PS Primrose Center 05B LMC \$34,045.85 665148 2020 CV3 PS Primrose Center 05B LMC \$35,227.87 6655206 2020 CV3 PS Primrose Center 05B LMC \$35,227.87 6655206 2020 CV3 PS Primrose Center 05B LMC \$35,227.87 6655206 2020 CV3 PS Primrose Center 05B LMC \$35,227.87 6655206 2020 CV3 PS Primrose Center 05B LMC \$35,227.87 6655206 2020 CV3 PS Primrose Center 05B LMC \$35,227.87 6655206 2020 CV3 PS Primrose Center 05B LMC \$35,227.87 6655206 2020 CV3 PS Primrose Center 05B LMC \$35,227.87 6655206 2020 CV3 PS Primrose Center 05B LMC \$35,227.87 6655206 2020 CV3 PS Primrose Center 05B LMC \$35,227.87 6657160 2020 CV3 PS United Against Poverty 05O LMC \$3,830.63 6871537 2020 CV3 PS United Against Poverty 05O LMC \$11,729.80 687150 2020 CV3 PS United Against Poverty 05O LMC \$17,208.30 687150 2020 CV3 PS United Against Poverty 05O LMC \$18,04420 683507 2020 CV3 PS United Against Poverty 05O LMC \$1,523.57 6611280 2020 CV3 PS United Against Poverty 05O LMC \$1,523.57 6611280 2020 CV3 PS United Against Poverty 05O LMC \$1,523.57 6612350 2020 CV3 PS United Against Poverty 05O LMC \$1,523.57 6612350 2020 CV3 PS United Against Poverty 05O LMC \$1,523.57 6612350 2020 CV3 PS United Against Poverty 05O LMC \$4,693.76 662765 2020 CV3 PS United Against Poverty 05O LMC \$4,693.76 662765 2020 CV | | | | | · · · · · · · · · · · · · · · · · · · | 03T | | |
| 6740349 2020 CV3 PS Pathways Drop-In Center 03T | | | | | · · · · · · · · · · · · · · · · · · · | | | |
| 6742551 2020 CV3 PS Pathways Drop-In Center 03T LMC \$14,614.38 4671 6602287 2020 CV3 PS Pathways Drop-In Center 03B LMC \$21,639.36 6623240 2020 CV3 PS Primrose Center 05B LMC \$36,998.56 664372 2020 CV3 PS Primrose Center 05B LMC \$31,379.29 6647159 2020 CV3 PS Primrose Center 05B LMC \$33,103.56 6648438 2020 CV3 PS Primrose Center 05B LMC \$33,103.56 6649840 2020 CV3 PS Primrose Center 05B LMC \$34,076.71 6655122 2020 CV3 PS Primrose Center 05B LMC \$34,046.85 665486 2020 CV3 PS Primrose Center 05B LMC \$35,227.37 6651242 2020 CV3 PS Primrose Center 05B LMC \$35,227.12 6661242 2020 CV3 PS Primrose Center 05B LMC \$35,227.12 6671650 2020 CV3 PS PV Inteed Against Poverty 05C LMC \$31,722.35 4672 2671062 2020 CV3 PS United Aga | | | | | | | | |
| 4671 6600287 2020 CV3 PS Pathways Drop-In Center 03T LMC \$14,614.38 4671 6600287 2020 CV3 PS Primrose Center 05B LMC \$21,539.36 6623240 2020 CV3 PS Primrose Center 05B LMC \$30,998.56 6647159 2020 CV3 PS Primrose Center 05B LMC \$31,379.29 6647169 2020 CV3 PS Primrose Center 05B LMC \$49,076.71 6648483 2020 CV3 PS Primrose Center 05B LMC \$32,055.61 6650122 2020 CV3 PS Primrose Center 05B LMC \$34,048.85 6654166 2020 CV3 PS Primrose Center 05B LMC \$35,227.87 665502 2020 CV3 PS Primrose Center 05B LMC \$35,227.87 6667462 2020 CV3 PS Primrose Center 05B LMC \$35,227.87 6677550 2020 CV3 PS Primrose Center 05B LMC \$39,350.53 4672 6671662 2020 CV3 PS Primrose Center 05B LMC \$39,350.63 4672 6671652 | | | | | | | | |
| 4671 6600287 2020 CV3 PS Primrose Center 0.58 | | | | | · · · · · · · · · · · · · · · · · · · | | | |
| 6623240 2020 CV3 PS Primrose Center 05B | | | 4074 | | | | | |
| 66447159 2020 CV3 PS Primrose Center 05B LMC \$31,379.29 6647159 2020 CV3 PS Primrose Center 05B LMC \$33,105.69 684638 2020 CV3 PS Primrose Center 05B LMC \$33,105.61 6649840 2020 CV3 PS Primrose Center 05B LMC \$32,651.61 6650122 2020 CV3 PS Primrose Center 05B LMC \$32,551.61 6650122 2020 CV3 PS Primrose Center 05B LMC \$34,045.85 6654168 2020 CV3 PS Primrose Center 05B LMC \$35,227.87 6655206 2020 CV3 PS Primrose Center 05B LMC \$35,227.87 665520 2020 CV3 PS Primrose Center 05B LMC \$35,227.87 665124 2020 CV3 PS Primrose Center 05B LMC \$35,227.87 665124 2020 CV3 PS Primrose Center 05B LMC \$35,227.87 667865 2020 CV3 PS Primrose Center 05B LMC \$31,212.35 667865 2020 CV3 PS Primrose Center 05B LMC \$3,527.127 667102 2020 CV3 PS Primrose Center 05B LMC \$9,593.57 675100 2020 CV3 PS United Against Poverty 05C LMC \$3,550.63 6571520 2020 CV3 PS United Against Poverty 05C LMC \$18,72.64 6571530 2020 CV3 PS United Against Poverty 05C LMC \$17,203.80 6571537 2020 CV3 PS United Against Poverty 05C LMC \$17,203.80 6571537 2020 CV3 PS United Against Poverty 05C LMC \$17,548.54 6571550 2020 CV3 PS United Against Poverty 05C LMC \$17,548.54 6571553 2020 CV3 PS United Against Poverty 05C LMC \$18,893.76 6611350 2020 CV3 PS United Against Poverty 05C LMC \$18,893.76 6611350 2020 CV3 PS United Against Poverty 05C LMC \$18,893.76 6611350 2020 CV3 PS United Against Poverty 05C LMC \$18,893.76 6611350 2020 CV3 PS United Against Poverty 05C LMC \$18,893.76 661250 2020 CV3 PS United Against Poverty 05C LMC \$15,237.57 66120 CV3 PS United Against Poverty 05C LMC \$15,237.57 66120 CV3 PS United Against Poverty 05C LMC \$15,237.57 661236 2020 CV3 PS United Against Poverty 05C LMC \$15,237.57 661236 2020 CV3 PS United Against Poverty 05C LMC \$4,25.93 663564 2020 CV3 PS United Against Poverty 05C LMC \$4,693.79 661236 2020 CV3 PS United Against Poverty 05C LMC \$4,693.79 661236 2020 CV3 PS Exbra Coalition 05X LMC \$4,693.79 661234 2020 CV3 PS Exbra Coalition 05X LMC \$4,693.79 661234 2020 CV3 PS Exbra Coalition 05X LMC \$4,693.76 662754 2020 CV3 PS Exbra Coalition | | | 46/1 | | | | | |
| 6647159 2020 CV3 PS Primrose Center 05B LMC \$33,103.56 6648484 2020 CV3 PS Primrose Center 05B LMC \$49,076.71 6648484 2020 CV3 PS Primrose Center 05B LMC \$32,551.61 6650122 2020 CV3 PS Primrose Center 05B LMC \$34,045.85 6655126 2020 CV3 PS Primrose Center 05B LMC \$35,2271.27 665206 2020 CV3 PS Primrose Center 05B LMC \$31,212.35 6671242 2020 CV3 PS Primrose Center 05B LMC \$31,212.35 6671250 2020 CV3 PS Primrose Center 05B LMC \$31,212.35 4672 6571062 2020 CV3 PS United Against Poverty 05O LMC \$1,312.12 6571530 2020 CV3 PS United Against Poverty 05O LMC \$11,72,28 6571531 2020 CV3 PS United Against Poverty 05O LMC \$17,548,54 6571535 2020 CV3 PS United Against Poverty 05O LMC \$18,893,76 6571535 2020 CV3 PS United Against Poverty | | | | | | | | |
| 6648438 2020 CV3 PS Primrose Center 05B LMC \$49,076,71 6649840 2020 CV3 PS Primrose Center 05B LMC \$32,551,61 6650122 2020 CV3 PS Primrose Center 05B LMC \$34,404,85 665506 2020 CV3 PS Primrose Center 05B LMC \$35,227,87 6665206 2020 CV3 PS Primrose Center 05B LMC \$35,227,27 6661242 2020 CV3 PS Primrose Center 05B LMC \$35,271,27 6678065 2020 CV3 PS Primrose Center 05B LMC \$9,593,57 4672 6571062 2020 CV3 PS United Against Poverty 05O LMC \$9,350,63 6571530 2020 CV3 PS United Against Poverty 05O LMC \$17,293,80 6571537 2020 CV3 PS United Against Poverty 05O LMC \$17,548,34 6571553 2020 CV3 PS United Against Poverty 05O LMC \$17,548,34 6571555 2020 CV3 PS United Against Poverty 05O LMC \$16,893,76 6612350 2020 CV3 PS United Against Poverty </td <td></td> <td></td> <td></td> <td></td> <td></td> <td></td> <td></td> <td></td> | | | | | | | | |
| 6648401 2020 CV3 PS Primrose Center 05B LMC \$33,551.61 6650122 2020 CV3 PS Primrose Center 05B LMC \$34,045.85 6654186 2020 CV3 PS Primrose Center 05B LMC \$35,227.87 665206 2020 CV3 PS Primrose Center 05B LMC \$35,271.27 6661242 2020 CV3 PS Primrose Center 05B LMC \$35,271.27 6678685 2020 CV3 PS United Against Poverty 05D LMC \$9,350.63 6571620 2020 CV3 PS United Against Poverty 05D LMC \$18,172.64 6571537 2020 CV3 PS United Against Poverty 05D LMC \$17,293.80 6571537 2020 CV3 PS United Against Poverty 05D LMC \$17,293.80 6571537 2020 CV3 PS United Against Poverty 05D LMC \$17,293.80 6571537 2020 CV3 PS United Against Poverty 05D LMC \$17,548.54 6571537 2020 CV3 PS United Against Poverty 05D LMC \$18,893.76 6612356 2020 CV3 PS United Against Poverty | | | | | | | | |
| 6650122 2020 CV3 PS Primrose Center 05B LMC \$34,045.85 6654186 2020 CV3 PS Primrose Center 05B LMC \$35,227.87 6655206 2020 CV3 PS Primrose Center 05B LMC \$35,227.87 6661242 2020 CV3 PS Primrose Center 05B LMC \$31,212.35 6678686 2020 CV3 PS United Against Poverty 05O LMC \$9,593.57 4672 6571062 2020 CV3 PS United Against Poverty 05O LMC \$9,593.56 6571520 2020 CV3 PS United Against Poverty 05O LMC \$17,293.80 6571530 2020 CV3 PS United Against Poverty 05O LMC \$17,293.80 6571553 2020 CV3 PS United Against Poverty 05O LMC \$16,893.76 6571553 2020 CV3 PS United Against Poverty 05O LMC \$16,893.76 6611890 2020 CV3 PS United Against Poverty 05O LMC \$15,237.57 6612560 2020 CV3 PS United Against Poverty 05O LMC \$15,237.57 66125761 2020 CV3 PS U | | | | | | | | |
| 6654186 2020 CV3 PS Primrose Center 05B LMC \$35,227.87 6655206 2020 CV3 PS Primrose Center 05B LMC \$35,271.27 6661242 2020 CV3 PS Primrose Center 05B LMC \$31,212.35 6678665 2020 CV3 PS Primrose Center 05B LMC \$9,593.57 4672 6571062 2020 CV3 PS United Against Poverty 05O LMC \$9,350.63 6571520 2020 CV3 PS United Against Poverty 05O LMC \$18,172.64 6571537 2020 CV3 PS United Against Poverty 05O LMC \$17,293.80 6571537 2020 CV3 PS United Against Poverty 05O LMC \$17,293.80 6571553 2020 CV3 PS United Against Poverty 05O LMC \$16,893.76 6671255 2020 CV3 PS United Against Poverty 05O LMC \$16,893.76 6612350 2020 CV3 PS United Against Poverty 05O LMC \$16,237.57 6612550 2020 CV3 PS United Against Poverty 05O LMC \$18,044.20 6613558 2020 CV3 PS Un | | | | | | | | |
| 6655206 2020 CV3 PS Primrose Center 05B LMC \$35,271.27 6661242 2020 CV3 PS Primrose Center 05B LMC \$31,212.35 6678865 2020 CV3 PS Primrose Center 05B LMC \$9,593.57 4672 6571062 2020 CV3 PS United Against Poverty 05O LMC \$9,350.63 6571520 2020 CV3 PS United Against Poverty 05O LMC \$17,293.80 6571537 2020 CV3 PS United Against Poverty 05O LMC \$26,157.79 6571557 2020 CV3 PS United Against Poverty 05O LMC \$17,548.54 6571553 2020 CV3 PS United Against Poverty 05O LMC \$16,893.76 6571557 2020 CV3 PS United Against Poverty 05O LMC \$16,893.76 6611890 2020 CV3 PS United Against Poverty 05O LMC \$16,893.76 6612550 2020 CV3 PS United Against Poverty 05O LMC \$25,970.80 6635507 2020 CV3 PS United Against Poverty 05O LMC \$25,970.80 6635507 2020 CV | | | | | | | | |
| 6661242 2020 CV3 PS Primrose Center 05B LMC \$31,212.35 6678865 2020 CV3 PS Primrose Center 05B LMC \$9,593.57 4672 6571062 2020 CV3 PS United Against Poverty 05O LMC \$9,350.63 6571520 2020 CV3 PS United Against Poverty 05O LMC \$11,293.80 6571531 2020 CV3 PS United Against Poverty 05O LMC \$17,293.80 6571552 2020 CV3 PS United Against Poverty 05O LMC \$17,548.54 6571553 2020 CV3 PS United Against Poverty 05O LMC \$16,893.76 6571553 2020 CV3 PS United Against Poverty 05O LMC \$16,893.76 6611890 2020 CV3 PS United Against Poverty 05O LMC \$16,893.76 6613550 2020 CV3 PS United Against Poverty 05O LMC \$25,970.80 6635642 2020 CV3 PS United Against Poverty 05O LMC \$25,970.80 6636795 2020 CV3 PS United Against Poverty 05O LMC \$2,929.00 6636195 2 | | | | | | | | |
| 6678865 2020 CV3 PS Primrose Center 05B LMC \$9,593.57 4672 6571062 2020 CV3 PS United Against Poverty 050 LMC \$9,350.63 6571520 2020 CV3 PS United Against Poverty 050 LMC \$18,172.64 6571530 2020 CV3 PS United Against Poverty 050 LMC \$17,293.80 6571557 2020 CV3 PS United Against Poverty 050 LMC \$17,548.54 6571550 2020 CV3 PS United Against Poverty 050 LMC \$16,893.76 6571550 2020 CV3 PS United Against Poverty 050 LMC \$16,893.76 6611890 2020 CV3 PS United Against Poverty 050 LMC \$15,237.57 6612350 2020 CV3 PS United Against Poverty 050 LMC \$18,044.20 6613558 2020 CV3 PS United Against Poverty 050 LMC \$25,970.80 6635642 2020 CV3 PS United Against Poverty 050 LMC \$21,279.62 6637643 2020 CV3 PS United Against Poverty 050 LMC \$21,279.62 6637645 | | | | | | | | |
| 6571520 2020 CV3 PS United Against Poverty 050 LMC \$18,172.64 6571530 2020 CV3 PS United Against Poverty 050 LMC \$17,293.80 6571537 2020 CV3 PS United Against Poverty 050 LMC \$26,157.79 6571550 2020 CV3 PS United Against Poverty 050 LMC \$11,548.54 6571535 2020 CV3 PS United Against Poverty 050 LMC \$16,893.76 6611890 2020 CV3 PS United Against Poverty 050 LMC \$15,237.57 6612350 2020 CV3 PS United Against Poverty 050 LMC \$18,044.20 6613557 2020 CV3 PS United Against Poverty 050 LMC \$25,970.80 6635507 2020 CV3 PS United Against Poverty 050 LMC \$25,970.80 6635642 2020 CV3 PS United Against Poverty 050 LMC \$21,279.62 663695 2020 CV3 PS United Against Poverty 050 LMC \$3,624.71 4673 6612611 2020 CV3 PS Zebra Coalition 05X LMC \$4,693.76 6612742 2020 CV3 PS Zebra Coalition 05X LMC \$4,693.76 | | | | 6678865 | 2020 CV3 PS Primrose Center | 05B | LMC | |
| 6571530 2020 CV3 PS United Against Poverty 050 LMC \$17,293.80 6571537 2020 CV3 PS United Against Poverty 050 LMC \$26,157.79 6571550 2020 CV3 PS United Against Poverty 050 LMC \$17,548.54 6571553 2020 CV3 PS United Against Poverty 050 LMC \$16,893.76 6611890 2020 CV3 PS United Against Poverty 050 LMC \$15,237.57 6612350 2020 CV3 PS United Against Poverty 050 LMC \$18,044.20 6613558 2020 CV3 PS United Against Poverty 050 LMC \$25,970.80 6635507 2020 CV3 PS United Against Poverty 050 LMC \$25,970.80 6635642 2020 CV3 PS United Against Poverty 050 LMC \$21,279.62 6636195 2020 CV3 PS United Against Poverty 050 LMC \$3,624.71 4673 6612714 2020 CV3 PS Zebra Coalition 05X LMC \$4,693.79 6612742 2020 CV3 PS Zebra Coalition 05X LMC \$4,693.76 6627945 2 | | | 4672 | 6571062 | 2020 CV3 PS United Against Poverty | 05O | LMC | \$9,350.63 |
| 6571537 2020 CV3 PS United Against Poverty 050 LMC \$26,157.79 6571550 2020 CV3 PS United Against Poverty 050 LMC \$17,548.54 6571553 2020 CV3 PS United Against Poverty 050 LMC \$16,893.76 6611890 2020 CV3 PS United Against Poverty 050 LMC \$15,237.57 6612350 2020 CV3 PS United Against Poverty 050 LMC \$18,044.20 6613558 2020 CV3 PS United Against Poverty 050 LMC \$25,970.80 6635507 2020 CV3 PS United Against Poverty 050 LMC \$425.93 6635642 2020 CV3 PS United Against Poverty 050 LMC \$21,279.62 663754 2020 CV3 PS United Against Poverty 050 LMC \$21,279.62 663754 2020 CV3 PS United Against Poverty 050 LMC \$3,624.71 4673 6612611 2020 CV3 PS Zebra Coalition 05X LMC \$4,693.79 6612754 2020 CV3 PS Zebra Coalition 05X LMC \$4,693.76 6627455 2020 CV3 PS Zebra Coalition 05X LMC \$4,893.76 < | | | | 6571520 | 2020 CV3 PS United Against Poverty | 05O | LMC | \$18,172.64 |
| 6571550 2020 CV3 PS United Against Poverty 050 LMC \$17,548.54 6571553 2020 CV3 PS United Against Poverty 050 LMC \$16,893.76 6611890 2020 CV3 PS United Against Poverty 050 LMC \$15,237.57 6612350 2020 CV3 PS United Against Poverty 050 LMC \$18,044.20 6613558 2020 CV3 PS United Against Poverty 050 LMC \$25,970.80 6635507 2020 CV3 PS United Against Poverty 050 LMC \$425.93 6635642 2020 CV3 PS United Against Poverty 050 LMC \$21,279.62 6636195 2020 CV3 PS United Against Poverty 050 LMC \$21,279.62 6636195 2020 CV3 PS United Against Poverty 050 LMC \$3,624.71 4673 6612611 2020 CV3 PS Zebra Coalition 05X LMC \$4,693.79 6612742 2020 CV3 PS Zebra Coalition 05X LMC \$4,693.76 6627454 2020 CV3 PS Zebra Coalition 05X LMC \$4,693.76 6627541 2020 CV3 PS Zebra Coalition 05X LMC \$4,832.68 662 | | | | 6571530 | 2020 CV3 PS United Against Poverty | 05O | LMC | \$17,293.80 |
| 6571553 2020 CV3 PS United Against Poverty 050 LMC \$16,893.76 6611890 2020 CV3 PS United Against Poverty 050 LMC \$15,237.57 6612350 2020 CV3 PS United Against Poverty 050 LMC \$18,044.20 6613558 2020 CV3 PS United Against Poverty 050 LMC \$25,970.80 6635507 2020 CV3 PS United Against Poverty 050 LMC \$425.93 6635642 2020 CV3 PS United Against Poverty 050 LMC \$21,279.62 663642 2020 CV3 PS United Against Poverty 050 LMC \$21,279.62 663642 2020 CV3 PS United Against Poverty 050 LMC \$21,279.62 6636195 2020 CV3 PS United Against Poverty 050 LMC \$3,624.71 4673 6612611 2020 CV3 PS Zebra Coalition 05X LMC \$4,693.79 6612736 2020 CV3 PS Zebra Coalition 05X LMC \$4,693.79 6612742 2020 CV3 PS Zebra Coalition 05X LMC \$4,693.76 6627155 2020 CV3 PS Zebra Coalition 05X LMC \$4,693.76 6627541 2020 CV3 PS Zebra Coalition 05X LMC \$4,693.76 6627541 2020 CV3 PS Zebra Coalition 05X LMC \$4,832.68 6629445 2020 CV3 PS Zebra Coalition 05X LMC \$4,832.68 6629445 2020 CV3 PS Zebra Coalition 05X LMC \$4,832.68 6629445 2020 CV3 PS Zebra Coalition 05X LMC \$5,206.67 6647046 2020 CV3 PS Zebra Coalition 05X LMC \$5,206.67 6647046 2020 CV3 PS Zebra Coalition 05X LMC \$5,115.09 6653965 2020 CV3 PS Zebra Coalition 05X LMC \$5,115.09 6653965 2020 CV3 PS Zebra Coalition 05X LMC \$4,711.28 | | | | 6571537 | 2020 CV3 PS United Against Poverty | | LMC | \$26,157.79 |
| 6611890 2020 CV3 PS United Against Poverty 050 LMC \$15,237.57 6612350 2020 CV3 PS United Against Poverty 050 LMC \$18,044.20 6613558 2020 CV3 PS United Against Poverty 050 LMC \$25,970.80 6635507 2020 CV3 PS United Against Poverty 050 LMC \$425.93 6635642 2020 CV3 PS United Against Poverty 050 LMC \$21,279.62 6636195 2020 CV3 PS United Against Poverty 050 LMC \$3,624.71 4673 6612611 2020 CV3 PS Zebra Coalition 05X LMC \$4,693.79 6612736 2020 CV3 PS Zebra Coalition 05X LMC \$4,693.79 6612742 2020 CV3 PS Zebra Coalition 05X LMC \$4,693.76 6627541 2020 CV3 PS Zebra Coalition 05X LMC \$4,693.76 6627541 2020 CV3 PS Zebra Coalition 05X LMC \$4,832.68 662945 2020 CV3 PS Zebra Coalition 05X LMC \$5,206.67 6647046 2020 CV3 PS Zebra Coalition 05X LMC \$5,115.09 6653965 2020 | | | | | | | | |
| 6612350 2020 CV3 PS United Against Poverty 050 LMC \$18,044.20 6613558 2020 CV3 PS United Against Poverty 050 LMC \$25,970.80 6635507 2020 CV3 PS United Against Poverty 050 LMC \$425.93 6635642 2020 CV3 PS United Against Poverty 050 LMC \$21,279.62 6636195 2020 CV3 PS United Against Poverty 050 LMC \$3,624.71 4673 6612611 2020 CV3 PS Zebra Coalition 05X LMC \$4,693.79 6612746 2020 CV3 PS Zebra Coalition 05X LMC \$4,693.76 6612742 2020 CV3 PS Zebra Coalition 05X LMC \$4,693.76 6627155 2020 CV3 PS Zebra Coalition 05X LMC \$4,693.76 6627541 2020 CV3 PS Zebra Coalition 05X LMC \$4,832.68 6629445 2020 CV3 PS Zebra Coalition 05X LMC \$5,206.67 6647046 2020 CV3 PS Zebra Coalition 05X LMC \$5,115.09 6653965 2020 CV3 PS Zebra Coalition 05X LMC \$4,711.28 6665431 2020 CV3 PS | | | | | | | | |
| 6613558 2020 CV3 PS United Against Poverty 050 LMC \$25,970.80 6635507 2020 CV3 PS United Against Poverty 050 LMC \$425.93 6635642 2020 CV3 PS United Against Poverty 050 LMC \$21,279.62 6636195 2020 CV3 PS United Against Poverty 050 LMC \$3,624.71 4673 6612611 2020 CV3 PS Zebra Coalition 05X LMC \$4,693.79 6612736 2020 CV3 PS Zebra Coalition 05X LMC \$4,693.79 6612742 2020 CV3 PS Zebra Coalition 05X LMC \$4,693.76 6627155 2020 CV3 PS Zebra Coalition 05X LMC \$4,693.76 6627541 2020 CV3 PS Zebra Coalition 05X LMC \$4,693.76 6627541 2020 CV3 PS Zebra Coalition 05X LMC \$4,832.68 6629445 2020 CV3 PS Zebra Coalition 05X LMC \$4,832.68 6629445 2020 CV3 PS Zebra Coalition 05X LMC \$5,206.67 6647046 2020 CV3 PS Zebra Coalition 05X LMC \$5,206.67 6647046 2020 CV3 PS Zebra Coalition 05X LMC \$5,115.09 6653965 2020 CV3 PS Zebra Coalition 05X LMC \$5,115.09 665365 2020 CV3 PS Zebra Coalition 05X LMC \$4,711.28 6665431 2020 CV3 PS Zebra Coalition 05X LMC \$4,711.28 | | | | | , | | | |
| 6635507 2020 CV3 PS United Against Poverty 050 LMC \$425.93 6635642 2020 CV3 PS United Against Poverty 050 LMC \$21,279.62 6636195 2020 CV3 PS United Against Poverty 050 LMC \$3,624.71 4673 6612611 2020 CV3 PS Zebra Coalition 05X LMC \$4,693.79 6612736 2020 CV3 PS Zebra Coalition 05X LMC \$4,693.79 6612742 2020 CV3 PS Zebra Coalition 05X LMC \$4,693.76 6627155 2020 CV3 PS Zebra Coalition 05X LMC \$4,693.76 6627541 2020 CV3 PS Zebra Coalition 05X LMC \$4,832.68 6629445 2020 CV3 PS Zebra Coalition 05X LMC \$5,206.67 6647046 2020 CV3 PS Zebra Coalition 05X LMC \$5,115.09 6653965 2020 CV3 PS Zebra Coalition 05X LMC \$4,711.28 6665431 2020 CV3 PS Zebra Coalition 05X LMC \$4,711.28 | | | | | · · · · · · · · · · · · · · · · · · · | | | |
| 6635642 2020 CV3 PS United Against Poverty 050 LMC \$21,279.62 6636195 2020 CV3 PS United Against Poverty 050 LMC \$3,624.71 4673 6612611 2020 CV3 PS Zebra Coalition 05X LMC \$4,693.79 6612736 2020 CV3 PS Zebra Coalition 05X LMC \$4,699.34 6612742 2020 CV3 PS Zebra Coalition 05X LMC \$4,699.34 6627155 2020 CV3 PS Zebra Coalition 05X LMC \$4,693.76 6627155 2020 CV3 PS Zebra Coalition 05X LMC \$4,693.76 6627541 2020 CV3 PS Zebra Coalition 05X LMC \$4,693.76 6627541 2020 CV3 PS Zebra Coalition 05X LMC \$4,832.68 6629445 2020 CV3 PS Zebra Coalition 05X LMC \$5,206.67 6647046 2020 CV3 PS Zebra Coalition 05X LMC \$5,115.09 6653965 2020 CV3 PS Zebra Coalition 05X LMC \$4,711.28 6665431 2020 CV3 PS Zebra Coalition 05X LMC \$4,711.28 | | | | | · · · · · · · · · · · · · · · · · · · | | | |
| 6636195 2020 CV3 PS United Against Poverty 050 LMC \$3,624.71 4673 6612611 2020 CV3 PS Zebra Coalition 05X LMC \$4,693.79 6612736 2020 CV3 PS Zebra Coalition 05X LMC \$4,699.34 6612742 2020 CV3 PS Zebra Coalition 05X LMC \$4,693.76 6627155 2020 CV3 PS Zebra Coalition 05X LMC \$4,693.76 6627541 2020 CV3 PS Zebra Coalition 05X LMC \$4,832.68 6629445 2020 CV3 PS Zebra Coalition 05X LMC \$5,206.67 6647046 2020 CV3 PS Zebra Coalition 05X LMC \$5,115.09 6653965 2020 CV3 PS Zebra Coalition 05X LMC \$4,711.28 6665431 2020 CV3 PS Zebra Coalition 05X LMC \$4,711.28 | | | | | · · · · · · · · · · · · · · · · · · · | | | |
| 4673 6612611 2020 CV3 PS Zebra Coalition 05X LMC \$4,693.79 6612736 2020 CV3 PS Zebra Coalition 05X LMC \$4,699.34 6612742 2020 CV3 PS Zebra Coalition 05X LMC \$4,693.76 6627155 2020 CV3 PS Zebra Coalition 05X LMC \$4,693.76 6627541 2020 CV3 PS Zebra Coalition 05X LMC \$4,832.68 6629445 2020 CV3 PS Zebra Coalition 05X LMC \$5,206.67 6647046 2020 CV3 PS Zebra Coalition 05X LMC \$5,115.09 6653965 2020 CV3 PS Zebra Coalition 05X LMC \$4,711.28 6665431 2020 CV3 PS Zebra Coalition 05X LMC \$4,711.28 | | | | | | | | |
| 6612736 2020 CV3 PS Zebra Coalition 05X LMC \$4,699.34 6612742 2020 CV3 PS Zebra Coalition 05X LMC \$4,693.76 6627155 2020 CV3 PS Zebra Coalition 05X LMC \$4,693.76 6627541 2020 CV3 PS Zebra Coalition 05X LMC \$4,832.68 6629445 2020 CV3 PS Zebra Coalition 05X LMC \$5,206.67 6647046 2020 CV3 PS Zebra Coalition 05X LMC \$5,115.09 6653965 2020 CV3 PS Zebra Coalition 05X LMC \$4,711.28 6665431 2020 CV3 PS Zebra Coalition 05X LMC \$4,711.28 | | | 4672 | | | | | |
| 6612742 2020 CV3 PS Zebra Coalition 05X LMC \$4,693.76 6627155 2020 CV3 PS Zebra Coalition 05X LMC \$4,693.76 6627541 2020 CV3 PS Zebra Coalition 05X LMC \$4,832.68 6629445 2020 CV3 PS Zebra Coalition 05X LMC \$5,206.67 6647046 2020 CV3 PS Zebra Coalition 05X LMC \$5,115.09 6653965 2020 CV3 PS Zebra Coalition 05X LMC \$4,711.28 6665431 2020 CV3 PS Zebra Coalition 05X LMC \$4,711.28 | | | 4073 | | | | | |
| 6627155 2020 CV3 PS Zebra Coalition 05X LMC \$4,693.76 6627541 2020 CV3 PS Zebra Coalition 05X LMC \$4,832.68 6629445 2020 CV3 PS Zebra Coalition 05X LMC \$5,206.67 6647046 2020 CV3 PS Zebra Coalition 05X LMC \$5,115.09 6653965 2020 CV3 PS Zebra Coalition 05X LMC \$4,711.28 6665431 2020 CV3 PS Zebra Coalition 05X LMC \$4,711.28 | | | | | | | | |
| 6627541 2020 CV3 PS Zebra Coalition 05X LMC \$4,832.68 6629445 2020 CV3 PS Zebra Coalition 05X LMC \$5,206.67 6647046 2020 CV3 PS Zebra Coalition 05X LMC \$5,115.09 6653965 2020 CV3 PS Zebra Coalition 05X LMC \$4,711.28 6665431 2020 CV3 PS Zebra Coalition 05X LMC \$4,711.28 | | | | | | | | |
| 6629445 2020 CV3 PS Zebra Coalition 05X LMC \$5,206.67 6647046 2020 CV3 PS Zebra Coalition 05X LMC \$5,115.09 6653965 2020 CV3 PS Zebra Coalition 05X LMC \$4,711.28 665431 2020 CV3 PS Zebra Coalition 05X LMC \$4,711.28 | | | | | | | | |
| 6647046 2020 CV3 PS Zebra Coalition 05X LMC \$5,115.09 6653965 2020 CV3 PS Zebra Coalition 05X LMC \$4,711.28 6665431 2020 CV3 PS Zebra Coalition 05X LMC \$4,711.28 | | | | | | | | |
| 6653965 2020 CV3 PS Zebra Coalition 05X LMC \$4,711.28 6665431 2020 CV3 PS Zebra Coalition 05X LMC \$4,711.28 | | | | | | | | |
| 6665431 2020 CV3 PS Zebra Coalition 05X LMC \$4,711.28 | | | | | | | | |
| | | | | | | | | |
| | | | | | | | | |
| | | | | | | | | |



DATE: TIME: PAGE: 11-30-23 10:56 18

ORANGE COUNTY , FL

| Plan Year | IDIS Project | IDIS Activity | Voucher Number | Activity Name | Matrix Code | National Objective | Drawn Amount |
|-----------|--------------|------------------|-------------------|--|----------------|-----------------------|----------------|
| 2020 | 19 | 4810 | 6616943 | 2020 CV3 PS Hair in Motion Apprenticeship Training Program | 05H | LMCSV | \$7,062.00 |
| | | | 6625361 | 2020 CV3 PS Hair in Motion Apprenticeship Training Program | 05H | LMCSV | \$11,220.00 |
| | | | 6642337 | 2020 CV3 PS Hair in Motion Apprenticeship Training Program | 05H | LMCSV | \$12,408.00 |
| | | | 6642342 | 2020 CV3 PS Hair in Motion Apprenticeship Training Program | 05H | LMCSV | \$15,510.00 |
| | | | 6642358 | 2020 CV3 PS Hair in Motion Apprenticeship Training Program | 05H | LMCSV | \$12,408.00 |
| | | | 6661196 | 2020 CV3 PS Hair in Motion Apprenticeship Training Program | 05H | LMCSV | \$12,408.00 |
| | | | 6677606 | 2020 CV3 PS Hair in Motion Apprenticeship Training Program | 05H | LMCSV | \$12,848.00 |
| | | | 6683794 | 2020 CV3 PS Hair in Motion Apprenticeship Training Program | 05H | LMCSV | \$12,518.00 |
| | | | 6683931 | 2020 CV3 PS Hair in Motion Apprenticeship Training Program | 05H | LMCSV | \$3,618.00 |
| Total | | | | | | | \$5,869,495.07 |

LINE 19 DETAIL: ACTIVITIES INCLUDED IN THE COMPUTATION OF LINE 19

| Plan Year | IDIS Project | IDIS Activity | Voucher Number | Activity Name | Matrix Code | National Objective | Drawn Amount |
|-----------|--------------|------------------|-------------------|-----------------------------|----------------|-----------------------|--------------|
| 2020 | 4 | 4379 | 6414629 | 2020 CV CDBG Administration | 21A | | \$4,368.97 |
| | | | 6419191 | 2020 CV CDBG Administration | 21A | | \$1,944.77 |
| | | | 6419984 | 2020 CV CDBG Administration | 21A | | \$590.34 |
| | | | 6421132 | 2020 CV CDBG Administration | 21A | | \$49.90 |
| | | | 6440748 | 2020 CV CDBG Administration | 21A | | \$4,446.49 |
| | | | 6445835 | 2020 CV CDBG Administration | 21A | | \$3,867.70 |
| | | | 6447028 | 2020 CV CDBG Administration | 21A | | \$10,915.20 |
| | | | 6449152 | 2020 CV CDBG Administration | 21A | | \$2,000.00 |
| | | | 6449326 | 2020 CV CDBG Administration | 21A | | \$9,528.62 |
| | | | 6453039 | 2020 CV CDBG Administration | 21A | | \$1,003.59 |
| | | | 6453501 | 2020 CV CDBG Administration | 21A | | \$832.80 |
| | | | 6453507 | 2020 CV CDBG Administration | 21A | | \$832.80 |
| | | | 6453510 | 2020 CV CDBG Administration | 21A | | \$458.04 |
| | | | 6453514 | 2020 CV CDBG Administration | 21A | | \$832.80 |
| | | | 6453517 | 2020 CV CDBG Administration | 21A | | \$437.22 |
| | | | 6453519 | 2020 CV CDBG Administration | 21A | | \$499.68 |
| | | | 6453522 | 2020 CV CDBG Administration | 21A | | \$666.24 |
| | | | 6453525 | 2020 CV CDBG Administration | 21A | | \$499.68 |
| | | | 6453527 | 2020 CV CDBG Administration | 21A | | \$603.78 |
| | | | 6453535 | 2020 CV CDBG Administration | 21A | | \$499.68 |
| | | | 6454090 | 2020 CV CDBG Administration | 21A | | \$832.80 |
| | | | 6454093 | 2020 CV CDBG Administration | 21A | | \$832.80 |
| | | | 6454095 | 2020 CV CDBG Administration | 21A | | \$832.80 |
| | | | 6454115 | 2020 CV CDBG Administration | 21A | | \$395.58 |
| | | | 6454746 | 2020 CV CDBG Administration | 21A | | \$4,871.30 |
| | | | 6455358 | 2020 CV CDBG Administration | 21A | | \$8,156.10 |
| | | | 6457214 | 2020 CV CDBG Administration | 21A | | \$249.84 |
| | | | 6460288 | 2020 CV CDBG Administration | 21A | | \$697.47 |
| | | | 6463073 | 2020 CV CDBG Administration | 21A | | \$56.21 |
| | | | 6464613 | 2020 CV CDBG Administration | 21A | | \$3,329.32 |
| | | | 6464764 | 2020 CV CDBG Administration | 21A | | \$10,296.72 |
| | | | 6465973 | 2020 CV CDBG Administration | 21A | | \$661.94 |
| | | | 6475242 | 2020 CV CDBG Administration | 21A | | \$3,395.17 |
| | | | 6481749 | 2020 CV CDBG Administration | 21A | | \$182.17 |
| | | | 6482234 | 2020 CV CDBG Administration | 21A | | \$262.33 |
| | | | 6482481 | 2020 CV CDBG Administration | 21A | | \$135.33 |
| | | | 6485018 | 2020 CV CDBG Administration | 21A | | \$3,395.17 |
| | | | 6486760 | 2020 CV CDBG Administration | 21A | | \$12,445.10 |
| | | | 6487194 | 2020 CV CDBG Administration | 21A | | \$199.87 |
| | | | 6490784 | 2020 CV CDBG Administration | 21A | | \$247.76 |
| | | | 6491765 | 2020 CV CDBG Administration | 21A | | \$295.64 |
| | | | 6491797 | 2020 CV CDBG Administration | 21A | | \$12,447.36 |
| | | | 6493080 | 2020 CV CDBG Administration | 21A | | \$12,293.72 |
| | | | 6496554 | 2020 CV CDBG Administration | 21A | | \$3,395.17 |
| | | | 6497241 | 2020 CV CDBG Administration | 21A | | \$11,241.84 |
| | | | | | | | |



DATE: TIME: PAGE: 11-30-23 10:56

19

| 2020 4 4379 6498397 2020 CV CDBG Administration 21A 6499214 2020 CV CDBG Administration 21A 6504312 2020 CV CDBG Administration 21A 6507860 2020 CV CDBG Administration 21A 6508710 2020 CV CDBG Administration 21A 6509381 2020 CV CDBG Administration 21A 6509435 2020 CV CDBG Administration 21A 6509506 2020 CV CDBG Administration 21A 65095012 2020 CV CDBG Administration 21A 6512850 2020 CV CDBG Administration 21A 6514440 2020 CV CDBG Administration 21A 6515852 2020 CV CDBG Administration 21A 6516353 2020 CV CDBG Administration 21A 6517061 2020 CV CDBG Administration 21A 6518028 2020 CV CDBG Administration 21A 6520531 2020 CV CDBG Administration 21A 6520532 2020 CV CDBG Administration 21A 6520533 2020 CV CDBG Administration 21A 6520589 2020 CV CDBG Administration 21A | \$2,614.79 \$60.34 \$114.51 \$549.65 \$3,395.17 \$364.35 \$399.74 \$383.09 \$347.69 \$151.86 \$10,216.57 \$7,628.84 \$7,909.50 \$9,124.39 \$9,234.43 \$3,395.17 |
|--|--|
| 6504312 2020 CV CDBG Administration 21A 6507860 2020 CV CDBG Administration 21A 6508710 2020 CV CDBG Administration 21A 6509381 2020 CV CDBG Administration 21A 6509435 2020 CV CDBG Administration 21A 6509506 2020 CV CDBG Administration 21A 6509612 2020 CV CDBG Administration 21A 6512850 2020 CV CDBG Administration 21A 6514440 2020 CV CDBG Administration 21A 6515852 2020 CV CDBG Administration 21A 6516353 2020 CV CDBG Administration 21A 6517061 2020 CV CDBG Administration 21A 6518028 2020 CV CDBG Administration 21A 6520032 2020 CV CDBG Administration 21A 6520531 2020 CV CDBG Administration 21A 6520531 2020 CV CDBG Administration 21A 6520539 2020 CV CDBG Administration 21A 6520589 2020 CV CDBG Administration 21A | \$114.51 \$549.65 \$3,395.17 \$364.35 \$399.74 \$383.09 \$347.69 \$151.86 \$10,216.57 \$7,628.84 \$7,909.50 \$9,124.39 \$9,234.43 |
| 6507860 2020 CV CDBG Administration 21A 6508710 2020 CV CDBG Administration 21A 6509381 2020 CV CDBG Administration 21A 6509435 2020 CV CDBG Administration 21A 6509506 2020 CV CDBG Administration 21A 6509612 2020 CV CDBG Administration 21A 6512850 2020 CV CDBG Administration 21A 6514440 2020 CV CDBG Administration 21A 6515852 2020 CV CDBG Administration 21A 6516353 2020 CV CDBG Administration 21A 6517061 2020 CV CDBG Administration 21A 6518028 2020 CV CDBG Administration 21A 652032 2020 CV CDBG Administration 21A 6520531 2020 CV CDBG Administration 21A 6520589 2020 CV CDBG Administration 21A | \$549.65 \$3,395.17 \$364.35 \$399.74 \$383.09 \$347.69 \$151.86 \$10,216.57 \$7,628.84 \$7,909.50 \$9,124.39 \$9,234.43 |
| 6508710 2020 CV CDBG Administration 21A 6509381 2020 CV CDBG Administration 21A 6509435 2020 CV CDBG Administration 21A 6509506 2020 CV CDBG Administration 21A 6509612 2020 CV CDBG Administration 21A 6512850 2020 CV CDBG Administration 21A 6514440 2020 CV CDBG Administration 21A 6515852 2020 CV CDBG Administration 21A 6516353 2020 CV CDBG Administration 21A 6517061 2020 CV CDBG Administration 21A 6518028 2020 CV CDBG Administration 21A 6520032 2020 CV CDBG Administration 21A 6520531 2020 CV CDBG Administration 21A 6520589 2020 CV CDBG Administration 21A | \$3,395.17 \$364.35 \$399.74 \$383.09 \$347.69 \$151.86 \$10,216.57 \$7,628.84 \$7,909.50 \$9,124.39 \$9,234.43 |
| 6509381 2020 CV CDBG Administration 21A 6509435 2020 CV CDBG Administration 21A 6509506 2020 CV CDBG Administration 21A 6509612 2020 CV CDBG Administration 21A 6512850 2020 CV CDBG Administration 21A 6514440 2020 CV CDBG Administration 21A 6515852 2020 CV CDBG Administration 21A 6516353 2020 CV CDBG Administration 21A 6517061 2020 CV CDBG Administration 21A 6518028 2020 CV CDBG Administration 21A 6520032 2020 CV CDBG Administration 21A 6520531 2020 CV CDBG Administration 21A 6520589 2020 CV CDBG Administration 21A | \$364.35 \$399.74 \$383.09 \$347.69 \$151.86 \$10,216.57 \$7,628.84 \$7,909.50 \$9,124.39 \$9,234.43 |
| 6509435 2020 CV CDBG Administration 21A 6509506 2020 CV CDBG Administration 21A 6509612 2020 CV CDBG Administration 21A 6512850 2020 CV CDBG Administration 21A 6514440 2020 CV CDBG Administration 21A 6515852 2020 CV CDBG Administration 21A 6516353 2020 CV CDBG Administration 21A 6517061 2020 CV CDBG Administration 21A 6518028 2020 CV CDBG Administration 21A 6520032 2020 CV CDBG Administration 21A 6520531 2020 CV CDBG Administration 21A 6520589 2020 CV CDBG Administration 21A | \$399.74 \$383.09 \$347.69 \$151.86 \$10,216.57 \$7,628.84 \$7,909.50 \$9,124.39 \$9,234.43 |
| 6509506 2020 CV CDBG Administration 21A 6509612 2020 CV CDBG Administration 21A 6512850 2020 CV CDBG Administration 21A 6514440 2020 CV CDBG Administration 21A 6515852 2020 CV CDBG Administration 21A 6516353 2020 CV CDBG Administration 21A 6517061 2020 CV CDBG Administration 21A 6518028 2020 CV CDBG Administration 21A 6520032 2020 CV CDBG Administration 21A 6520531 2020 CV CDBG Administration 21A 6520589 2020 CV CDBG Administration 21A | \$383.09 \$347.69 \$151.86 \$10,216.57 \$7,628.84 \$7,909.50 \$9,124.39 \$9,234.43 |
| 6509612 2020 CV CDBG Administration 21A 6512850 2020 CV CDBG Administration 21A 6514440 2020 CV CDBG Administration 21A 6515852 2020 CV CDBG Administration 21A 6516353 2020 CV CDBG Administration 21A 6517061 2020 CV CDBG Administration 21A 6518028 2020 CV CDBG Administration 21A 6520032 2020 CV CDBG Administration 21A 6520531 2020 CV CDBG Administration 21A 6520589 2020 CV CDBG Administration 21A | \$347.69 \$151.86 \$10,216.57 \$7,628.84 \$7,909.50 \$9,124.39 \$9,234.43 |
| 6512850 2020 CV CDBG Administration 21A 6514440 2020 CV CDBG Administration 21A 6515852 2020 CV CDBG Administration 21A 6516353 2020 CV CDBG Administration 21A 6517061 2020 CV CDBG Administration 21A 6518028 2020 CV CDBG Administration 21A 6520032 2020 CV CDBG Administration 21A 6520531 2020 CV CDBG Administration 21A 6520589 2020 CV CDBG Administration 21A | \$151.86 \$10,216.57 \$7,628.84 \$7,909.50 \$9,124.39 \$9,234.43 |
| 6514440 2020 CV CDBG Administration 21A 6515852 2020 CV CDBG Administration 21A 6516353 2020 CV CDBG Administration 21A 6517061 2020 CV CDBG Administration 21A 6518028 2020 CV CDBG Administration 21A 6520032 2020 CV CDBG Administration 21A 6520531 2020 CV CDBG Administration 21A 6520589 2020 CV CDBG Administration 21A | \$10,216.57 \$7,628.84 \$7,909.50 \$9,124.39 \$9,234.43 |
| 6515852 2020 CV CDBG Administration 21A 6516353 2020 CV CDBG Administration 21A 6517061 2020 CV CDBG Administration 21A 6518028 2020 CV CDBG Administration 21A 6520032 2020 CV CDBG Administration 21A 6520531 2020 CV CDBG Administration 21A 6520589 2020 CV CDBG Administration 21A | \$7,628.84 \$7,909.50 \$9,124.39 \$9,234.43 |
| 6516353 2020 CV CDBG Administration 21A 6517061 2020 CV CDBG Administration 21A 6518028 2020 CV CDBG Administration 21A 6520032 2020 CV CDBG Administration 21A 6520531 2020 CV CDBG Administration 21A 6520589 2020 CV CDBG Administration 21A | \$7,909.50 \$9,124.39 \$9,234.43 |
| 6517061 2020 CV CDBG Administration 21A 6518028 2020 CV CDBG Administration 21A 6520032 2020 CV CDBG Administration 21A 6520531 2020 CV CDBG Administration 21A 6520589 2020 CV CDBG Administration 21A | \$9,124.39 \$9,234.43 |
| 6518028 2020 CV CDBG Administration 21A 6520032 2020 CV CDBG Administration 21A 6520531 2020 CV CDBG Administration 21A 6520589 2020 CV CDBG Administration 21A | \$9,234.43 |
| 6520032 2020 CV CDBG Administration 21A 6520531 2020 CV CDBG Administration 21A 6520589 2020 CV CDBG Administration 21A | |
| 6520531 2020 CV CDBG Administration 21A 6520589 2020 CV CDBG Administration 21A | |
| 6520589 2020 CV CDBG Administration 21A | \$314.38 |
| | \$182.10 |
| | \$253.55 |
| 6520675 2020 CV CDBG Administration 21A | \$103.72 |
| 6520718 2020 CV CDBG Administration 21A | \$124.92 |
| 6521504 2020 CV CDBG Administration 21A | \$414.90 |
| 6521544 2020 CV CDBG Administration 21A | \$375.72 |
| 6522225 2020 CV CDBG Administration 21A | \$285.82 |
| 6524235 2020 CV CDBG Administration 21A | \$8,761.98 |
| 6524410 2020 CV CDBG Administration 21A | \$306.05 |
| 6524565 2020 CV CDBG Administration 21A | \$7,054.70 |
| 6527213 2020 CV CDBG Administration 21A | \$7,412.38 |
| 6528635 2020 CV CDBG Administration 21A | \$473.68 |
| 6529059 2020 CV CDBG Administration 21A | \$247.82 |
| 6532608 2020 CV CDBG Administration 21A | \$3,395.17 |
| 6534523 2020 CV CDBG Administration 21A | \$334.23 |
| 6534547 2020 CV CDBG Administration 21A | \$749.12 |
| 6534839 2020 CV CDBG Administration 21A | \$726.08 |
| 6536450 2020 CV CDBG Administration 21A | \$5,593.90 |
| 6536693 2020 CV CDBG Administration 21A | \$5,270.67 |
| 6536818 2020 CV CDBG Administration 21A | \$248.54 |
| 6537429 2020 CV CDBG Administration 21A | \$622.35 |
| 6537801 2020 CV CDBG Administration 21A | \$342.29 |
| 6538378 2020 CV CDBG Administration 21A | \$176.97 |
| 6539066 2020 CV CDBG Administration 21A | \$210.02 |
| 6539382 2020 CV CDBG Administration 21A | \$310.22 |
| 6539467 2020 CV CDBG Administration 21A | \$832.80 |
| 6539540 2020 CV CDBG Administration 21A 6539600 2020 CV CDBG Administration 21A | \$478.86 \$603.78 |
| | \$115.25 |
| 6540837 2020 CV CDBG Administration 21A 6545597 2020 CV CDBG Administration 21A | \$115.25 \$343.53 |
| 6546617 2020 CV CDBG Administration 21A | \$467.91 |
| 6546624 2020 CV CDBG Administration 21A | \$159.04 |
| 6548059 2020 CV CDBG Administration 21A | \$4,942.07 |
| 6548377 2020 CV CDBG Administration 21A | \$5,192.59 |
| 6549146 2020 CV CDBG Administration 21A | \$5,192.59 \$114.51 |
| 6550102 2020 CV CDBG Administration 21A | \$3,395.17 |
| 6550273 2020 CV CDBG Administration 21A | \$3,393.17 \$442.56 |
| 6550326 2020 CV CDBG Administration 21A | \$207.45 |
| 6550660 2020 CV CDBG Administration 21A | \$541.67 |
| 6551045 2020 CV CDBG Administration 21A | \$187.96 |
| 6551427 2020 CV CDBG Administration 21A | \$445.09 |
| 6551523 2020 CV CDBG Administration 21A | \$5,652.01 |
| 6551763 2020 CV CDBG Administration 21A | \$311.18 |
| 6551779 2020 CV CDBG Administration 21A | \$301.89 |
| | |



DATE: TIME: PAGE: 11-30-23 10:56 20

| Plan Year | IDIS Project | | oucher lumber | Activity Name | Matrix Code | National Objective | Drawn Amount |
|-----------|--------------|---------|------------------|---|----------------|-----------------------|------------------------|
| 2020 | 4 | 4379 65 | 551781 | 2020 CV CDBG Administration | 21A | | \$187.38 |
| | | | 551795 | 2020 CV CDBG Administration | 21A | | \$180.94 |
| | | | 551799 | 2020 CV CDBG Administration | 21A | | \$352.67 |
| | | | 551850 | 2020 CV CDBG Administration | 21A | | \$247.82 |
| | | | 553237 | 2020 CV CDBG Administration | 21A | | \$5,130.08 |
| | | | 554967 | 2020 CV CDBG Administration | 21A | | \$595.45 |
| | | | 555059 | 2020 CV CDBG Administration | 21A | | \$789.46 |
| | | | 555184 555417 | 2020 CV CDBG Administration 2020 CV CDBG Administration | 21A 21A | | \$80.68 \$395.58 |
| | | | 555487 | 2020 CV CDBG Administration | 21A 21A | | \$92.20 |
| | | | 555887 | 2020 CV CDBG Administration | 21A 21A | | \$4,908.10 |
| | | | 556559 | 2020 CV CDBG Administration | 21A | | \$18.44 |
| | | | 561860 | 2020 CV CDBG Administration | 21A | | \$892.00 |
| | | | 561952 | 2020 CV CDBG Administration | 21A | | \$713.60 |
| | | | 562058 | 2020 CV CDBG Administration | 21A | | \$892.00 |
| | | | 564899 | 2020 CV CDBG Administration | 21A | | \$403.38 |
| | | | 564916 | 2020 CV CDBG Administration | 21A | | \$246.64 |
| | | 65 | 564934 | 2020 CV CDBG Administration | 21A | | \$421.81 |
| | | 65 | 565211 | 2020 CV CDBG Administration | 21A | | \$119.94 |
| | | 65 | 565805 | 2020 CV CDBG Administration | 21A | | \$295.04 |
| | | 65 | 565958 | 2020 CV CDBG Administration | 21A | | \$258.16 |
| | | 65 | 566099 | 2020 CV CDBG Administration | 21A | | \$115.25 |
| | | 65 | 566271 | 2020 CV CDBG Administration | 21A | | \$149.82 |
| | | 65 | 566368 | 2020 CV CDBG Administration | 21A | | \$179.79 |
| | | 65 | 566756 | 2020 CV CDBG Administration | 21A | | \$5,666.15 |
| | | 65 | 567161 | 2020 CV CDBG Administration | 21A | | \$239.72 |
| | | 65 | 567280 | 2020 CV CDBG Administration | 21A | | \$186.71 |
| | | 65 | 567805 | 2020 CV CDBG Administration | 21A | | \$4,908.10 |
| | | | 568564 | 2020 CV CDBG Administration | 21A | | \$433.06 |
| | | | 568599 | 2020 CV CDBG Administration | 21A | | \$610.03 |
| | | | 568638 | 2020 CV CDBG Administration | 21A | | \$328.96 |
| | | | 568968 | 2020 CV CDBG Administration | 21A | | \$510.09 |
| | | | 569528 | 2020 CV CDBG Administration | 21A | | \$713.60 |
| | | | 578137 | 2020 CV CDBG Administration | 21A | | \$4,908.10 |
| | | | 579982 580052 | 2020 CV CDBG Administration | 21A | | \$133.69 \$5.262.42 |
| | | | 580410 | 2020 CV CDBG Administration 2020 CV CDBG Administration | 21A 21A | | \$5,262.42 \$129.08 |
| | | | 580965 | 2020 CV CDBG Administration | 21A 21A | | \$334.22 |
| | | | | 2020 CV CDBG Administration | 21A | | \$274.30 |
| | | | 581968 | 2020 CV CDBG Administration | 21A | | \$103.73 |
| | | | 582057 | 2020 CV CDBG Administration | 21A | | \$514.01 |
| | | | 582065 | 2020 CV CDBG Administration | 21A | | \$546.29 |
| | | | 582446 | 2020 CV CDBG Administration | 21A | | \$470.22 |
| | | 65 | 582497 | 2020 CV CDBG Administration | 21A | | \$467.91 |
| | | 65 | 583119 | 2020 CV CDBG Administration | 21A | | \$66.90 |
| | | 65 | 583213 | 2020 CV CDBG Administration | 21A | | \$334.50 |
| | | 65 | 583258 | 2020 CV CDBG Administration | 21A | | \$267.60 |
| | | 65 | 583334 | 2020 CV CDBG Administration | 21A | | \$62.23 |
| | | 65 | 583536 | 2020 CV CDBG Administration | 21A | | \$573.95 |
| | | 65 | 583626 | 2020 CV CDBG Administration | 21A | | \$375.72 |
| | | 65 | 583692 | 2020 CV CDBG Administration | 21A | | \$140.60 |
| | | 65 | 583865 | 2020 CV CDBG Administration | 21A | | \$151.67 |
| | | | 584647 | 2020 CV CDBG Administration | 21A | | \$841.32 |
| | | | 584952 | 2020 CV CDBG Administration | 21A | | \$262.77 |
| | | | 585026 | 2020 CV CDBG Administration | 21A | | \$159.04 |
| | | | 585686 | 2020 CV CDBG Administration | 21A | | \$122.17 |
| | | | 586241 | 2020 CV CDBG Administration | 21A | | \$407.99 |
| | | | 587317 | 2020 CV CDBG Administration | 21A | | \$4,908.10 |
| | | | 587666 | 2020 CV CDBG Administration | 21A | | \$5,366.02 |
| | | | 588167 | 2020 CV CDBG Administration | 21A | | \$5,511.74 \$265.08 |
| | | 65 | 590161 | 2020 CV CDBG Administration | 21A | | นาคน กฎ |



DATE: 11-30-23 TIME: PAGE:

10:56

21

| Plan Year | IDIS Project | IDIS Activity | Voucher Number | Activity Name | Matrix Code | National Objective | Drawn Amour |
|-----------|--------------|------------------|--------------------|--|----------------|-----------------------|----------------------|
| 2020 | 4 | 4379 | 6591694 | 2020 CV CDBG Administration | 21A | | \$156.1 |
| | | | 6592063 | 2020 CV CDBG Administration | 21A | | \$318.7 |
| | | | 6593747 | 2020 CV CDBG Administration | 21A | | \$111.5 |
| | | | 6593767 | 2020 CV CDBG Administration | 21A | | \$100.3 |
| | | | 6593768 | 2020 CV CDBG Administration | 21A | | \$283.5 |
| | | | 6593821 | 2020 CV CDBG Administration | 21A | | \$334.5 |
| | | | 6593933 | 2020 CV CDBG Administration | 21A | | \$312.2 |
| | | | 6593976 | 2020 CV CDBG Administration | 21A | | \$379.1 |
| | | | 6594019 | 2020 CV CDBG Administration | 21A | | \$111.5 |
| | | | 6594411 | 2020 CV CDBG Administration | 21A | | \$822.8 |
| | | | 6594435 | 2020 CV CDBG Administration | 21A | | \$679.9 |
| | | | 6595006 | 2020 CV CDBG Administration | 21A | | \$142.9 |
| | | | 6595252 | 2020 CV CDBG Administration | 21A | | \$50.7 |
| | | | 6595484 | 2020 CV CDBG Administration | 21A | | \$267.6 |
| | | | 6595562 | 2020 CV CDBG Administration | 21A | | \$216.6 |
| | | | 6595584 | 2020 CV CDBG Administration | 21A | | \$283.5 |
| | | | 6595656 | 2020 CV CDBG Administration | 21A | | \$172.8 |
| | | | 6595898 | 2020 CV CDBG Administration | 21A | | \$334.2 |
| | | | 6597896 | 2020 CV CDBG Administration | 21A | | \$245.3 |
| | | | 6598241 | 2020 CV CDBG Administration | 21A | | \$111.5 |
| | | | 6600121 | 2020 CV CDBG Administration | 21A | | \$5,601.8 |
| | | | 6600800 | 2020 CV CDBG Administration | 21A | | \$4,908.1 |
| | | | 6601562 | 2020 CV CDBG Administration | 21A | | \$4,242.1 |
| | | | 6601583 | 2020 CV CDBG Administration | 21A | | \$289.9 |
| | | | 6601889 | 2020 CV CDBG Administration | 21A | | \$327.4 |
| | | | 6603227 | 2020 CV CDBG Administration | 21A | | \$133.8 |
| | | | 6603231 | 2020 CV CDBG Administration | 21A | | \$240.8 |
| | | | 6603232 | 2020 CV CDBG Administration | 21A | | \$294.3 |
| | | | 6603830 | 2020 CV CDBG Administration | 21A | | \$354.9 |
| | | | 6603883 | 2020 CV CDBG Administration 2020 CV CDBG Administration | 21A | | \$636.1 |
| | | | 6603908 | | 21A | | \$224.7 |
| | | | 6604735 | 2020 CV CDBG Administration | 21A | | \$151.6 |
| | | | 6605371 | 2020 CV CDBG Administration | 21A | | \$495.5 |
| | | | 6605932 6606588 | 2020 CV CDBG Administration 2020 CV CDBG Administration | 21A 21A | | \$484.0 \$752.6 |
| | | | 6606589 | 2020 CV CDBG Administration | 21A 21A | | \$423.7 |
| | | | 6606640 | 2020 CV CDBG Administration | 21A 21A | | \$423.7 \$401.0 |
| | | | 6606849 | 2020 CV CDBG Administration | 21A 21A | | \$149.8 |
| | | | | 2020 CV CDBG Administration | 21A 21A | | \$737.6 |
| | | | 6606989 6607119 | 2020 CV CDBG Administration | 21A 21A | | \$855.1 |
| | | | 6607119 | 2020 CV CDBG Administration | 21A 21A | | \$560.1 |
| | | | 6610478 | 2020 CV CDBG Administration | 21A | | \$4,908.1 |
| | | | 6616894 | 2020 CV CDBG Administration | 21A | | \$5,467.5 |
| | | | 6617075 | 2020 CV CDBG Administration | 21A | | \$245.3 |
| | | | 6617093 | 2020 CV CDBG Administration | 21A | | \$356.8 |
| | | | 6617297 | 2020 CV CDBG Administration | 21A | | \$200.7 |
| | | | 6617455 | 2020 CV CDBG Administration | 21A | | \$289.9 |
| | | | 6617468 | 2020 CV CDBG Administration | 21A | | \$100.3 |
| | | | 6617562 | 2020 CV CDBG Administration | 21A | | \$289.9 |
| | | | 6617581 | 2020 CV CDBG Administration | 21A | | \$289.9 |
| | | | 6617591 | 2020 CV CDBG Administration | 21A | | \$451.5 |
| | | | 6617593 | 2020 CV CDBG Administration | 21A 21A | | \$403.6 |
| | | | 6617638 | 2020 CV CDBG Administration | 21A | | \$200.7 |
| | | | 6617648 | 2020 CV CDBG Administration | 21A 21A | | \$5,245.0 |
| | | | 6617695 | 2020 CV CDBG Administration | 21A 21A | | \$5,245.0 \$574.2 |
| | | | 6618145 | 2020 CV CDBG Administration | 21A 21A | | \$374.2 \$397.6 |
| | | | 6618745 | 2020 CV CDBG Administration | 21A 21A | | \$769.i |
| | | | 6618751 | 2020 CV CDBG Administration | 21A 21A | | \$504.i |
| | | | 6618753 | 2020 CV CDBG Administration | 21A 21A | | \$552.9 |
| | | | 6618754 | 2020 CV CDBG Administration | 21A 21A | | \$308.8 |
| | | | | 2020 CV CDBG Administration | 21A 21A | | \$306.6 \$442.5 |
| | | | 0010109 | 2020 OV ODBO Administration | 4 I/N | | φ442.0 |



DATE: 11-30-23 TIME: PAGE:

10:56

22

| ORANGE COUI | NTY , F | =L |
|--------------------|---------|----|
|--------------------|---------|----|

| lan Year | IDIS Project | IDIS Activity | Voucher Number | Activity Name | Matrix Code | National Objective | Drawn Amoเ |
|----------|--------------|------------------|--------------------|--|----------------|-----------------------|------------------|
| 020 | 4 | 4379 | 6618993 | 2020 CV CDBG Administration | 21A | | \$175. |
| | | | 6619035 | 2020 CV CDBG Administration | 21A | | \$570. |
| | | | 6620717 | 2020 CV CDBG Administration | 21A | | \$6,368. |
| | | | 6621468 | 2020 CV CDBG Administration | 21A | | \$691. |
| | | | 6621471 | 2020 CV CDBG Administration | 21A | | \$691. |
| | | | 6621492 | 2020 CV CDBG Administration | 21A | | \$8,547. |
| | | | 6621529 | 2020 CV CDBG Administration | 21A | | \$361. |
| | | | 6621532 | 2020 CV CDBG Administration | 21A | | \$441. |
| | | | 6623411 | 2020 CV CDBG Administration | 21A | | \$4,908. |
| | | | 6623525 | 2020 CV CDBG Administration | 21A | | \$345. |
| | | | 6623735 | 2020 CV CDBG Administration | 21A | | \$535. |
| | | | 6623772 | 2020 CV CDBG Administration | 21A | | \$755. |
| | | | 6623810 | 2020 CV CDBG Administration | 21A | | \$760. |
| | | | 6623960 | 2020 CV CDBG Administration | 21A | | \$236. |
| | | | 6626729 | 2020 CV CDBG Administration | 21A | | \$449. |
| | | | 6627278 | 2020 CV CDBG Administration | 21A | | \$59. |
| | | | 6627484 | 2020 CV CDBG Administration | 21A | | \$11. |
| | | | 6627489 | 2020 CV CDBG Administration | 21A | | \$433. |
| | | | 6633629 | 2020 CV CDBG Administration | 21A | | \$9,377. |
| | | | 6633638 | 2020 CV CDBG Administration | 21A | | \$4,073. |
| | | | 6634415 | 2020 CV CDBG Administration | 21A | | \$289. |
| | | | 6635264 | 2020 CV CDBG Administration | 21A | | \$4,908. |
| | | | 6639805 | 2020 CV CDBG Administration | 21A | | \$23 |
| | | | 6640092 | 2020 CV CDBG Administration | 21A | | \$340. |
| | | | 6640196 | 2020 CV CDBG Administration | 21A | | \$200 |
| | | | 6640291 | 2020 CV CDBG Administration | 21A | | \$401 |
| | | | 6640337 | 2020 CV CDBG Administration | 21A | | \$289 |
| | | | 6640450 6640722 | 2020 CV CDBG Administration | 21A | | \$473 |
| | | | | 2020 CV CDBG Administration 2020 CV CDBG Administration | 21A | | \$200 |
| | | | 6640918 6640978 | | 21A 21A | | \$15 \$260 |
| | | | 6641028 | 2020 CV CDBG Administration 2020 CV CDBG Administration | 21A | | \$200 \$223 |
| | | | 6641053 | 2020 CV CDBG Administration | 21A | | \$46 |
| | | | 6642835 | 2020 CV CDBG Administration | 21A | | \$40 \$40 |
| | | | 6642885 | 2020 CV CDBG Administration | 21A | | \$306 |
| | | | 6642891 | 2020 CV CDBG Administration | 21A | | \$300 \$11 |
| | | | 6643118 | 2020 CV CDBG Administration | 21A | | \$96 |
| | | | 6643257 | 2020 CV CDBG Administration | 21A | | \$312 |
| | | | 6643367 | 2020 CV CDBG Administration | 21A | | \$178 |
| | | | 6643480 | 2020 CV CDBG Administration | 21A | | \$2,408 |
| | | | 6643522 | 2020 CV CDBG Administration | 21A | | \$2,400 \$55 |
| | | | 6643546 | 2020 CV CDBG Administration | 21A | | \$490 |
| | | | 6643578 | 2020 CV CDBG Administration | 21A | | \$312 |
| | | | 6643893 | 2020 CV CDBG Administration | 21A | | \$5,446 |
| | | | 6643935 | 2020 CV CDBG Administration | 21A | | \$5,440 \$546 |
| | | | 6644319 | 2020 CV CDBG Administration | 21A | | \$328 |
| | | | 6644336 | 2020 CV CDBG Administration | 21A | | \$66 |
| | | | 6644380 | 2020 CV CDBG Administration | 21A | | \$133 |
| | | | 6644401 | 2020 CV CDBG Administration | 21A | | \$312 |
| | | | 6644454 | 2020 CV CDBG Administration | 21A | | \$178 |
| | | | 6644554 | 2020 CV CDBG Administration | 21A | | \$8 |
| | | | 6647851 | 2020 CV CDBG Administration | 21A | | \$4,908 |
| | | | 6655665 | 2020 CV CDBG Administration | 21A | | \$4,900 \$44 |
| | | | 6658062 | 2020 CV CDBG Administration | 21A | | \$312 |
| | | | 6659324 | 2020 CV CDBG Administration | 21A | | \$4,908 |
| | | | 6661622 | 2020 CV CDBG Administration | 21A | | \$3,176 |
| | | | 6663465 | 2020 CV CDBG Administration | 21A | | \$3,176 \$786 |
| | | | 6663954 | 2020 CV CDBG Administration | 21A | | \$713 |
| | | | 6663967 | 2020 CV CDBG Administration | 21A | | φ/13 \$5 |
| | | | 6663978 | 2020 CV CDBG Administration | 21A 21A | | ან \$590 |
| | | | 0003810 | 2020 CV CDBG Administration | ZIA | | დამს |



DATE: 11-30-23 TIME: PAGE:

10:56

23

| Plan Year | IDIS Project | IDIS Activity | Voucher Number | Activity Name | Matrix Code | National Objective | Drawn Amount |
|-----------|--------------|------------------|--------------------|---|----------------|-----------------------|------------------------|
| 2020 | 4 | 4379 | 6664060 | 2020 CV CDBG Administration | 21A | | \$223.00 |
| | | | 6664135 | 2020 CV CDBG Administration | 21A | | \$223.00 |
| | | | 6664664 | 2020 CV CDBG Administration | 21A | | \$560.11 |
| | | | 6664689 6664988 | 2020 CV CDBG Administration | 21A | | \$587.78 |
| | | | 6665143 | 2020 CV CDBG Administration 2020 CV CDBG Administration | 21A 21A | | \$55.32 \$428.73 |
| | | | 6665392 | 2020 CV CDBG Administration | 21A 21A | | \$34.58 |
| | | | 6665666 | 2020 CV CDBG Administration | 21A | | \$3,205.57 |
| | | | 6666442 | 2020 CV CDBG Administration | 21A | | \$3,919.28 |
| | | | 6666912 | 2020 CV CDBG Administration | 21A | | \$145.21 |
| | | | 6668011 | 2020 CV CDBG Administration | 21A | | \$3,198.97 |
| | | | 6669451 | 2020 CV CDBG Administration | 21A | | \$7,804.82 |
| | | | 6670082 | 2020 CV CDBG Administration | 21A | | \$601.61 |
| | | | 6670418 | 2020 CV CDBG Administration | 21A | | \$3,570.20 |
| | | | 6673688 | 2020 CV CDBG Administration | 21A | | \$6,869.35 |
| | | | 6674589 | 2020 CV CDBG Administration | 21A | | \$4,908.10 |
| | | | 6675028 | 2020 CV CDBG Administration | 21A | | \$223.00 |
| | | | 6675139 | 2020 CV CDBG Administration | 21A | | \$267.60 |
| | | | 6676209 | 2020 CV CDBG Administration | 21A | | \$223.00 |
| | | | 6676636 6676714 | 2020 CV CDBG Administration 2020 CV CDBG Administration | 21A 21A | | \$133.80 \$6,271.81 |
| | | | 6677203 | 2020 CV CDBG Administration | 21A 21A | | \$382.63 |
| | | | 6677223 | 2020 CV CDBG Administration | 21A 21A | | \$304.26 |
| | | | 6677238 | 2020 CV CDBG Administration | 21A | | \$97.96 |
| | | | 6677357 | 2020 CV CDBG Administration | 21A | | \$200.70 |
| | | | 6677368 | 2020 CV CDBG Administration | 21A | | \$223.00 |
| | | | 6677384 | 2020 CV CDBG Administration | 21A | | \$156.10 |
| | | | 6677399 | 2020 CV CDBG Administration | 21A | | \$245.30 |
| | | | 6677440 | 2020 CV CDBG Administration | 21A | | \$507.33 |
| | | | 6677710 | 2020 CV CDBG Administration | 21A | | \$111.50 |
| | | | 6677746 | 2020 CV CDBG Administration | 21A | | \$234.15 |
| | | | 6677765 | 2020 CV CDBG Administration | 21A | | \$384.68 |
| | | | 6677780 | 2020 CV CDBG Administration | 21A | | \$624.40 |
| | | | 6677823 | 2020 CV CDBG Administration | 21A | | \$301.05 |
| | | | 6679806 | 2020 CV CDBG Administration | 21A | | \$387.24 |
| | | | 6679852 | 2020 CV CDBG Administration | 21A | | \$50.02 |
| | | | 6679898 | 2020 CV CDBG Administration 2020 CV CDBG Administration | 21A 21A | | \$523.23 \$66.90 |
| | | | 6680358 | 2020 CV CDBG Administration | 21A 21A | | \$53.94 |
| | | | 6680722 | 2020 CV CDBG Administration | 21A | | \$245.30 |
| | | | 6681860 | 2020 CV CDBG Administration | 21A | | \$156.10 |
| | | | 6683795 | 2020 CV CDBG Administration | 21A | | \$442.56 |
| | | | 6683834 | 2020 CV CDBG Administration | 21A | | \$859.76 |
| | | | 6684011 | 2020 CV CDBG Administration | 21A | | \$4,908.10 |
| | | | 6687242 | 2020 CV CDBG Administration | 21A | | \$115.48 |
| | | | 6687400 | 2020 CV CDBG Administration | 21A | | \$407.99 |
| | | | 6687564 | 2020 CV CDBG Administration | 21A | | \$129.54 |
| | | | 6687575 | 2020 CV CDBG Administration | 21A | | \$235.11 |
| | | | 6688164 | 2020 CV CDBG Administration | 21A | | \$297.34 |
| | | | 6689890 | 2020 CV CDBG Administration | 21A | | \$8,380.26 |
| | | | 6690282 | 2020 CV CDBG Administration | 21A | | \$105.34 |
| | | | 6690287 | 2020 CV CDBG Administration | 21A | | \$472.52 |
| | | | 6690836 | 2020 CV CDBG Administration 2020 CV CDBG Administration | 21A 21A | | \$98.42 \$6.867.06 |
| | | | 6691022 6691290 | 2020 CV CDBG Administration 2020 CV CDBG Administration | 21A 21A | | \$6,867.06 \$89.90 |
| | | | 6691470 | 2020 CV CDBG Administration | 21A 21A | | \$6.45 |
| | | | 6691572 | | 21A 21A | | \$69.84 |
| | | | 6691736 | 2020 CV CDBG Administration | 21A | | \$42.64 |
| | | | 6691755 | 2020 CV CDBG Administration | 21A | | \$5,322.67 |
| | | | 6691901 | 2020 CV CDBG Administration | 21A | | \$245.30 |
| | | | 6691933 | 2020 CV CDBG Administration | 21A | | \$28.81 |
| | | | | | | | |



DATE: 11-30-23 TIME: PAGE:

10:56

24

| Plan Year | IDIS Project | IDIS Activity | Voucher Number | Activity Name | Matrix Code | National Objective | Drawn Amount |
|-----------|--------------|------------------|--------------------|---|----------------|-----------------------|----------------------|
| 2020 | 4 | 4379 | 6691951 | 2020 CV CDBG Administration | 21A | | \$317.78 |
| | | | 6691994 | 2020 CV CDBG Administration | 21A | | \$133.80 |
| | | | 6692662 | 2020 CV CDBG Administration | 21A | | \$381.33 |
| | | | 6692694 | 2020 CV CDBG Administration | 21A | | \$223.00 |
| | | | 6692725 | 2020 CV CDBG Administration | 21A | | \$245.30 |
| | | | 6692788 | 2020 CV CDBG Administration | 21A | | \$596.52 |
| | | | 6693375 | 2020 CV CDBG Administration | 21A | | \$312.20 |
| | | | 6693620 | 2020 CV CDBG Administration | 21A | | \$7,209.16 |
| | | | 6694239 | 2020 CV CDBG Administration | 21A 21A | | \$405.68 \$269.69 |
| | | | 6694278 6694280 | 2020 CV CDBG Administration 2020 CV CDBG Administration | 21A 21A | | \$239.72 |
| | | | 6694425 | 2020 CV CDBG Administration | 21A 21A | | \$225.89 |
| | | | 6694497 | 2020 CV CDBG Administration | 21A 21A | | \$36.88 |
| | | | 6694708 | 2020 CV CDBG Administration | 21A | | \$4,018.56 |
| | | | 6695202 | 2020 CV CDBG Administration | 21A | | \$5,006.27 |
| | | | 6695765 | 2020 CV CDBG Administration | 21A | | \$178.40 |
| | | | 6696259 | 2020 CV CDBG Administration | 21A | | \$108.33 |
| | | | 6701220 | 2020 CV CDBG Administration | 21A | | \$490.60 |
| | | | 6704872 | 2020 CV CDBG Administration | 21A | | \$5,006.27 |
| | | | 6713567 | 2020 CV CDBG Administration | 21A | | \$3,166.57 |
| | | | 6714169 | 2020 CV CDBG Administration | 21A | | \$5,006.27 |
| | | | 6714954 | 2020 CV CDBG Administration | 21A | | \$2,597.35 |
| | | | 6719414 | 2020 CV CDBG Administration | 21A | | \$33.45 |
| | | | 6719560 | 2020 CV CDBG Administration | 21A | | \$7.46 |
| | | | 6723131 | 2020 CV CDBG Administration | 21A | | \$7.61 |
| | | | 6723628 | 2020 CV CDBG Administration | 21A | | \$23.05 |
| | | | 6723632 | 2020 CV CDBG Administration | 21A | | \$105.57 |
| | | | 6724057 | 2020 CV CDBG Administration | 21A | | \$69.38 |
| | | | 6724224 | 2020 CV CDBG Administration | 21A | | \$1.15 |
| | | | 6724757 | 2020 CV CDBG Administration | 21A | | \$5,006.27 |
| | | | 6724945 | 2020 CV CDBG Administration | 21A | | \$156.10 |
| | | | 6725255 | 2020 CV CDBG Administration | 21A | | \$3,034.52 |
| | | | 6725369 | 2020 CV CDBG Administration | 21A | | \$206.28 |
| | | | 6727790 | 2020 CV CDBG Administration | 21A | | \$156.10 |
| | | | 6728898 | 2020 CV CDBG Administration | 21A | | \$26.97 |
| | | | 6730545 | 2020 CV CDBG Administration | 21A | | \$234.15 |
| | | | 6734467 | 2020 CV CDBG Administration | 21A | | \$16.72 |
| | | | 6735443 | 2020 CV CDBG Administration | 21A | | \$5,006.27 |
| | | | 6738290 | 2020 CV CDBG Administration | 21A | | \$2,294.29 |
| | | | 6739380 | 2020 CV CDBG Administration | 21A | | \$3,188.64 |
| | | | 6742863 | 2020 CV CDBG Administration | 21A | | \$457.15 |
| | | | 6743238 | 2020 CV CDBG Administration | 21A | | \$163.66 |
| | | | 6744951 | 2020 CV CDBG Administration | 21A | | \$15.44 |
| | | | 6744970 | 2020 CV CDBG Administration | 21A | | \$5.76 |
| | | | 6745809 | 2020 CV CDBG Administration | 21A | | \$3,127.46 |
| | | | 6746841 | 2020 CV CDBG Administration | 21A | | \$5,006.27 |
| | | | 6747804 | 2020 CV CDBG Administration | 21A | | \$429.28 |
| | | | 6748982 | 2020 CV CDBG Administration | 21A | | \$2,519.77 |
| | | | 6754297 | 2020 CV CDBG Administration | 21A | | \$2,046.65 |
| | | | 6755466 | 2020 CV CDBG Administration | 21A | | \$2,510.16 |
| | | | 6756940 | 2020 CV CDBG Administration | 21A | | \$2,371.53 |
| | | | 6758399 | 2020 CV CDBG Administration | 21A | | \$5,006.27 |
| | | | 6766278 | 2020 CV CDBG Administration | 21A | | \$8.76 |
| | | | 6766617 | 2020 CV CDBG Administration | 21A | | \$579.80 |
| | | | 6768928 | 2020 CV CDBG Administration | 21A | | \$28.12 |
| | | | 6769028 | 2020 CV CDBG Administration | 21A | | \$607.68 |
| | | | 6769786 | 2020 CV CDBG Administration | 21A | | \$609.67 |
| | | | 6769970 | 2020 CV CDBG Administration | 21A | | \$629.98 |
| | | | 6771232 | 2020 CV CDBG Administration | 21A | | \$5,006.27 |
| | | | 6778121 | 2020 CV CDBG Administration | 21A | | \$1,960.73 |
| | | | 6780924 | 2020 CV CDBG Administration | 21A | | \$2,343.87 |



DATE: 11-30-23 TIME: 10:56 PAGE: 25

| Plan Year | IDIS Project | IDIS Activity | Voucher Number | Activity Name | Matrix Code | National Objective | Drawn Amount |
|-----------|--------------|------------------|-------------------|-----------------------------|----------------|-----------------------|--------------|
| 2020 | 4 | 4379 | 6781825 | 2020 CV CDBG Administration | 21A | | \$5,006.27 |
| | | | 6784253 | 2020 CV CDBG Administration | 21A | | \$2,162.85 |
| | | | 6786848 | 2020 CV CDBG Administration | 21A | | \$13.83 |
| | | | 6790219 | 2020 CV CDBG Administration | 21A | | \$2,555.37 |
| | | | 6791170 | 2020 CV CDBG Administration | 21A | | \$1,656.02 |
| | | | 6792009 | 2020 CV CDBG Administration | 21A | | \$1,720.32 |
| | | | 6792606 | 2020 CV CDBG Administration | 21A | | \$38.53 |
| | | | 6793878 | 2020 CV CDBG Administration | 21A | | \$5,006.27 |
| | | | 6793936 | 2020 CV CDBG Administration | 21A | | \$1,266.66 |
| | | | 6796063 | 2020 CV CDBG Administration | 21A | | \$4,442.88 |
| | | | 6797247 | 2020 CV CDBG Administration | 21A | | \$26.05 |
| | | | 6798528 | 2020 CV CDBG Administration | 21A | | \$2,056.54 |
| | | | 6800494 | 2020 CV CDBG Administration | 21A | | \$351.22 |
| | | | 6800589 | 2020 CV CDBG Administration | 21A | | \$741.18 |
| | | | 6802160 | 2020 CV CDBG Administration | 21A | | \$755.75 |
| | | | 6803851 | 2020 CV CDBG Administration | 21A | | \$5,006.27 |
| | | | 6807078 | 2020 CV CDBG Administration | 21A | | \$1,298.77 |
| | | | 6810007 | 2020 CV CDBG Administration | 21A | | \$110.64 |
| | | | 6810294 | 2020 CV CDBG Administration | 21A | | \$21.90 |
| | | | 6813167 | 2020 CV CDBG Administration | 21A | | \$1,234.37 |
| | | | 6818805 | 2020 CV CDBG Administration | 21A | | \$1,389.36 |
| | | | 6820430 | 2020 CV CDBG Administration | 21A | | \$1,133.74 |
| | | | 6821486 | 2020 CV CDBG Administration | 21A | | \$176.10 |
| | | | 6824515 | 2020 CV CDBG Administration | 21A | | \$1,293.61 |
| | | | 6827423 | 2020 CV CDBG Administration | 21A | | \$546.35 |
| | | | 6828402 | 2020 CV CDBG Administration | 21A | | \$5,106.56 |
| | | | 6831471 | 2020 CV CDBG Administration | 21A | | \$5,006.27 |
| | | | 6831941 | 2020 CV CDBG Administration | 21A | | \$68.46 |
| | | | 6831944 | 2020 CV CDBG Administration | 21A | | \$1,860.66 |
| | | | 6837064 | 2020 CV CDBG Administration | 21A | | \$1,759.05 |
| | | | 6838762 | 2020 CV CDBG Administration | 21A | | \$5,106.56 |
| Total | | | | | | - | \$677,135.40 |



Office of Community Planning and Development U.S. Department of Housing and Urban Development Integrated Disbursement and Information System Expenditure Report

DATE: 11-30-23 TIME: 11:02 PAGE: 1

Use of CDBG Funds by ORANGE COUNTY,FL from 10-01-2022 to 09-30-2023

| Matrix Code 14A 14B | Activity Group | Matrix Code Name | during PY 2022 | Total Disbursed in 2022 |
|------------------------------|-------------------|--|-------------------|----------------------------|
| 14A | HR | Matrix Code Name | PY 2022 | in 2022 |
| | | | | 111 2022 |
| | | | | |
| 14B | | Rehab; Single-Unit Residential | 2,358,610.50 | 36.50% |
| | HR | Rehab; Multi-Unit Residential | 1,079,870.87 | 16.71% |
| 14H | HR | Rehabilitation Administration | 347,692.72 | 5.38% |
| 14I | HR | Lead-Based/Lead Hazard Test/Abate | 5,455.76 | 0.08% |
| Subtota | l for : Hous | ing | 3,791,629.85 | 58.68% |
| | D.T. | | 00 750 47 | 4.450/ |
| 03C | PI | Homeless Facilities (not operating costs) | 93,750.47 | 1.45% |
| 03E | PI | Neighborhood Facilities | 391,118.02 | 6.05% |
| Subtota | l for : Publi | c Facilities and Improvements | 484,868.49 | 7.50% |
| 03T | PS | Operating Costs of Homeless/AIDS Patients Programs | 31,130.71 | 0.48% |
| 05A | PS | Senior Services | 96,212.29 | 1.49% |
| 05B | PS | Services for Persons with Disabilities | 139,687.07 | 2.16% |
| 05C | PS | Legal Services | 41,303.91 | 0.64% |
| 05D | PS | Youth Services | 34,243.83 | 0.53% |
| 05F | PS | Substance Abuse Services | 60,824.45 | 0.94% |
| 05G | PS | Services for victims of domestic violence, dating violence, sexual assault or stalking | 35,052.19 | 0.54% |
| 05H | PS | Employment Training | 82,684.17 | 1.28% |
| 05L | PS | Child Care Services | 208,309.77 | 3.22% |
| 05M | PS | Health Services | 59,701.21 | 0.92% |
| 050 | PS | Mental Health Services | 43,706.27 | 0.68% |
| 05Q | PS | Subsistence Payment | 47,560.56 | 0.74% |
| 05X | PS | Housing Information and Referral Services | 39,109.55 | 0.61% |
| Subtota | l for : Publi | - | 919,525.98 | 14.23% |
| | | | | |
| 21A | AP | General Program Administration | 1,262,522.01 | 19.54% |
| 21D | AP | Fair Housing Activities (subject to 20% Admin Cap) | 3,360.00 | 0.05% |
| Subtota | I for : Gene | ral Administration and Planning | 1,265,882.01 | 19.59% |
| Total Di | sbursemen | ts | 6,461,906.33 | 100.00% |



Office of Community Planning and Development U.S. Department of Housing and Urban Development Integrated Disbursement and Information System Expenditure Report

DATE: 12-01-23 TIME: 11:48 PAGE: 1

Use of CDBG-CV Funds by ORANGE COUNTY,FL from 10-01-2022 to 09-30-2023

| Matrix | Matrix Activity | | Disbursements | Percent of |
|----------|-----------------|--|---------------|-----------------|
| | • | | during | Total Disbursed |
| Code | Group | Matrix Code Name | PY 2022 | in 2022 |
| | | | | |
| 14B | HR | Rehab; Multi-Unit Residential | 2,494.00 | 0.19% |
| Subtota | l for : Hous | ing | 2,494.00 | 0.19% |
| | | | | |
| 03B | PI | Facility for Persons with Disabilities | 277,725.00 | 21.39% |
| 03C | PI | Homeless Facilities (not operating costs) | 455,279.85 | 35.07% |
| 03E | PI | Neighborhood Facilities | 353,586.60 | 27.24% |
| Subtota | l for : Publi | c Facilities and Improvements | 1,086,591.45 | 83.71% |
| | | | | |
| 03T | PS | Operating Costs of Homeless/AIDS Patients Programs | 38,089.98 | 2.93% |
| 05C | PS | Legal Services | 28,633.02 | 2.21% |
| 05D | PS | Youth Services | 7,944.50 | 0.61% |
| 05H | PS | Employment Training | 15,428.48 | 1.19% |
| Subtota | l for : Publi | c Services | 90,095.98 | 6.94% |
| | | | | |
| 21A | AP | General Program Administration | 118,938.44 | 9.16% |
| Subtota | l for : Gene | ral Administration and Planning | 118,938.44 | 9.16% |
| Total Di | sbursemen | ts | 1,298,119.87 | 100.00% |



DATE: 11-30-23 TIME: 11:06 PAGE: 1

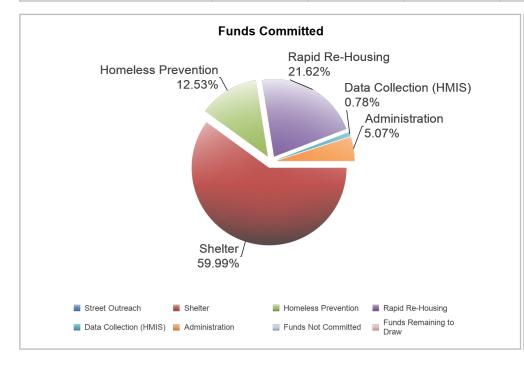
ORANGE COUNTY, FL 2022

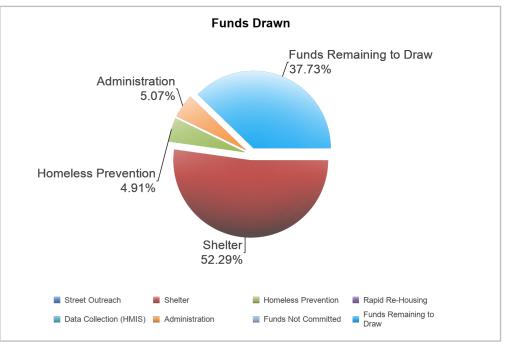
ESG Program Level Summary

| Grant Number | Total Grant Amount | Total Funds Committed | Total Funds Available to Commit | % of Grant Funds Not Committed | Grant Funds Drawn | % of Grant Funds Drawn | Available to Draw | % Remaining to Draw | |
|--------------|-----------------------|--------------------------|---------------------------------------|-----------------------------------|----------------------|---------------------------|-------------------|------------------------|--|
| E22UC120003 | \$638,241.00 | \$638,241.00 | \$0.00 | 0.00% | \$397,431.41 | 62.27% | \$240,809.59 | 37.73% | |

ESG Program Components

| Activity Type | Total Committed to Activities | % of Grant Committed | Drawn Amount | % of Grant Drawn |
|-------------------------|-------------------------------|-------------------------|--------------|------------------|
| Street Outreach | \$0.00 | 0.00% | \$0.00 | 0.00% |
| Shelter | \$382,900.00 | 59.99% | \$333,734.81 | 52.29% |
| Homeless Prevention | \$80,000.00 | 12.53% | \$31,355.60 | 4.91% |
| Rapid Re-Housing | \$138,000.00 | 21.62% | \$0.00 | 0.00% |
| Data Collection (HMIS) | \$5,000.00 | 0.78% | \$0.00 | 0.00% |
| Administration | \$32,341.00 | 5.07% | \$32,341.00 | 5.07% |
| Funds Not Committed | \$0.00 | 0.00% | \$0.00 | 0.00% |
| Funds Remaining to Draw | \$0.00 | 0.00% | \$240,809.59 | 37.73% |
| Total | \$638,241.00 | 100.00% | \$638,241.00 | 100.00% |







DATE: 11-30-23 TIME: 11:06 PAGE: 2

ORANGE COUNTY, FL 2022

24-Month Grant Expenditure Deadline

All of the recipient's grant must be expended for eligible activity costs within 24 months after the date HUD signs the grant agreement with the recipient. Expenditure means either an actual cash disbursement for a direct charge for a good or service or an indirect cost or the accrual of a direct charge for a good or service or an indirect cost. This report uses draws in IDIS to measure expenditures. HUD allocated Fiscal Year 2011 ESG funds in two allocations. For FY2011, this Obligation Date is the date of the first allocation. This report does not list the Obligation Date, does not calculate the Expenditure Deadline, and does not track the Days Remaining for the FY 2011 second allocation.

Grant Amount: \$638,241.00

| Grant Number | Draws to Date | HUD Obligation Date | Expenditure Deadline | Days Remaining to Meet Requirement Date | Expenditures Required |
|--------------|---------------|------------------------|-------------------------|---|--------------------------|
| E22UC120003 | \$397,431.41 | 10/28/2022 | 10/28/2024 | 333 | \$240,809.59 |

60% Cap on Emergency Shelter and Street Outreach

The cap refers to the total amount of the recipient's fiscal year grant, allowed for emergency shelter and street outreach activities, is capped at 60 percent. This amount cannot exceed the greater of: (1) 60% of the overall grant for the year; or, (2) the amount of Fiscal Year 2010 ESG funds committed for homeless assistance activities. (Note: the HESG-CV grants are currently exempt from the 60% funding cap restrictions.)

| Amount Committed to Shelter | Amount Committed to Street Outreach | Total Amount Committed to Shelter and Street Outreach | % Committed to Shelter and Street Outreach | 2010 Funds Committed to Homeless Assistance Activities | Total Drawn for Shelter and Street Outreach | % Drawn for Shelter and Street Outreach |
|-----------------------------|--|---|--|--|---|---|
| \$382,900.00 | \$0.00 | \$382,900.00 | 59.99% | \$230,749.00 | \$333,734.81 | 52.29% |

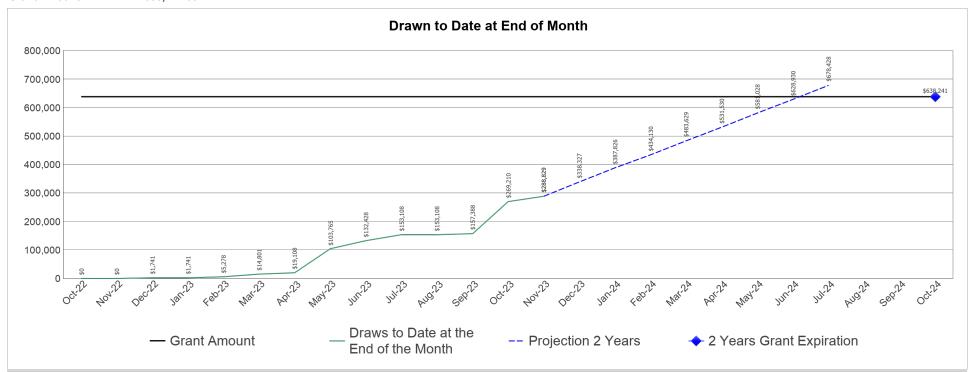


DATE: 11-30-23 TIME: 11:06 PAGE: 3

ORANGE COUNTY, FL 2022

ESG Draws By Month (at the total grant level):

Grant Amount: 638,241.00



ESG Draws By Quarter (at the total grant level):

| Quarter End Date | Draws for the Quarter | Draws to Date at the End of the Quarter | % Drawn for the Quarter | % Drawn to Date at End of Quarter |
|------------------|--------------------------|---|----------------------------|-----------------------------------|
| 12/31/2022 | \$1,741.38 | \$1,741.38 | 0.27% | 0.27% |
| 03/31/2023 | \$13,059.17 | \$14,800.55 | 2.05% | 2.32% |
| 06/30/2023 | \$117,627.43 | \$132,427.98 | 18.43% | 20.75% |
| 09/30/2023 | \$24,959.80 | \$157,387.78 | 3.91% | 24.66% |
| 12/31/2023 | \$131,441.44 | \$288,829.22 | 20.59% | 45.25% |



DATE: 11-30-23 TIME: 11:06 PAGE: 4

ORANGE COUNTY, FL 2022

ESG Subrecipient Commitments and Draws by Activity Category:

| Subecipient | Activity Type | Committed | Drawn |
|---|----------------------------------|--------------|--------------|
| | Administration | \$32,341.00 | \$32,341.00 |
| ORANGE COUNTY | Total | \$32,341.00 | \$32,341.00 |
| ORANGE COUNTY | Total Remaining to be Drawn | \$0.00 | \$0.00 |
| OVENANT HOUSE tholic Charities of Central Florida, Inc. | Percentage Remaining to be Drawn | \$0.00 | 0.00% |
| | Shelter | \$70,000.00 | \$56,703.26 |
| COVENANT HOUSE | Total | \$70,000.00 | \$56,703.26 |
| COVENANT HOUSE | Total Remaining to be Drawn | \$0.00 | \$13,296.74 |
| | Percentage Remaining to be Drawn | \$0.00 | 19.00% |
| | Rapid Re-Housing | \$138,000.00 | \$0.00 |
| Catholia Charitian of Control Florida Inc | Total | \$138,000.00 | \$0.00 |
| Catholic Charties of Central Florida, Inc. | Total Remaining to be Drawn | \$0.00 | \$138,000.00 |
| | Percentage Remaining to be Drawn | \$0.00 | 100.00% |
| | Shelter | \$100,000.00 | \$97,359.18 |
| Coalition for the Homeless of Central Florida | Total | \$100,000.00 | \$97,359.18 |
| | Total Remaining to be Drawn | \$0.00 | \$2,640.82 |
| | Percentage Remaining to be Drawn | \$0.00 | 2.64% |
| | Shelter | \$77,900.00 | \$71,619.26 |
| Harbar Harra of Cartral Florida Inc | Total | \$77,900.00 | \$71,619.26 |
| Harbor House of Central Florida, Inc. | Total Remaining to be Drawn | \$0.00 | \$6,280.74 |
| | Percentage Remaining to be Drawn | \$0.00 | 8.06% |
| | Data Collection (HMIS) | \$5,000.00 | \$0.00 |
| Hamalaga Camiraa Nahwadi of Cambral Florida | Total | \$5,000.00 | \$0.00 |
| Homeless Services Network of Central Florida | Total Remaining to be Drawn | \$0.00 | \$5,000.00 |
| | Percentage Remaining to be Drawn | \$0.00 | 100.00% |
| | Shelter | \$60,000.00 | \$33,053.12 |
| | Homeless Prevention | \$80,000.00 | \$31,355.60 |
| Family Promise of Greater Orlando | Total | \$140,000.00 | \$64,408.72 |
| | Total Remaining to be Drawn | \$0.00 | \$75,591.28 |
| | Percentage Remaining to be Drawn | \$0.00 | 53.99% |
| | Shelter | \$75,000.00 | \$74,999.99 |
| The Columbian Armou | Total | \$75,000.00 | \$74,999.99 |
| The Salvation Army | Total Remaining to be Drawn | \$0.00 | \$0.01 |
| | Percentage Remaining to be Drawn | \$0.00 | 0.00% |



DATE: 11-30-23 TIME: 11:06 PAGE: 5

ORANGE COUNTY, FL 2022

ESG Subrecipients by Activity Category

| Activity Type | Subecipient |
|------------------------|---|
| | COVENANT HOUSE |
| | Coalition for the Homeless of Central Florida |
| Shelter | Harbor House of Central Florida, Inc. |
| | Family Promise of Greater Orlando |
| | The Salvation Army |
| Homeless Prevention | Family Promise of Greater Orlando |
| Rapid Re-Housing | Catholic Charities of Central Florida, Inc. |
| Data Collection (HMIS) | Homeless Services Network of Central Florida |
| Administration | ORANGE COUNTY |



DATE: 11-30-23 TIME: PAGE:

11:11

ORANGE COUNTY, FL

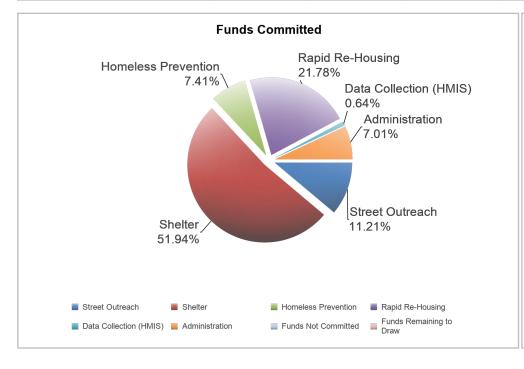
2020

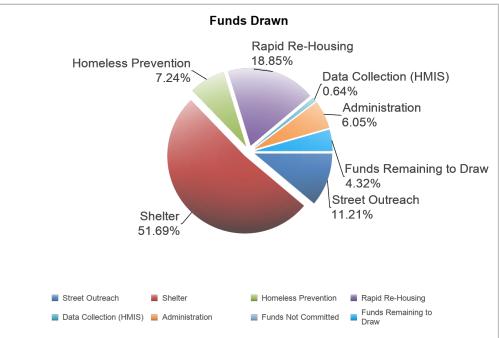
ESG-CV Program Level Summary

| Grant Number | Total Grant Amount | Total Funds Committed | Total Funds Available to Commit | % of Grant Funds Not Committed | Grant Funds Drawn | % of Grant Funds Drawn | Available to Draw | % Remaining to Draw |
|--------------|-----------------------|--------------------------|---------------------------------------|-----------------------------------|----------------------|---------------------------|-------------------|------------------------|
| E20UW120003 | \$6,284,674.79 | \$6,284,674.79 | \$0.00 | 0.00% | \$6,013,078.51 | 95.68% | \$271,596.28 | 4.32% |

ESG-CV Program Components

| Activity Type | Total Committed to Activities | % of Grant Committed | Drawn Amount | % of Grant Drawn |
|-------------------------|-------------------------------|-------------------------|----------------|------------------|
| Street Outreach | \$704,767.00 | 11.21% | \$704,767.00 | 11.21% |
| Shelter | \$3,264,369.00 | 51.94% | \$3,248,637.33 | 51.69% |
| Homeless Prevention | \$465,763.00 | 7.41% | \$454,697.34 | 7.24% |
| Rapid Re-Housing | \$1,368,994.00 | 21.78% | \$1,184,778.35 | 18.85% |
| Data Collection (HMIS) | \$40,000.00 | 0.64% | \$40,000.00 | 0.64% |
| Administration | \$440,781.79 | 7.01% | \$380,198.49 | 6.05% |
| Funds Not Committed | \$0.00 | 0.00% | \$0.00 | 0.00% |
| Funds Remaining to Draw | \$0.00 | 0.00% | \$271,596.28 | 4.32% |
| Total | \$6,284,674.79 | 100.00% | \$6,284,674.79 | 100.00% |







2020

DATE: 11-30-23 TIME:

11:11 PAGE:

24-Month Grant Expenditure Deadline

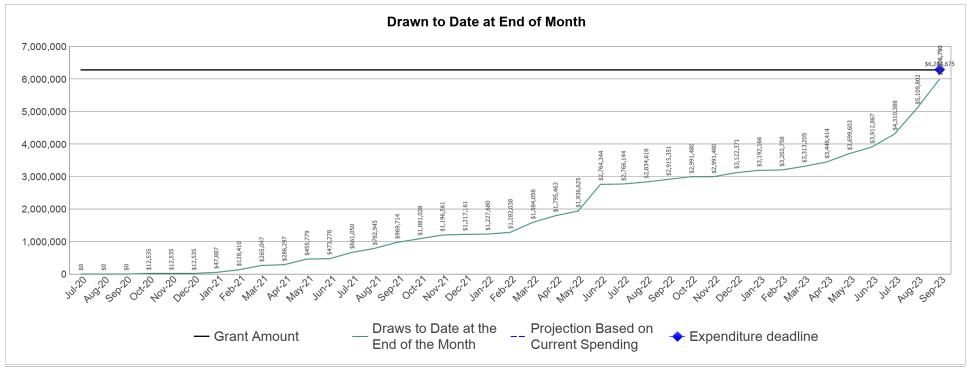
All of the recipient's grant must be expended for eligible activity costs within 24 months after the date HUD signs the grant agreement with the recipient. Expenditure means either an actual cash disbursement for a direct charge for a good or service or an indirect cost or the accrual of a direct charge for a good or service or an indirect cost. This report uses draws in IDIS to measure expenditures. HUD allocated Fiscal Year 2011 ESG funds in two allocations. For FY2011, this Obligation Date is the date of the first allocation. This report does not list the Obligation Date, does not calculate the Expenditure Deadline, and does not track the Days Remaining for the FY 2011 second allocation.

\$6,284,674.79 **Grant Amount:**

| Grant Number | Draws to Date | HUD Obligation Date | Expenditure Deadline | Days Remaining to Meet Requirement Date | Expenditures Required | |
|--------------|----------------|------------------------|-------------------------|---|--------------------------|--|
| E20UW120003 | \$6,013,078.51 | 07/17/2020 | 09/30/2023 | (61) | \$271,596.28 | |

ESG Draws By Month (at the total grant level):

Grant Amount: 6.284.674.79



ESG-CV Draws By Quarter (at the total grant level):

| Quarter End Date | Draws for the Quarter | Draws to Date at the End of the Quarter | % Drawn for the Quarter | % Drawn to Date at End of Quarter |
|------------------|--------------------------|---|----------------------------|-----------------------------------|
| 09/30/2020 | \$0.00 | \$0.00 | 0.00% | 0.00% |
| 12/31/2020 | \$12,534.90 | \$12,534.90 | 0.20% | 0.20% |
| 03/31/2021 | \$252,511.76 | \$265,046.66 | 4.02% | 4.22% |



DATE: 11-30-23 TIME: PAGE:

11:11 3

| Quarter End Date | Draws for the Quarter | Draws to Date at the End of the Quarter | % Drawn for the Quarter | % Drawn to Date at End of Quarter |
|------------------|-----------------------|---|-------------------------|-----------------------------------|
| 06/30/2021 | \$208,231.43 | \$473,278.09 | 3.31% | 7.53% |
| 09/30/2021 | \$496,435.67 | \$969,713.76 | 7.90% | 15.43% |
| 12/31/2021 | \$247,446.78 | \$1,217,160.54 | 3.94% | 19.37% |
| 03/31/2022 | \$366,897.60 | \$1,584,058.14 | 5.84% | 25.21% |
| 06/30/2022 | \$1,180,286.15 | \$2,764,344.29 | 18.78% | 43.99% |
| 09/30/2022 | \$151,006.41 | \$2,915,350.70 | 2.40% | 46.39% |
| 12/31/2022 | \$207,020.24 | \$3,122,370.94 | 3.29% | 49.68% |
| 03/31/2023 | \$190,833.83 | \$3,313,204.77 | 3.04% | 52.72% |
| 06/30/2023 | \$599,662.01 | \$3,912,866.78 | 9.54% | 62.26% |
| 09/30/2023 | \$2,093,922.72 | \$6,006,789.50 | 33.32% | 95.58% |



DATE: 11-30-23 TIME: PAGE:

11:11

ORANGE COUNTY, FL 2020

ESG-CV Subrecipient Commitments and Draws by Activity Category:

| Subecipient | Activity Type | Committed | Drawn |
|---|----------------------------------|----------------|---------------|
| | Administration | \$440,781.79 | \$380,198.4 |
| ODANICE COUNTY | Total | \$440,781.79 | \$380,198.4 |
| RANGE COUNTY | Total Remaining to be Drawn | \$0.00 | \$60,583.3 |
| | Percentage Remaining to be Drawn | \$0.00 | 13.749 |
| | Homeless Prevention | \$0.00 | \$0.0 |
| Oathalia Obasitias of Oastaal Florida Isra | Total | \$0.00 | \$0.0 |
| Catholic Charities of Central Florida, Inc. | Total Remaining to be Drawn | \$0.00 | \$0.0 |
| | Percentage Remaining to be Drawn | \$0.00 | 100.00% |
| | Shelter | \$479,637.00 | \$479,633.6 |
| | Homeless Prevention | \$199,435.00 | \$188,370.0 |
| Coalition for the Homeless of Central Florida | Total | \$679,072.00 | \$668,003.7 |
| | Total Remaining to be Drawn | \$0.00 | \$11,068.2 |
| | Percentage Remaining to be Drawn | \$0.00 | 1.63% |
| | Shelter | \$95,000.00 | \$94,809.5 |
| | Total | \$95,000.00 | \$94,809.5 |
| Harbor House of Central Florida, Inc. | Total Remaining to be Drawn | \$0.00 | \$190.4 |
| | Percentage Remaining to be Drawn | \$0.00 | 0.209 |
| | Shelter | \$1,000,000.00 | \$985,766.2 |
| | Rapid Re-Housing | \$1,368,994.00 | \$1,184,778.3 |
| | Data Collection (HMIS) | \$40,000.00 | \$40,000.0 |
| Homeless Services Network of Central Florida | Total | \$2,408,994.00 | \$2,210,544.6 |
| | Total Remaining to be Drawn | \$0.00 | \$198,449.3 |
| | Percentage Remaining to be Drawn | \$0.00 | 8.249 |
| | Street Outreach | \$704,767.00 | \$704,767.0 |
| 0.4.1.7 | Total | \$704,767.00 | \$704,767.0 |
| S.A.L.T. | Total Remaining to be Drawn | \$0.00 | \$0.0 |
| | Percentage Remaining to be Drawn | \$0.00 | 0.00 |
| | Shelter | \$455,500.00 | \$454,529.8 |
| 5 11 D 1 10 1 0 1 1 | Total | \$455,500.00 | \$454,529.8 |
| Family Promise of Greater Orlando | Total Remaining to be Drawn | \$0.00 | \$970.1 |
| | Percentage Remaining to be Drawn | \$0.00 | 0.219 |
| | Shelter | \$1,069,000.00 | \$1,069,000.0 |
| T. O | Total | \$1,069,000.00 | \$1,069,000.0 |
| The Salvation Army | Total Remaining to be Drawn | \$0.00 | \$0.0 |
| | Percentage Remaining to be Drawn | \$0.00 | 0.009 |
| | Shelter | \$165,232.00 | \$164,898.0 |
| | Total | \$165,232.00 | \$164,898.0 |
| Covenat House FLorida, Inc | Total Remaining to be Drawn | \$0.00 | \$333.9 |
| | Percentage Remaining to be Drawn | \$0.00 | 0.20% |
| Embrace Families Solutions, Inc | Homeless Prevention | \$266,328.00 | \$266,327.2 |



DATE:

TIME:

PAGE:

11-30-23

11:11

5

PR91 - ESG-CV Financial Summary ORANGE COUNTY, FL

| | 2020 | | |
|---------------------------------|----------------------------------|--------------|--------------|
| Subecipient | Activity Type | Committed | Drawn |
| | Total | \$266,328.00 | \$266,327.26 |
| Embrace Families Solutions, Inc | Total Remaining to be Drawn | \$0.00 | \$0.74 |
| | Percentage Remaining to be Drawn | \$0.00 | 0.00% |



DATE: 11-30-23 TIME: 11:11 PAGE: 6

ESG-CV Subrecipients by Activity Category

| Activity Type | Subecipient |
|------------------------|---|
| Street Outreach | S.A.L.T. |
| | Coalition for the Homeless of Central Florida |
| | Harbor House of Central Florida, Inc. |
| Shelter | Homeless Services Network of Central Florida |
| Sheller | Family Promise of Greater Orlando |
| | The Salvation Army |
| | Covenat House FLorida, Inc |
| | Catholic Charities of Central Florida, Inc. |
| Homeless Prevention | Coalition for the Homeless of Central Florida |
| | Embrace Families Solutions, Inc |
| Rapid Re-Housing | Homeless Services Network of Central Florida |
| Data Collection (HMIS) | Homeless Services Network of Central Florida |
| Administration | ORANGE COUNTY |

SAGE – HMIS REPORTING REPOSITORY

HUD ESG-CV CAPER – 13th Quarter Reporting (7/1/2023 to 9/30/2023)



HUD ESG-CV

Report: ESG-CV Period: 7/1/2023 - 9/30/2023 (FY2023 Q12) Your user level here: Data Entry and Account Admin

Report Date Range

7/1/2023 to 9/30/2023

Report first submitted to HUD on

10/30/2023

Reporting Requirements Identified

| Have you executed your ESG-CV Grant Agreement? | Yes |
|--|--|
| Have you made any expenditures? | Yes |
| Identify the expenditures made to date | HMIS, Admin, Emergency Shelter, Street Outreach, Rapid Re-Housing, Homelessness Prevention |

HMIS/VSP Contacts Identified

| Organization | HMIS/VSP ID | VSP? | Contact Name | Contact Email | Contact Phone |
|--|-------------|------|-----------------|---------------------------|-------------------|
| Harbor House of Central Florida, Inc. | DV | Yes | Danielle Miller | dmiller@HarborHouseFL.com | (407)703-2891 |
| Homeless Services Network of Central Florida, Inc. | HSN | No | Agustin Paz | agustin.paz@hsncfl.org | (407)893-0133 611 |

| Project and Bund | le List | | | | | | | | | | | | |
|---------------------------|--|--|---|---------------------|------------|------------|------------|---|------|-----------------------|-----------------|------------------------|-----------------|
| Component Type | Subrecipient | Sub- subrecipint | Project Name | Carried Forward? | Start Date | End Date | HMIS ID | HMIS Full Name | VSP? | Bundle - Quarterly | Bundle Sent? | Bundle - Cumulative | Bundle Sent? |
| Emergency Shelter (CV) | Coalition for the Homeless of Central Florida Inc. | | Center for Women and Families (CWF) | Υ | 4/1/2020 | 9/30/2021 | HSN | Homeless Services Network of Central Florida, Inc. | No | | | HSN-ES- CV-2 | Yes |
| Emergency Shelter (CV) | Coalition for the Homeless of Central Florida Inc. | | Men's Service Center (MSC) | Υ | 4/1/2020 | 9/30/2021 | HSN | Homeless Services Network of Central Florida, Inc. | No | | | HSN-ES- CV-2 | Yes |
| Emergency Shelter (CV) | Coalition for the Homeless of Central Florida Inc. | | Men's Service Center (MSC) | Υ | 10/1/2021 | 12/31/2022 | HSN | Homeless Services Network of Central Florida, Inc. | No | | | HSN-ES- CV-4 | Yes |
| Emergency Shelter (CV) | Coalition for the Homeless of Central Florida Inc. | | Center for Women and Families (CWF) | Y | 10/1/2021 | 12/31/2022 | HSN | Homeless Services Network of Central Florida, Inc. | No | | | HSN-ES- CV-4 | Yes |
| Emergency Shelter (CV) | Covenant House Florida Inc. | | Youth Shelter - Safe-Haven Program | Υ | 4/1/2020 | 9/30/2022 | HSN | Homeless Services Network of Central Florida, Inc. | No | | | HSN-ES- CV-3 | Yes |
| Emergency Shelter (CV) | Family Promise of Greater Orlando Inc. | | Interfaith Hospitality Network (IHN) Shelter Program | Υ | 4/1/2020 | 9/30/2022 | HSN | Homeless Services Network of Central Florida, Inc. | No | | | HSN-ES- CV-3 | Yes |
| Emergency Shelter (CV) | Harbor House of Central Florida Inc. | | DV Emergency Shelter | Υ | 4/1/2020 | 9/30/2021 | DV | Harbor House of Central Florida, Inc. | Yes | | | <u>DV-ES-CV-</u> 1 | Yes |
| Emergency Shelter (CV) | Homeless Services Network of Central Florida, Inc. | Coalition for the Homeless of Central Florida Inc. | Non- Congregate Shelter | Υ | 10/1/2021 | 8/31/2023 | HSN | Homeless Services Network of Central Florida, Inc. | No | HSN-ES- CV-1 | Yes | HSN-ES- CV-5 | Yes |
| Emergency Shelter (CV) | Homeless Services Network of Central Florida, Inc. | Family Promise of Greater Orlando Inc. | Non- Congregate Shelter | Υ | 10/1/2021 | 8/31/2023 | HSN | Homeless Services Network of Central Florida, Inc. | No | HSN-ES- CV-1 | Yes | HSN-ES- CV-5 | Yes |
| Emergency Shelter (CV) | Homeless Services Network of Central Florida, Inc. | SALT Outreach, Inc. | Non- Congregate Shelter | Υ | 10/1/2021 | 8/31/2023 | HSN | Homeless Services Network of Central Florida, Inc. | No | HSN-ES- CV-1 | Yes | HSN-ES- CV-5 | Yes |
| Emergency Shelter (CV) | Homeless Services Network of Central Florida, Inc. | Samaritan Resource Center, Inc. | Non- Congregate Shelter | Υ | 10/1/2021 | 8/31/2023 | HSN | Homeless Services Network of Central Florida, Inc. | No | HSN-ES- CV-1 | Yes | HSN-ES- CV-5 | Yes |
| Emergency Shelter (CV) | Homeless Services Network of Central Florida, Inc. | The Salvation Army of Orlando, Florida | Non- Congregate Shelter | Υ | 10/1/2021 | 8/31/2023 | HSN | Homeless Services Network of Central Florida, Inc. | No | HSN-ES- CV-1 | Yes | HSN-ES- CV-5 | Yes |
| Emergency Shelter (CV) | The Salvation Army of Orlando, Florida | | Women & Children's Lodge | Υ | 4/1/2020 | 9/30/2022 | HSN | Homeless Services Network of Central Florida, Inc. | No | | | HSN-ES- CV-3 | Yes |
| | | | | | | | | | | | | | |

| Component Type | Subrecipient | Sub- subrecipint | Project Name | Carried Forward? | Start Date | End Date | HMIS ID | HMIS Full Name | VSP? | Bundle - Quarterly | Bundle Sent? | Bundle - Cumulative | Bundle Sent? |
|----------------------------|--|---|--|---------------------|------------|------------|------------|---|------|-----------------------|-----------------|------------------------|-----------------|
| Emergency Shelter (CV) | The Salvation Army of Orlando, Florida | | Men's Lodge | Υ | 4/1/2020 | 9/30/2022 | HSN | Homeless Services Network of Central Florida, Inc. | No | | | HSN-ES- CV-3 | Yes |
| Homelessness Prevention | Catholic Charities of Central Florida, Inc. | | Family Stabilization Program (HP) | Y | 4/1/2021 | 2/28/2022 | HSN | Homeless Services Network of Central Florida, Inc. | No | | | HSN-HP-2 | Yes |
| Homelessness Prevention | Coalition for the Homeless of Central Florida Inc. | | Crisis Assistance Program (HP) | Υ | 4/1/2021 | 12/31/2022 | HSN | Homeless Services Network of Central Florida, Inc. | No | | | HSN-HP-3 | Yes |
| Homelessness Prevention | Embrace Families Solutions, Inc. | | Family Homeless Prevention Program | Y | 4/1/2020 | 9/30/2021 | HSN | Homeless Services Network of Central Florida, Inc. | No | | | HSN-HP-1 | Yes |
| PH - Rapid Re- Housing | Homeless Services Network of Central Florida, Inc. | | Rapid Re- housing (Rental Assistance) | Y | 4/1/2020 | 7/31/2023 | HSN | Homeless Services Network of Central Florida, Inc. | No | HSN- RRH-1 | Yes | <u>HSN-RRH-</u> 2 | Yes |
| PH - Rapid Re- Housing | Homeless Services Network of Central Florida, Inc. | Catholic Charities of Central Florida, Inc. | Rapid Re- housing (Supportive Services) | Y | 4/1/2020 | 7/31/2023 | HSN | Homeless Services Network of Central Florida, Inc. | No | HSN- RRH-1 | Yes | <u>HSN-RRH-</u> 2 | Yes |
| PH - Rapid Re- Housing | Homeless Services Network of Central Florida, Inc. | Christian Service Center for Central Florida, Inc. | Rapid Re- housing (Supportive Services) | Y | 10/1/2021 | 7/31/2023 | HSN | Homeless Services Network of Central Florida, Inc. | No | HSN- RRH-1 | Yes | HSN-RRH- 3 | Yes |
| PH - Rapid Re- Housing | Homeless Services Network of Central Florida, Inc. | Coalition for the Homeless of Central Florida, Inc. | Rapid Re- housing (Supportive Services) | Y | 4/1/2020 | 7/31/2023 | HSN | Homeless Services Network of Central Florida, Inc. | No | HSN- RRH-1 | Yes | HSN-RRH- 2 | Yes |
| PH - Rapid Re- Housing | Homeless Services Network of Central Florida, Inc. | Community Hope Center of Osceola County, Inc. | Rapid Re- housing (Supportive Services) | Υ | 4/1/2020 | 7/31/2023 | HSN | Homeless Services Network of Central Florida, Inc. | No | HSN- RRH-1 | Yes | HSN-RRH- 2 | Yes |
| PH - Rapid Re- Housing | Homeless Services Network of Central Florida, Inc. | Miracle of Love, Inc. | Rapid Re- housing (Supportive Services) | Υ | 4/1/2020 | 7/31/2023 | HSN | Homeless Services Network of Central Florida, Inc. | No | HSN- RRH-1 | Yes | HSN-RRH- 2 | Yes |
| PH - Rapid Re- Housing | Homeless Services Network of Central Florida, Inc. | Samaritan Resource Center, Inc. | Rapid Re- housing (Supportive Services) | Y | 10/1/2021 | 7/31/2023 | HSN | Homeless Services Network of Central Florida, Inc. | No | HSN- RRH-1 | Yes | HSN-RRH- 3 | Yes |
| Street Outreach | SALT Outreach, Inc. | | Street Outreach | Υ | 10/1/2021 | 6/30/2023 | HSN | Homeless Services Network of Central Florida, Inc. | No | | | HSN-SO-1 | Yes |

CUMULATIVE Projects carried out during the program year (according to files that have been uploaded)

| Components | Projects | Total Persons Reported | Total Households Reported |
|--------------------------------|----------|------------------------|---------------------------|
| Emergency Shelter - Entry Exit | 5 | 26 | 21 |

| Components | Projects | Total Persons Reported | Total Households Reported |
|--|----------|------------------------|---------------------------|
| Emergency Shelter - Night-by-Night/Temporary Emergency Shelter | 9 | 7304 | 6211 |
| Day Shelter | 0 | 0 | 0 |
| Transitional Housing | 0 | 0 | 0 |
| Total Emergency Shelter Component | 9 | 7304 | 6211 |
| Total Street Outreach | 1 | 1076 | 1062 |
| Total PH - Rapid Re-Housing | 7 | 413 | 165 |
| Total Homelessness Prevention | 3 | 329 | 109 |

QUARTERLY Projects carried out during the program year (according to files that have been uploaded)

| Components | Projects | Total Persons Reported | Total Households Reported |
|-----------------------------------|----------|------------------------|---------------------------|
| Emergency Shelter - Entry Exit | 5 | 0 | 0 |
| Day Shelter | 0 | 0 | 0 |
| Transitional Housing | 0 | 0 | 0 |
| Total Emergency Shelter Component | 0 | 0 | 0 |
| Total PH - Rapid Re-Housing | 7 | 45 | 14 |

Narrative for Projects Missing on Previous Submission

- no data -

Information on Allowable Activities

| Temporary Emergency Shelters – essential services | No |
|---|-----|
| Temporary Emergency Shelters – operating costs | No |
| Temporary Emergency Shelters – leasing existing real property or temporary structures | No |
| Temporary Emergency Shelters – acquisition of real property | No |
| Temporary Emergency Shelters – renovation of real property | No |
| Training | No |
| Hazard Pay | No |
| Handwashing Stations, Portable Bathrooms, Laundry Service | No |
| Landlord Incentives | No |
| Volunteer Incentives | No |
| Transportation (community-wide transport for testing or vaccination) | No |
| Vaccine Incentives | No |
| Coordinated Entry COVID Enhancements | No |
| I have completed all the fields on this form relevant to this submission | Yes |
| | |

Financial Information

| Category | This Quarter | Total Previous Submissions | Total Current + Previous |
|---|--------------|-------------------------------|-----------------------------|
| | | | |
| Expenditures for Homelessness Prevention | | | |
| Rental Housing | 0.00 | 173,491.57 | 173,491.57 |
| Relocation and Stabilization Services - Financial Assistance | 0.00 | 153,798.07 | 153,798.07 |
| Relocation and Stabilization Services - Services | 0.00 | 130,288.01 | 130,288.01 |
| Hazard Pay (unique activity) | | 0.00 | 0.00 |
| Landlord Incentives (unique activity) | | 0.00 | 0.00 |
| Volunteer Incentives (unique activity) | | 0.00 | 0.00 |
| Training (unique activity) | | 0.00 | 0.00 |
| Subtotal Homelessness Prevention | 0.00 | 457,577.65 | 457,577.65 |
| Expenditures for Rapid Rehousing | | | |
| Rental Housing | 43,576.71 | 835,280.88 | 878,857.59 |
| Relocation and Stabilization Services - Financial Assistance | 22,351.14 | 102,929.98 | 125,281.12 |
| Relocation and Stabilization Services - Services | 69,001.87 | 207,348.24 | 276,350.11 |
| Hazard Pay (unique activity) | | 0.00 | 0.00 |
| Landlord Incentives (unique activity) | | 0.00 | 0.00 |
| Volunteer Incentives (unique activity) | | 0.00 | 0.00 |
| Training (unique activity) | | 0.00 | 0.00 |
| Subtotal Rapid Rehousing | 134,929.72 | 1,145,559.10 | 1,280,488.82 |
| Expenditures for Emergency Shelter (Normal) | | | |
| Essential Services | 0.00 | 654,506.56 | 654,506.56 |
| Operations | 7,104.63 | 1,895,262.93 | 1,902,367.56 |
| Renovation | 204,364.91 | 502,885.09 | 707,250.00 |
| Major Rehab | | 0.00 | 0.00 |
| Conversion | | 0.00 | 0.00 |
| Hazard Pay (unique activity) | | 0.00 | 0.00 |
| Volunteer Incentives (unique activity) | | 0.00 | 0.00 |
| Training (unique activity) | | 0.00 | 0.00 |
| Subtotal Emergency Shelter | 211,469.54 | 3,052,654.58 | 3,264,124.12 |
| Expenditures for Temporary Emergency Shelter | | | |
| Essential Services | | 0.00 | 0.00 |
| Operations | | 0.00 | 0.00 |
| Leasing existing real property or temporary structures | | 0.00 | 0.00 |
| Acquisition | | 0.00 | 0.00 |
| Renovation | | 0.00 | 0.00 |
| Hazard Pay (unique activity) | | 0.00 | 0.00 |
| Volunteer Incentives (unique activity) | | 0.00 | 0.00 |
| Training (unique activity) | | 0.00 | 0.00 |
| Other Shelter Costs | | 0.00 | 0.00 |
| Subtotal Temporary Emergency Shelter | 0.00 | 0.00 | 0.00 |
| Expenditures for Street Outreach | | | |
| Essential Services | 4,833.43 | 699,933.57 | 704,767.00 |
| Hazard Pay (unique activity) | | 0.00 | 0.00 |
| |) | 0.00 | 0.00 |
| Handwashing Stations, Portable Bathrooms, Laundry Services (unique activity) | | | |
| Handwashing Stations, Portable Bathrooms, Laundry Services (unique activity) Volunteer Incentives (unique activity) | | 0.00 | 0.00 |
| | | 0.00 0.00 | 0.00 0.00 |

| Cell Phones - for persons in Coc/YHDP funded projects (unique activity) | | 0.00 | 0.00 |
|---|-----------|------------|------------|
| Coordinated Entry COVID Enhancements (unique activity) | | 0.00 | 0.00 |
| Training (unique activity) | | 0.00 | 0.00 |
| Vaccine Incentives (unique activity) | | 0.00 | 0.00 |
| HMIS | 0.00 | 40,000.00 | 40,000.00 |
| Administration | 32,805.08 | 345,515.66 | 378,320.74 |
| Subtotal Other Expenditures | 32,805.08 | 385,515.66 | 418,320.74 |

Total ESG-CV Expenditures

384,037.77 5,741,240

5,741,240.56 6,125,278.33

CLOSE OUT

IS THIS THE FINAL REPORT? No

Contact Information

Prefix

First Name Janna
Middle Name O.
Last Name Souvorova

Suffix

Organization Orange County Government

Department PEDS/Housing and Community Development

Title Chief Planner
Street Address 1 525 E. South St.

Street Address 2

 City
 Orlando

 State / Territory
 Florida

 ZIP Code
 32801

E-mail Address janna.souvorova@ocfl.net
Confirm E-mail Address janna.souvorova@ocfl.net

Phone Number

(407)836-0963

Extension Fax Number

Additional Comments

The amount of ESG-CV funds allocated to Orange County, FL was reduced in Summer of 2022 as a result of not meeting the June 2022 expenditure requirement of 50% for the overall ESG-CV award. The County recently processed an amendment to its FY 2019-2022 Action Plan to reflect the reduced amount. The amendment and associated documents (public participation narrative and SF-424 forms) were submitted in IDIS.

This optional form is provided for recipients to provide any explanations or other information they believe would be helpful to HUD as they review this submission.

Please note that an agreement with Homeless Services Network of Central Florida, Inc. (non-congregate shelter) was extended to August 31, 2023.

The following projects ended and were closed in SAGE: 1) SALT Outreach, Inc. (street outreach) - ended 6/30/2023; 2) Homeless Services Network of Central Florida, Inc. (rapid re-housing) - ended 7/31/2023; and 3) Homeless Services Network of Central Florida, Inc. (non-congregate shelter) - ended 8/31/2023.

Finally, the County is still making payments on some of the agreements, for which service provision ended, as well as incurring admin expenses.



